## 5,750,000 Shares of Common Stock

## Warrants to Purchase 2,875,000 Shares of Common Stock



We are offering 5,750,000 shares of our common stock and warrants to purchase up to an aggregate of 2,875,000 shares of our common stock. The warrants will have a per share exercise price of \$5.00 per share, 125% of public offering price of the common stock. The warrants are exercisable immediately and will expire five years from the date of issuance. On July 12, 2013, we effected a 1-for-125 reverse stock split of our issued and outstanding common stock.

Our common stock is traded on the OTCQB Marketplace, operated by the OTC Markets Group, under the symbol ADXS. We have received approval to list our common stock and warrants on The NASDAQ Capital Market under the symbols "ADXS" and "ADXSW," respectively. We expect the common stock and warrants will begin trading on The NASDAQ Capital Market on October 17, 2013. On October 16, 2013, the last reported sale price for our common stock on the OTCQB Marketplace was \$4.99 per share.

Our business and an investment in our securities involves a high degree of risk. See "Risk Factors" beginning on page 19 of this prospectus for a discussion of information that you should consider before investing in our securities.

Neither the Securities and Exchange Commission nor any state securities commission has approved or disapproved of these securities or determined if this prospectus is truthful or complete. Any representation to the contrary is a criminal offense.

	Pe	r Share	Pe	er Warrant	Total
Public offering price	\$	4.00	\$	.001	\$23,002,875
Underwriting discounts and commissions <sup>(1)</sup>	\$	.28	\$	.00007	\$ 1,610,201
Proceeds, before expenses, to us	\$	3.72	\$	.00093	\$21,392,674

(1) There will be additional items of value paid in connection with this offering that are viewed by the Financial Regulatory Authority, Inc. as underwriting compensation. Payment of this additional underwriting compensation will reduce the proceeds to us, before expenses. See "Underwriting" beginning on page 110 of this prospectus for a description of compensation payable to the underwriters.

The underwriters may also purchase up to an additional 862,500 shares of common stock and 431,250 warrants from us at the public offering price, less the underwriting discount, within 45 days from the date of this prospectus to cover over-allotments, if any.

The underwriters expect to deliver the shares and warrants against payment therefor on or about October 22, 2013.

## **Aegis Capital Corp**

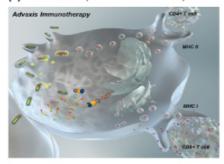
October 16, 2013

Product Candidate	Pre	Phase 1	Phase 2	Phase 3	
ADXS-HPV1	Cervical Cancer, Inc	Cervical Cancer, India			
ADXS-HPV <sup>2</sup>	Head & Neck Cance	er			
ADXS-HPV <sup>3</sup>	Anal Cancer				
ADXS-PSA	Prostate Cancer	l			
ADXS-cHER2	Breast Cancer				
Veterinary Program					
ADXS-cHER2	Canine Osteosarco	ma			

3. This study is being sponsored and conducted by Brown University Oncology Group

# Advaxis Cancer Immunotherapy Approach: 4 Elements In 1

## (1) Access APC, Secrete LLO-TAA, MHC1



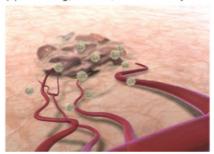
## (3) Chemokines, Tumor Infiltration



## (2) CD8 T cell Expansion, Pass Checkpoints



(4) Dec. Treg, MDSCs, Tumor Cell Lysis





## TABLE OF CONTENTS

Prospectus Summary	<u>1</u>
Risk Factors	<u>1</u> 19
Cautionary Note Regarding Forward-Looking Statements and Industry Data	<u>35</u>
<u>Use of Proceeds</u>	<u>36</u>
Price Range of Common Stock	<u>37</u>
<u>Dividend Policy</u>	<u>38</u>
<u>Dilution</u>	<u>39</u>
<u>Capitalization</u>	<u>40</u>
Management's Discussion and Analysis of Financial Condition and Results of Operations	<u>41</u>
<u>Business</u>	4 <u>1</u> 56
<u>Management</u>	<u>82</u>
Security Ownership of Certain Beneficial Owners and Management	<u>100</u>
Certain Relationships and Related Transactions	<u>102</u>
<u>Description of Securities</u>	<u>105</u>
<u>Underwriting</u>	<u>110</u>
<u>Legal Matters</u>	<u>118</u>
<u>Experts</u>	<u>118</u>
Where You Can Find Additional Information	<u>118</u>
<u>Financial Statements Index</u>	<u>F-1</u>

You should rely only on the information contained in this prospectus or in any free writing prospectus that we may specifically authorize to be delivered or made available to you. We have not, and the underwriters have not, authorized anyone to provide you with any information other than that contained in this prospectus or in any free writing prospectus we may authorize to be delivered or made available to you. We take no responsibility for, and can provide no assurance as to the reliability of, any other information that others may give you. This prospectus may only be used where it is legal to offer and sell our securities. The information in this prospectus is accurate only as of the date of this prospectus, regardless of the time of delivery of this prospectus or any sale of our securities. Our business, financial condition, results of operations and prospects may have changed since that date. We are not, and the underwriters are not, making an offer of these securities in any jurisdiction where the offer is not permitted.

For investors outside the United States: We have not and the underwriters have not done anything that would permit this offering or possession or distribution of this prospectus in any jurisdiction where action for that purpose is required, other than in the United States. Persons outside the United States who come into possession of this prospectus must inform themselves about, and observe any restrictions relating to, the offering of the securities and the distribution of this prospectus outside the United States.

## PROSPECTUS SUMMARY

This summary highlights information contained elsewhere in this prospectus and does not contain all of the information that you should consider in making your investment decision. Before investing in our securities, you should carefully read this entire prospectus, including our financial statements and the related notes and the information set forth under the headings "Risk Factors" and "Management's Discussion and Analysis of Financial Condition and Results of Operations" in each case included elsewhere in this prospectus. Unless otherwise stated or the context requires otherwise, references in this prospectus to "Advaxis," "we," "us," or "our" refer to Advaxis, Inc.

## Advaxis, Inc.

## **Business Overview**

We are a clinical development stage biotechnology company focused on the discovery, development and commercialization of our proprietary Lm-LLO immunotherapy product candidates to treat cancers and infectious diseases. These immunotherapies are based on a platform technology that utilizes live attenuated Listeria monocytogenes, which we refer to as Listeria or Lm, that have been bioengineered to secrete antigen/adjuvant fusion proteins. We believe that these Lm-LLO strains are a significant advancement in immunotherapy as they integrate multiple functions into a single immunotherapy because they access and direct antigen presenting cells, or APC, to stimulate anti-tumor T-cell immunity, stimulate and activate the immune system with the equivalent of multiple adjuvants, and simultaneously reduce tumor protection in the tumor microenvironment to enable the T-cells to eliminate tumors. Other immunotherapies may employ individual elements of our comprehensive approach, but, to our knowledge, none combine all of these elements together in a single, easily administered, well-tolerated yet comprehensive immunotherapy.

The effectiveness of our approach has been validated by numerous publications in multiple models of human disease. In the clinic, ADXS-HPV, our lead Lm-LLO immunotherapy product candidate for the treatment of Human Papilloma Virus-, or HPV-, associated diseases, is well-tolerated and has been administered to both young patients with pre-malignant dysplasia, as well as patients with advanced disease. Clinical efficacy has been demonstrated by apparent prolonged survival, complete and partial tumor responses, and the prolonged stabilization of advanced cancer. The preliminary data from our ongoing Phase 2 clinical trial of ADXS-HPV in patients with recurrent cervical cancer demonstrate that ADXS-HPV is an active agent in this disease setting with a manageable safety profile. We achieved proof of concept with this Phase 2 study, and over the next two to five years, we plan to advance ADXS-HPV through registrational Phase 3 trials and regulatory approval(s) in the United States and relevant markets for the treatment of women with cervical cancer. We are currently evaluating this same Lm-LLO immunotherapy in Phase 1 and Phase 1/2 clinical trials for two other HPV-associated cancers: head and neck cancer and anal cancer, respectively. In June 2013, we submitted three requests for orphan drug designation to the U.S. Food and Drug Administration, or FDA, Office of Orphan Products Development, or OOPD, for ADXS-HPV in the treatment of anal cancer (granted August 2013), invasive cervical cancer (denied in October 2013 as the target population estimate exceeded the statutory maximum allowed; we appealed the denial of our request in October 2013 and a response from OOPD is pending), and head and neck cancer (our request to OOPD is pending). In October 2013, we submitted a request for breakthrough therapy designation to the investigational new drug, or IND, application submitted to the FDA for ADXS-HPV in the treatment of invasive cervical cancer. In addition, we plan to advance ADXS-PSA, which is an Lm-LLO immunotherapy directed against prostate-specific antigen, or PSA, our second Lm-LLO immunotherapy, into a Phase 1 trial to determine the maximum tolerated dose for the treatment of prostate cancer in the first half of 2014. We plan for this to be a dose escalation trial to evaluate safety and determine the maximum tolerated dose for the treatment of prostate cancer. A third Lm-LLO immunotherapy, ADXS-cHER2, is being evaluated for safety and efficacy in the treatment of companion dogs with human epidermal growth factor receptor-2, or HER2, over-expressing osteosarcoma.

We have a robust and extensive patent portfolio that protects our core Lm-LLO immunotherapy technology. Our current patent portfolio includes 42 issued patents and 38 pending patent applications. To develop our technology, we may enter into commercial partnerships, joint ventures, or other arrangements with competitive or complementary companies, including pharmaceutical or biotechnology companies or universities during the preclinical or clinical stages. Our current collaborations include the preclinical development of Lm-LLO

immunotherapies for a number of indications. We currently have over 15 distinct immunotherapies in various stages of development, developed directly by us and through strategic collaborations with recognized centers of excellence. These include but are not limited to the following Advaxis immunotherapy and corresponding tumor antigen: ADXS11-001/HPV16-E7, ADXS31-142/Prostate Specific Antigen, ADXS31-164/HER2/neu Chimera, Lm-LLO-HMW-MAA/HMW-MAA, C-terminus fragment, Lm-LLO-ISG15/ISG15, Lm-LLO CD105/Endoglin, Lm-LLO-flk/VEGF and Bivalent Therapy, HER-2-Chimera/HMW-MAA-C. We will continue to conduct preclinical research to develop additional *Lm*-LLO constructs to expand our platform technology and may develop additional distinct immunotherapies in the future. We are exploring potential development and commercialization collaborations for certain product candidates in our development pipeline.

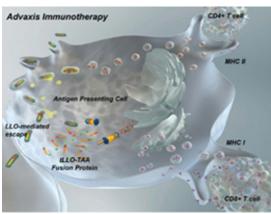
We have sustained losses from operations in each fiscal year since our inception, and we expect these losses to continue for the indefinite future, due to the substantial investment in research and development. As of July 31, 2013 and October 31, 2012, we had an accumulated deficit of \$60,181,464 and \$47,601,427, respectively, and stockholders' deficiency of \$6,726,819 and \$5,962,724, respectively.

## Our Lm-LLO Immunotherapy Platform Technology

Our Lm-LLO immunotherapies are based on a platform technology under exclusive license from the Trustees of the University of Pennsylvania, or Penn, that utilizes live attenuated Lm bioengineered to secrete antigen/adjuvant fusion proteins within APC, to generate a strong T-cell immunity. These Lm strains use a fragment of the protein listeriolysin, or LLO, fused to a tumor associated antigen, or TAA, or other antigen of interest. We refer to these as Lm-LLO immunotherapies. We believe these Lm-LLO immunotherapies redirect the potent immune response to Lm that is inherent in humans to the TAA or antigen of interest. In addition, our technology facilitates the immune response by altering the tumor microenvironment to reduce immunologic tolerance in the tumors but leave normal tissues unchanged. This makes the tumor more susceptible to immune attack.

The field of immunotherapy is a relatively new area of cancer treatment development that holds tremendous promise to generate more effective and better tolerated treatments for cancer than the more traditional, high dose chemotherapy and radiation therapies that have been the mainstay of cancer treatment thus far. There are many approaches toward immunotherapy that have been recently approved or are in development. We believe *Lm*-LLO immunotherapies will offer a more comprehensive immunotherapy in a single, well-tolerated, easy to administer treatment than other alternative immunotherapy treatments.

The following diagram illustrates how the live attenuated Lm in our immunotherapies are phagocytosed and processed by an APC leading to the stimulation of CD4+ T cell, or helper T cells, and CD8+ T cells, or killer T cells.



Live attenuated *Lm* bioengineered to secrete an antigen-adjuvant fusion protein (antigen + tLLO) stimulate a profound innate immune response and are phagocytized by APC. Fragments from Lm are processed via the major histocompatibility complex, or MHC, class II generating antigen specific CD4 + T cells. Some *Lm* escapes into the cytosol and secretes antigen-LLO fusion proteins. Fusion protein antigens are presented via MHC class I pathway to generate activated CD8+ T cells. The activated T cells will then find and infiltrate tumors and destroy the tumor cells. Immunologic tolerance in the tumor microenvironment mediated by regulatory T cells, or Tregs, and myeloidderived suppressor cells, or MDSC, is reduced. Thus we believe *Lm*-LLO immunotherapies may stimulate innate and adaptive tumor-specific immunity while simultaneously reducing immune tolerance to tumors.

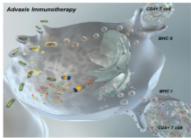
We believe our *Lm*-LLO immunotherapies integrate all four of what we consider to be the essential elements of a cancer immunotherapy into a comprehensive, single, well-tolerated, easy to manufacture and administer immunotherapy.

## 4 Essentials Of Cancer Immunotherapy

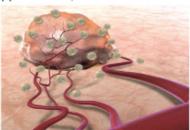
- Access to Antigen Presenting Cells (APC's) to direct and target the immune response
   —Advaxis immunotherapies preferentially infect the APCs and escape into the cytoplasm to secrete antigens for the targeted tumor (Dendreon)
- Generate STRONG cytotoxic T-cell response against tumor antigens
   —Advaxis immunotherapies generate a strong T-cell response to clear Listeria that is redirected to the tumor via the secreted antigens (Multiple Vaccines, TIL Therapy)
- Get past check-point inhibitors and negative regulators of cellular immunity
   —Acute "perceived" listeriosis stimulates a maximum immune response that over-rides the checkpoint inhibitors (Yervoy, PD1-PD1L)
- Over-ride Treg and MDSCs within tumor microenvironment, enabling CTL's to kill tumor cells
  - -Advaxis immunotherapies generate TAA specific T-cells that access protected tumor microenvironment and suppress immune protective cells within the tumor
- Other immunotherapies are trying to accomplish these elements through various combinations
- Advaxis platform technology integrates all of these elements into a comprehensive, single, well-tolerated, easy to manufacture and administer immunotherapy

## Advaxis Cancer Immunotherapy Approach: 4 Elements In 1

(1) Access APC, Secrete LLO-TAA, MHC1



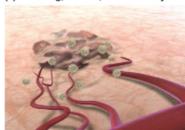
(3) Chemokines, Tumor Infiltration



(2) CD8 T cell Expansion, Pass Checkpoints



(4) Dec. Treg, MDSCs, Tumor Cell Lysis



## **Our Preclinical and Clinical Development Pipeline**

Our most advanced product candidates in clinical development are ADXS-HPV, ADXS-PSA and ADXS-cHER2:

- ADXS-HPV. ADXS-HPV is an *Lm*-LLO immunotherapy directed against HPV-associated cancers. ADXS-HPV directs the patient's own APC to generate a comprehensive immune response focused around creating cytotoxic T-cells that we believe may be capable of infiltrating the tumors and directly killing HPV-transformed cancer cells. At the same time, ADXS-HPV also causes a reduction in the number and function of immunosuppressive regulatory Tregs and myeloid-derived suppressor cells, or MDSC, that protect tumors by deactivating T-cells, thereby potentially enabling the cytotoxic T-cells to be effective at killing tumor cells within the tumor microenvironment. We plan to advance ADXS-HPV through registrational Phase 3 trials and regulatory approval(s) in the United States and relevant markets for the treatment of women with cervical cancer. We are also in early stage clinical trials for head and neck cancer and for anal cancer. Future plans for the ADXS-HPV franchise are contingent upon a number of variables including available resources, types and number of studies, study initiation, patient enrollment, clinical and safety data generated, regulatory interactions and changing competitive landscape.
- ADXS-PSA. ADXS-PSA is an *Lm*-LLO immunotherapy directed against PSA. ADXS-PSA is designed to target cells expressing PSA. ADXS-PSA secretes the PSA antigen, fused to LLO, directly inside the APC, that are cable of driving a cellular immune response to PSA expressing cells. In preclinical analysis, the localized effect is the inhibition of the Treg and MDSC cells that we believe may promote immunologic tolerance of the PSA cancer cells of the tumor. We have conducted a pre-Investigational New Drug application, or IND, meeting with the FDA to discuss the chemistry, manufacturing and controls, pharmacology, toxicity and clinical plans for ADXS-PSA. We will finalize the toxicology and good manufacturing practice, or GMP, documentation required for the IND we plan to submit to the FDA and advance ADXS-PSA into a Phase 1 dose escalation trial to determine the maximum tolerated dose for the treatment of prostate cancer. Future plans for the ADXS-PSA clinical program are contingent upon a number of variables including available resources, types and number of studies, study initiation, patient enrollment, clinical and safety data generated, regulatory interactions and changing competitive landscape.
- ADXS-cHER2. ADXS-cHER2 is an *Lm*-LLO immunotherapy for HER2 overexpressing cancers (such as breast, gastric and other cancers in humans and for osteosarcoma in canines). ADXS-cHER2 secretes the cHER2 antigen, fused to LLO, directly inside APC that are capable of driving a cellular immune response to cHER2 overexpressing cells. In preclinical analysis, localized effect is the inhibition of the Treg and MDSC cells that we believe may promote immunologic tolerance of the HER2 overexpressing cancer cells of the tumor. We currently are conducting a Phase 1 study in companion dogs evaluating the safety and efficacy of ADXS-cHER2 in the treatment of canine osteosarcoma. Preliminary data has shown encouraging survival in 9 dogs treated with ADXS-cHER2, as compared to 11 untreated dogs, appearing to validate the activity of the platform and providing the rationale to advance into human clinical trials. We plan to meet with the U.S. Department of Agriculture, or USDA, to discuss the requirements to proceed forward with our first immunotherapy in the veterinary market. Future plans for the ADXS-cHER2 program are contingent upon a number of variables including available resources, types and number of studies, study initiation, patient enrollment, clinical and safety data generated, regulatory interactions and changing competitive landscape.

The following table summarizes the stage of development of ADXS-HPV, ADXS-PSA and ADXS-cHER2:

Product Candidate	Pre	Phase 1	Phase 2	Phase 3
ADXS-HPV1	Cervical Cancer, In	ndia		
ADXS-HPV <sup>2</sup>	Head & Neck Cand	cer		
ADXS-HPV <sup>3</sup>	Anal Cancer			
ADXS-PSA	Prostate Cancer			
ADXS-cHER2	Breast Cancer			
Veterinary Program				
ADXS-cHER2	Canine Osteosarc	oma		
Gynecologic Oncology Group is conducting     This study is being sponsored by the Unive     This study is being sponsored and conducting	ersity of Liverpool and Aintree U	niversity Hospitals NHS Fou	ndation Trust and funded by	Cancer Research UK

## ADXS-HPV Phase 2 Data

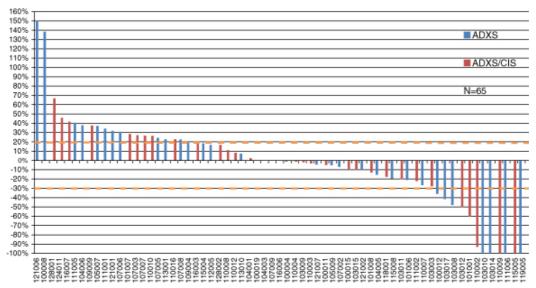
We have completed dosing in *Lm*-LLO-E7-15, a Phase 2 randomized trial designed to assess the safety and efficacy of ADXS-HPV (1x10<sup>9</sup> cfu) with and without cisplatin (40 mg/m2, weekly x5). 110 patients were randomized to one of two treatment arms with 55 patients per treatment. The primary endpoint of the study is overall survival. As reported at the American Society of Clinical Oncology, or ASCO, annual meeting in June 2013, the trial completed enrollment and 110 patients received 264 doses of ADXS11-001. As of June 2013, the percentage of patients at 12 months was 36% (39/110) and at 18 months was 22% (16/73), which compares favorably with published reports cited by the National Comprehensive Cancer Network Guidelines and/or the Gynecological Oncology Group, or GOG, of historical 12 month survival of 0-22% with single agent therapies considered "active" in recurrent cervical cancer and suggests that ADXS-HPV is an active treatment in this disease. The study is expected to be completed in August 2013.

Survival results were not significantly different between treatment groups. Survival outcomes and tumor responses were not affected by Eastern Cooperative Oncology Group (or ECOG) performance status (0 - 2); type of prior therapy (radiation alone, chemotherapy alone, or a combination of both); or aggressiveness of disease (defined as recurrence  $\leq 2$  years from initial diagnosis) versus non-aggressive disease (defined as recurrence  $\geq 2$  years from initial diagnosis).

Tumor responses have been observed in both treatment arms with six complete responses and six partial responses. 41% (45/110) of patients (33/65) had durable stable disease for at least 3 months as indicated by the orange dashed lines in the following waterfall plot. Tumor reductions have been observed against all high-risk HPV strains detected, including HPV 16, 18, 31, 33 and 45. Average duration of response after 12 month minimum follow-up was 10.5 months for both treatment groups. In those patients treated with ADXS-HPV alone who had stable disease, the average duration of response was 6 months compared to 4.1 months in patients treated with ADXS-HPV plus cisplatin.

## Lm-LLO-E7-15 Best Response Data

(as of May 17, 2013)



ADXS-HPV continues to demonstrate a well-tolerated and manageable safety profile with 41% (45/110) of patients reporting predominately cytokine-release syndrome Grade 1 or 2 transient, non-cumulative side effects related/possibly related to ADXS-HPV. Side effects either responded to symptomatic treatment or self-resolved. Less than 2% of patients reported serious adverse events associated with ADXS-HPV. Serious adverse events are defined as resulting in death, are life-threatening, cause significant disability or require impatient hospitalization.

## **Business Strategy**

Our strategy is to maintain and fortify a leadership position in the discovery, acquisition and development of *Lm*-LLO immunotherapies that target for cancer and infectious disease. The fundamental goals of our business strategy include the following:

- **Be the first immunotherapy company to commercialize a therapeutic HPV-associated oncology drug.** Because we believe ADXS-HPV is the most clinically advanced cervical cancer immunotherapy, we aim to fortify our leadership position and be the first to commercialize our *Lm*-LLO immunotherapy for this unmet medical need.
- **Develop and commercialize ADXS-HPV in multiple HPV-associated cancers.** We plan to advance ADXS-HPV through registrational Phase 3 trials and regulatory approval in the United States and relevant markets for the treatment of cervical cancer. If successful, we plan to submit a Biologics License Application, or BLA, to the FDA as the basis for marketing approval in the United States of ADXS-HPV for the treatment of cervical cancer. HPV, the target for ADXS-HPV, is expressed on a wide variety of cancers including cervical, head and neck, anal, vulva, vaginal, and penile. Accordingly, we believe that ADXS-HPV should be active in these HPV-associated cancers and these indications could represent significant market opportunities for ADXS-HPV.
- Obtain Orphan Drug Designation with the FDA and the European Medicines Agency, or EMEA, for ADXS-HPV for use in the treatment of invasive cervical cancer, head and neck cancer and anal cancer. In June 2013, we filed three applications for Orphan Drug Designation with the FDA for ADXS-HPV for the treatment of anal cancer (granted August 2013), invasive cervical cancer (denied in October 2013 as the target population estimate exceeded the statutory maximum allowed; appealed October 2013), and head and neck cancer (pending). Orphan status is granted by the FDA

to promote the development of products that demonstrate promise for the treatment of rare diseases affecting fewer than 200,000 individuals in the United States annually, or more than 200,000 individuals in the United States and for which there is no reasonable expectation that the cost of developing and making a drug or biological product available in the United States for this type of disease or condition will be recovered from sales of the product. Orphan drug designation would entitle our company to a seven-year period of marketing exclusivity in the United States if our request is approved by the FDA, and would enable us to apply for research funding, tax credits for certain research expenses, and a waiver from the FDA's application user fee. Orphan drug status in the European Union has similar but not identical benefits in that jurisdiction.

- Obtain Breakthrough Therapy Designation for ADXS-HPV for the treatment of invasive cervical cancer. On October 7, 2013, we submitted a request for breakthrough therapy designation to the IND for ADXS-HPV in the treatment of invasive cervical cancer. The FDA is required to respond with a designation letter or a nondesignation letter within 60 calendar days of receipt of the request. On July 9, 2012 the Food and Drug Administration Safety and Innovation Act (FDASIA) was signed. FDASIA Section 902 provides for a new designation Breakthrough Therapy Designation. A breakthrough therapy is a drug: intended alone or in combination with one or more other drugs to treat a serious or life threatening disease or condition; and preliminary clinical evidence indicates that the drug may demonstrate substantial improvement over existing therapies on one or more clinically significant endpoints, such as substantial treatment effects observed early in clinical development. If our drug is designated as breakthrough therapy, it will receive all the benefits of fast track designation (opportunities for frequent interactions with the FDA review team, opportunity for a 6-month priority review if supported by clinical data at the time of the BLA submission), potential for a review of portions of the marketing application prior to submitting a complete BLA), intensive guidance on an efficient drug development program, organizational commitment involving senior managers at the FDA in a proactive, collaborative, cross-disciplinary review, will expedite the development and review of such drug.
- **Develop ADXS-PSA in prostate cancer.** We plan to advance ADXS-PSA into a Phase 1 dose escalation trial to determine the maximum tolerated dose for the treatment of patients with prostate cancer.
- **Develop scale-up and commercial manufacturing processes.** We plan to develop scale-up and commercial manufacturing processes, including the development of a lyophilized dosage form.
- Leverage our proprietary discovery platform to identify new therapeutic immunotherapies. We intend to conduct research relating to the development of the next generations of our Lm-LLO immunotherapies using new antigens of interest; improving the *Lm*-LLO based platform technology by developing new strains of *Listeria* that may be more suitable as live vaccine vectors; developing bivalent Lm-LLO immunotherapies; further evaluating synergy of Lm-LLO immunotherapies with cytotoxic therapies and continuing to develop the use of LLO as a component of a fusion protein based immunotherapy. We currently have over 15 distinct immunotherapies in various stages of development, developed directly by us and through strategic collaborations with recognized centers of excellence. These include but are not limited to the following Advaxis immunotherapy and corresponding tumor antigen: ADXS11-001/HPV16-E7, ADXS31-142/Prostate Specific Antigen, ADXS31-164/HER2/neu Chimera, Lm-LLO-HMW-MAA/HMW-MAA, C-terminus fragment, Lm-LLO-HMW-MAA/HMW-MAA, C-terminus fragment, Lm-LLO-HMW-MAA/HMW-MA ISG15/ISG15, Lm-LLO CD105/Endoglin, Lm-LLO-flk/VEGF and Bivalent Therapy, HER-2-Chimera/HMW-MAA-C. We will continue to conduct preclinical research to develop additional Lm-LLO constructs to expand our platform technology and may develop additional distinct immunotherapies in the future. Our growth strategy is to expand from the ADXS-HPV franchise into larger cancer indications such as prostate and breast cancer to further validate the robustness and versatility of the platform technology and to develop immunotherapies that we believe to be of interest to big pharmaceutical partners. We also intend to further expand the research and development programs to provide multiple biomarker-specific products with applications across multiple tumor types that express those biomarkers. Additionally, we plan to partner with or acquire a target discovery company, develop multiple constructs targeting numerous

biomarker targets to deliver the promise of biomarker driven multi-targeted immunotherapies. The overall goal with each patient is to: biopsy the patient's tumor; identify which biomarkers are expressed; treat the patient with our immunotherapies that hit multiple targets simultaneously, adding in the ability to adjust an individual's immunotherapy over time based on changes in the tumor. We believe that if successful, this has the potential to revolutionize the treatment of cancer.

- Enter into commercialization collaborations for ADXS-HPV. If ADXS-HPV is approved by the FDA and other regulatory
  authorities for first use, we plan to either enter into commercial partnerships, joint ventures, or other arrangements with
  competitive or complementary companies, including pharmaceutical companies or commercialize these products ourselves
  in North America and Europe through direct sales and distribution.
- Develop commercialization capabilities in India, China, South America, North America and Europe. We believe that the infrastructure required to commercialize our oncology products is relatively limited, which may make it cost-effective for us to internally develop a marketing effort and sales force. If ADXS-HPV is approved by the FDA and other regulatory authorities for first use and we do not enter into commercial partnerships, joint ventures, or other arrangements with competitive or complementary companies, including pharmaceutical companies, we plan to commercialize these products ourselves in North America and Europe through direct sales and distribution. However, we will remain opportunistic in seeking strategic partnerships in these and other markets when advantageous.
- *Continue to both leverage and strengthen our intellectual property portfolio.* We plan to continue to leverage our *Lm*-LLO immunotherapies intellectual property portfolio to create value. We intend to file new patent applications, in-license new intellectual property and take other steps to strengthen, leverage, and expand our intellectual property position.

## **Short-Term Strategic Goals and Objectives**

During the next 12 months, our strategic goals and objectives include the following:

- Complete our Phase 2 clinical study in India of ADXS-HPV in the treatment of recurrent cervical cancer, report final 18-month overall survival Phase 2 data at the Society for Immunotherapy of Cancer, or SITC, Annual Meeting, optimize the dose and schedule through additional Phase 1/2 trials and finalize the registration strategy;
- Conduct an end of Phase 2 meeting with the FDA, draft Phase 3 protocols and submit a Special Protocols Assessment for ADXS-HPV;
- Continue to support the Phase 2 clinical trial of ADXS-HPV in the treatment of advanced cervical cancer with the GOG, largely underwritten by the National Cancer Institute, or NCI;
- Continue our collaboration with the University of Liverpool and Aintree University Hospitals NHS Foundation Trust, United Kingdom, to support the Phase 1 clinical trial of ADXS-HPV in the treatment of head and neck cancer, entirely underwritten by Cancer Research, United Kingdom, or CRUK;
- Initiate an additional Phase 1/2 study in head and neck cancer for ADXS-HPV; seek to conduct Advisory Board with key
  opinion leaders;
- Continue our collaboration with the Brown University, Oncology Group, or BrUOG, to support the Phase 1/2 clinical trial of ADXS-HPV in the treatment of anal cancer, entirely underwritten by the BrUOG;
- · Discuss development plan for ADXS-HPV in anal cancer with the FDA in light of Orphan Drug Designation;
- Obtain Orphan Drug Designation for two separate indications: the treatment of invasive cervical cancer and the treatment of HPV-positive head and neck cancer;

- Obtain breakthrough therapy designation for ADXS-HPV for the treatment of invasive cervical cancer;
- Continue our collaboration with the School of Veterinary Medicine at the University of Pennsylvania to support the Phase 1/2 clinical trial of ADXS-cHER2 in canine osteosarcoma;
- Continue to develop and maintain strategic and development collaborations with academic laboratories, clinical investigators and potential commercial partners;
- Continue the preclinical analyses and manufacturing activities required to support the IND submission for ADXS-PSA for the treatment of prostate cancer in preparation for a Phase 1 study;
- Continue the preclinical development of additional *Lm*-LLO constructs as well as research to expand our platform technology; and
- Continue to actively pursue licensing discussions with multiple partners for our immunotherapies, execute definitive license
  agreement in strategic markets with high HPV prevalence consistent with already established commercial terms.

## Risks

We are a development stage company and have generated minimal revenues to date. Since our inception, we have incurred substantial losses. Our business and our ability to execute our business strategy are subject to a number of risks of which you should be aware before you decide to buy our securities. In particular, you should carefully consider the following risks, which are discussed more fully in "Risk Factors" beginning on page 19 of this prospectus.

- We are a development stage company.
- As a result of our current lack of financial liquidity and negative stockholders' equity, our auditors have expressed substantial concern about our ability to continue as a "going concern."
- · Our limited operating history does not afford investors a sufficient history on which to base an investment decision.
- We can provide no assurance of the successful and timely development of new products.
- Our research and development expenses are subject to uncertainty.
- We are subject to numerous risks inherent in conducting clinical trials.
- The successful development of immunotherapies is highly uncertain.
- · We must comply with significant government regulations.
- We can provide no assurance that our clinical product candidates will obtain regulatory approval or that the results of clinical studies will be favorable.
- We may not obtain or maintain the benefits associated with orphan drug designation, including market exclusivity.
- We may not obtain or maintain the benefits associated with breakthrough therapy designation.
- We rely upon patents to protect our technology. We may be unable to protect our intellectual property rights and we may be liable for infringing the intellectual property rights of others.
- Litigation regarding patents, patent applications and other proprietary rights may be expensive and time consuming. If we
  are involved in such litigation, it could cause delays in bringing product candidates to market and harm our ability to
  operate.
- · We may be unable to adequately prevent disclosure of trade secrets and other proprietary information.

- We are dependent upon our license agreement with Penn; if we breach the license agreement and/or fail to make payments due and owing to Penn under our license agreement, our business will be materially and adversely affected.
- If we are unable to obtain licenses needed for the development of our product candidates, or if we breach any of the agreements under which we license rights to patents or other intellectual property from third parties, we could lose license rights that are important to our business.
- We have no manufacturing, sales, marketing or distribution capability and we must rely upon third parties for such.
- If we are unable to establish or manage strategic collaborations in the future, our revenue and drug development may be limited.
- We may incur substantial liabilities from any product liability claims if our insurance coverage for those claims is inadequate.
- We may incur significant costs complying with environmental laws and regulations.
- If we use biological materials in a manner that causes injury, we may be liable for damages.
- We need to attract and retain highly skilled personnel; we may be unable to effectively manage growth with our limited resources.
- We depend upon our senior management and key consultants and their loss or unavailability could put us at a competitive disadvantage.
- The biotechnology and immunotherapy industries are characterized by rapid technological developments and a high degree of competition. We may be unable to compete with more substantial enterprises.
- The price of our common stock and warrants may be volatile.
- A limited public trading market may cause volatility in the price of our common stock and warrants.
- Speculative nature of warrants.
- If we fail to remain current with our reporting requirements or satisfy the other continued listing criteria, we could be delisted from The NASDAQ Capital Market, which would limit your ability to sell our securities in the secondary market.
- Our internal control over financial reporting and our disclosure controls and procedures have been ineffective in the past, and may be ineffective again in the future, and failure to improve them at such time could lead to errors in our financial statements that could require a restatement or untimely filings, which could cause investors to lose confidence in our reported financial information, and a decline in our stock price.
- Sales of additional equity securities may adversely affect the market price of our common stock and your rights in us may be reduced.
- Additional authorized shares of common stock available for issuance may adversely affect the market price of our securities.
- The accounting treatment for certain of our warrants is complex and subject to judgments concerning the valuation of embedded derivative rights within the applicable securities. Fluctuations in the valuation of these rights could cause us to take charges to our earnings and make our financial results unpredictable.
- We do not intend to pay cash dividends.
- If we sell shares of our common stock under our committed equity line financing facility, our existing stockholders will experience immediate dilution and, as a result, our stock price may go down.

- If we are not able to satisfy the conditions to each draw down under the committed equity line financing facility, we will not be able to sell our common stock pursuant to the committed equity line financing facility.
- Our certificate of incorporation, Bylaws and Delaware law have anti-takeover provisions that could discourage, delay or
  prevent a change in control, which may cause our stock price to decline.
- Our management will have broad discretion over the use of the net proceeds from this offering and we may use the net
  proceeds in ways with which you disagree or which do not produce beneficial results.
- You will experience immediate and substantial dilution as a result of this offering and may experience additional dilution in the future as we do further financings and transactions.

## **Recent Developments**

## **Debt Conversion Agreements**

In September and October 2013, we entered into agreements with certain holders of our outstanding indebtedeness to amend the terms of their existing arrangements and provide for repayment thereof or conversion into our securities, as follows:

- *Moore Notes.* On September 26, 2013, we entered into a debt conversion and repayment agreement with Thomas A Moore, a Director of our company and our former Chief Executive Officer, with respect to the repayment and partial conversion of amounts owed to Mr. Moore under outstanding promissory notes issued pursuant to that certain Note Purchase Agreement dated September 22, 2008, as amended from time to time. We refer to these outstanding notes as the Moore Notes. As provided in the agreement, following the closing of this offering: (a) we will pay Mr. Moore \$100,000 in cash as partial repayment of the Moore Notes, (b) one-half of the remaining balance (approximately \$162,659) will automatically convert at the closing of this offering into restricted shares of our common stock and warrants at a conversion price equal to the public offer price in this offering, and (c) within three months of the closing of this offering, we will pay Mr. Moore in cash the then remaining outstanding balance under the Moore Notes (after taking into account the \$100,000 payment and automatic conversion in our securities). Following the cash payments and partial conversion into our securities, there will no longer be any outstanding balances under the Moore Notes and we will no longer have any obligations under the Moore Notes. Securities received by Mr. Moore upon conversion will be restricted securities and subject to customary lock-up restrictions.
- Redwood Bridge Notes. On September 27, 2013, we entered into an exchange agreement with Redwood Management, LLC, with respect to the conversion of amounts owed to Redwood under that certain convertible promissory note with an aggregate principal amount of \$277,778 issued to Redwood in June 2013 in a bridge financing. We agreed to issue 125,000 restricted shares of our common stock to Redwood, in exchange for the convertible promissory note. Accordingly, we no longer have any outstanding obligations to Redwood under these bridge financing notes.
- *Iliad.* On October 10, 2013, we entered into an exchange and settlement agreement with Iliad Research and Trading, LP, or Iliad, regarding the warrant issued to Tonaquint, Inc., or Tonaquint, in December 2012 and subsequently transferred to Iliad. Under the agreement, we agreed to issue Iliad an aggregate of 314,252 shares of our common stock in exchange for the warrant, which we cancelled. At or prior to closing (which must occur no later than October 15, 2013), we will issue 86,283 of these shares to Iliad and instruct our transfer agent to reserve the remaining shares for issuance to Iliad, which shares will be issued at such time as Iliad would not be considered the beneficial owner of more than 4.99% of our outstanding shares of common stock. Iliad agreed that it would not sell any of such shares beginning from the date of effectiveness of the registration statement for a public offering of the sale of our common stock for gross proceeds of at least \$15,000,000 until three months thereafter. In addition, so long as we close such financing by October 31, 2013, Iliad agreed to limit its sales of such shares, including shares received upon conversion of the last outstanding principal amount under the convertible promissory notes we

issued to Tonaquint in December 2012, to no more than the higher of (i) 10% of our daily trading volume on any specific trading day, or (ii) 5% of our weekly trading volume in any given week. In addition, as of the date hereof, all of the outstanding principal amount under the convertible promissory notes we issued to Tonaquint in December 2012 have been converted into shares of our common stock. Accordingly, such notes are no longer issued and outstanding. Iliad also agreed to waive any piggy-back registration rights it may have had in connection with this offering.

• *JMJ Financial*. On October 16, 2013, we entered into an accelerated conversion and note termination agreement with JMJ Financial whereby it agreed to exchange all of its outstanding convertible promissory notes (which had an aggregate principal amount of approximately \$1,167,000), plus fees of approximately \$400,000 for accelerated conversion, note termination and a lock-up, for an aggregate of 783,333 restricted shares of our common stock. JMJ Financial also agreed to certain lock-up restrictions with respect to such shares. Accordingly, JMJ Financial agreed not to sell any of such shares until 60 days after the date of the agreement, following which, until 90 days after the date of the agreement, it agreed to limit the number of such shares it sells on any day to 10% of the trading volume on such day. JMJ Financial also agreed not to engage in any short sales of our common stock at any time. The closing of the exchange is to occur within three business days of the closing of this offering, and is conditioned upon a number of items relating to this offering, all of which we believe will be met upon the closing of this offering.

## Series B Preferred Redemption

On September 26, 2013, we entered into a Notice of Redemption and Settlement Agreement with Optimus Capital Partners, LLC, a Delaware limited liability company, dba Optimus Life Sciences Capital Partners, LLC, Optimus CG II, Ltd., a Cayman Islands exempted Company and Socius CG II, Ltd., a Bermuda exempted Company, pursuant to which we agreed to redeem our outstanding shares of Series B Preferred Stock. Pursuant to the agreement, we agreed to cancel an outstanding receivable in the amount of \$10,633,584 as of the date of the agreement as payment in full of the redemption payment due under the terms of the Series B Preferred Stock and agreed to issue 33,750 shares of our common stock to settle a disagreement regarding the calculation of the settlement amount under a July 2012 Order and Stipulation. In connection with the redemption, we agreed to cancel the outstanding warrant held by Optimus. Accordingly, following such redemption, there are no longer any shares of our Series B Preferred Stock issued and outstanding.

## JMJ Financial September 2013

On September 4, 2013, in a private placement, we issued JMJ Financial a convertible promissory note. The face amount of the note reflects an aggregate principal amount of \$800,000 for total consideration of \$720,000 (or a 10% original issue discount). However, JMJ Financial has only paid us \$500,000 in cash as consideration for the note to date. We also issued JMJ Financial 19,231 restricted shares of our common stock as a \$50,000 origination fee for this convertible promissory note. JMJ Financial has no obligation to lend us the remaining \$220,000 of available consideration under the note and may never do so. The convertible promissory note matures September 4, 2014 and, in addition to the 10% original issue discount, provides for payment of a one time interest charge of 5% on funded amounts. The convertible promissory note is convertible at any time, in whole or in part, at JMJ Financial's option into shares of our common stock at the lesser of \$2.65 or 70% of the average of the lowest two closing prices in the 20-day pricing period preceding a conversion. However, at no time will JMJ Financial be entitled to convert any portion of the note to the extent that after such conversion, JMJ Financial (together with its affiliates) would beneficially own more than 4.99% of our outstanding shares common stock as of such date. We agreed to reserve at least 2,000,000 shares of our common stock for conversion of the note.

If we complete a public offering of \$5,000,000 or more, JMJ Financial has the right, at its election, to require us to repay the note, in whole or in part, in amount equal to 125% of the sum of the funded principal amount being repaid plus all accrued and unpaid interest liquidated damages, fees, and other amounts due on such principal amount. Accordingly, JMJ had the right to require repayment from the proceeds from this offering. In connection with the sale of this convertible promissory note to JMJ Financial, JMJ Financial agreed to amend the terms of its April 2013 note to eliminate its right to participate in our next public offering of securities, and we agreed that JMJ Financial may require us to repay its April 2013 note, in whole or in

part, if we complete a public offering of \$5,000,000 or more (down from \$10,000,000). Accordingly, JMJ had the right to require repayment of the April 2013 note from the proceeds from this offering.

On October 16, 2013, we entered into an accelerated conversion and note termination agreement with JMJ Financial whereby it agreed to exchange all of its outstanding convertible promissory notes (which had an aggregate principal amount of approximately \$1,167,000), plus fees of approximately \$400,000 for accelerated conversion, note termination and a lock-up, for an aggregate of 783,333 restricted shares of our common stock. See "— Debt Conversions — JMJ Financial" above.

Sale of Notes Collateralized by NOLs and R&D Tax Credits

On August 20, 2013, in a private placement pursuant to a note purchase agreement, we issued an accredited investor a secured convertible promissory note in the aggregate principal amount of \$108,000, for a purchase price of \$100,000. On September 18, 2013, we borrowed an additional \$150,000 from this accredited investor and amended and restated the terms of the August note and issued this investor 12,000 shares of our common stock. As amended and restated, this note has an aggregate principal amount of \$258,000, bears interest at a rate of 20% per annum and is due February 21, 2014, nine months after its original issuance date. To secure prompt payment under the note, we granted the holder a continuing security interest in all net proceeds we receive up to the aggregate amount of \$258,000 plus accrued interest from the sale of our net operating loss and or research and development tax credits through the New Jersey Economic Development Program. We may prepay the note at any time, however, if we pay the note prior to receiving the proceeds from such sales through the New Jersey Economic Development Program, we agreed to pay the sum of \$295,200.

## Termination of Engagement Agreement

On August 19, 2013, we entered into an agreement with Maxim Group LLC, or Maxim to terminate a July 2012 engagement agreement between the parties, pursuant to which Maxim asserted claims for unpaid fees related to the introduction of investors to us and services provided. As consideration for terminating the agreement, we agreed to pay Maxim approximately \$589,000 in monthly installment payments in either cash or shares of our common stock, and a warrant to purchase 30,154 shares of our common stock at an exercise price of \$4.90 per share. Additionally, in order to move the settlement forward, we reluctantly agreed to pay Maxim an additional \$150,000 upon the completion of a contemplated public offering of securities. On September 17, 2013, we issued 25,582 shares of our common stock as an installment payment under this agreement and also issued the warrant to acquire 30,154 shares of our common stock at \$4.90 per share, and on September 27, 2013, we issued 158,385 shares of our common stock to satisfy the remaining amount owed under this agreement. Maxim has rejected the delivery of these 158,385 shares and claims that we may not prepay our obligations under the agreement notwithstanding any language to the contrary in the agreement. There can be no assurance that we will be able to resolve this dispute favorably. Failure to do so would result in our incurring expenses in connection with any resulting litigation or could require us to issue a greater number of shares of common stock in the future.

## New Chief Executive Officer and New Chairman of the Board

At a meeting of the Board held on August 14, 2013, Thomas A. Moore indicated his intent to resign as our Chairman of the Board and President and Chief Executive Officer, or CEO, effective August 19, 2013 in line with the previously contemplated succession plan. Mr. Moore will continue to serve on the Board and will act as a consultant to us. In light of Mr. Moore's notification to the Board of his intent to resign as President and CEO and the Board's succession plan, the Board appointed Daniel J. O'Connor (formerly Executive Vice President), to the position of President and CEO, effective August 19, 2013. Mr. O'Connor's appointment as President and CEO is the outcome of the succession planning initiatives over the past year by Mr. Moore and the Board. The Board also fixed the number of Board members at seven and appointed Mr. O'Connor as a Director to fill the newly created vacancy in accordance with our bylaws, all effective August 19, 2013. Mr. O'Connor will hold office as a Director until our next annual meeting of stockholders, subject to his earlier resignation or removal. Mr. O'Connor has not currently been appointed to any standing committee of the Board. Dr. James Patton, Chairman of the Audit Committee, was elected to serve as Non-Executive Chairman of the Board effective August 19, 2013. We have entered into an employment agreement with Mr. O'Connor and a consulting agreement with Mr. Moore, which both took effect on

August 19, 2013. For a description of the agreements, see "Management — Summary Compensation Table — Discussion of Summary Compensation Table."

**Orphan Drug Designation** 

In August 2013, the FDA granted our orphan drug designation request for ADXS-HPV for anal cancer.

Reverse Stock Split and Share Capital Decrease

In July 2013, we amended our Amended and Restated Certificate of Incorporation by the filing of two Certificates of Amendment with the Delaware Secretary of State as follows: (a) on July 11, 2013, to effect a 1-for-125 reverse stock split of our common stock, par value \$0.001 per share, to take effect on July 12, 2013 at 4:30 p.m. EDT, and (b) on July 12, 2013, to decrease the total number of authorized shares of our common stock on a post-reverse stock split basis, so that the total number of shares that we have the authority to issue is 30,000,000 shares, of which 25,000,000 shares are common stock and 5,000,000 shares are "blank check" preferred stock. The reverse stock split was effective at approximately 4:30 p.m. EDT on July 12, 2013, and the share capital decrease took effect thereafter upon filing with the Delaware Secretary of State.

Yenson Company, Ltd. MOU

In April 2013, we signed a memorandum of understanding with FusionVax, which was subsequently re-executed between us and Yenson Company, Ltd., or Yenson. The memorandum of understanding sets out the framework for entry into a definitive agreement to license ADXS-HPV for commercialization in Asia (except India). Under the terms of the memorandum of understanding, we agreed to work towards drafting a definitive agreement that exclusively licenses the rights to ADXS-HPV to Yenson (or NewCo) for the Asia territory, exclusive of India, for all indications. Subject to the entry into a definitive agreement, Yenson will pay us an up-front payment, certain event-based financial milestones, an annual exclusive licensing fee, and an annual net sales royalty in countries with issued patents. In exchange for the up-front payment, we will provide Yenson an equal amount worth of our common stock. Yenson will be responsible for conducting clinical trials and pursuing commercialization of ADXS-HPV in Asia and, in exchange, we will pay Yenson net sales annual royalty on ADXS-HPV in the United States of less than 1%. Yenson, accompanied with Taiwan Biotech Co., Ltd. and several Taiwanese venture capital funds plan to form a new company (NewCo) and transfer all rights to the NewCo to execute the obligations and commitments described in the memorandum of understanding. On August 28, 2013, we entered into a Securities Purchase Agreement with Yenson, pursuant to which we issued Yenson 45,353 shares of our common stock and a 3-year warrant to acquire 22,161 shares of our common stock at an exercise price of \$2.76 per share for \$100,000 in cash.

## **Corporate Information**

We were originally incorporated in the State of Colorado on June 5, 1987 under the name Great Expectations, Inc. We were a publicly-traded "shell" company without any business until November 12, 2004 when we acquired Advaxis, Inc., a Delaware corporation, through a Share Exchange and Reorganization Agreement, dated as of August 25, 2004, which we refer to as the Share Exchange, by and among Advaxis, the stockholders of Advaxis and us. As a result of the Share Exchange, Advaxis became our wholly-owned subsidiary and our sole operating company. On December 23, 2004, we amended and restated our articles of incorporation and changed our name to Advaxis, Inc. On June 6, 2006, our stockholders approved the reincorporation of our company from Colorado to Delaware by merging the Colorado entity into our wholly-owned Delaware subsidiary. Our date of inception, for financial statement purposes, is March 1, 2002.

Our principal executive offices are located at 305 College Road East, Princeton, New Jersey 08540 and our telephone number is (609) 452-9813. We maintain a website at *www.advaxis.com* which contains descriptions of our technology, our drugs and the trial status of each drug. The information on our website is not incorporated into this prospectus.

## THE OFFERING

Securities offered by us

5,750,000 shares of common stock and warrants to purchase up to an aggregate of 2.875,000 shares of common stock.

Common stock to be outstanding immediately

after this offering

11,786,045 shares of common stock (14,661,045 if the warrants are exercised in full). If the underwriter's over-allotment option is exercised in full, the total number of shares of common stock outstanding immediately after this offering would be 12,648,545 (15,954,795 if the warrants are exercised in full).

Description of Warrants

The warrants will have a per share exercise price equal to \$5.00, 125% of public offering price of the common stock. The warrants are exercisable immediately and expire five years from the date of issuance.

Use of proceeds

We intend to use the net proceeds received from this offering to fund our research and development activities and for working capital and general corporate purposes. We also intend to use \$100,000 of the proceeds to make a required payment under the terms of our sublease as modified (see "Business — Description of Property"), further use approximately \$185,000 for payment under the terms of a settlement agreement with Vibalogics GmbH for overdue balances (see "Business — Collaborations, Partnerships and Agreements — Vibalogics GmbH"), use \$150,000 for payments due to Maxim under an engagement agreement termination agreement, use \$100,000 as partial payment of our outstanding obligations to our Director, Mr. Moore, under the Moore Notes (as defined elsewhere in this prospectus) and use approximately \$495,000 to repay outstanding indebtedness. See "Use of Proceeds" on page 36.

Risk factors

See "Risk Factors" beginning on page 19 and the other information included in this prospectus for a discussion of factors you should carefully consider before investing in our securities.

NASDAQ Symbol and Listing

Common Stock – ADXS

Warrants – ADXSW

Unless we indicate otherwise, all information in this prospectus:

- reflects a 1-for-125 reverse stock split of our issued and outstanding shares of common stock, options and warrants effected
  on July 12, 2013 and the corresponding adjustment of all common stock prices per share and stock option and warrant
  exercise prices per share;
- is based on 6,036,045 shares of common stock issued and outstanding as of October 16, 2013 including 158,385 shares of common stock issued to Maxim and rejected;
- excludes 227,969 shares of common stock issuable pursuant to a settlement and exchange agreement with respect to a warrant;

- excludes 40,665 shares of common stock issuable upon conversion of approximately \$162,659 in outstanding debt and
  accrued interest thereon which the holder has agreed to convert to common stock and warrants at a conversion price equal
  to the offering price upon the closing of this offering but does not include 20,332 shares of common stock underlying these
  warrants;
- assumes no exercise by the underwriters of their option to purchase up to an additional 862,500 shares of common stock and warrants to purchase 431,250 additional shares of common stock to cover over-allotments, if any;
- excludes 123,804 shares of common stock issuable upon conversion of outstanding warrants to purchase shares of our common stock exercisable at approximately \$15.11 per share and are subject to "weighted-average" anti-dilution protection upon certain equity issuances below \$15.11 per share (as may be further adjusted as defined in the warrant) as of October 16, 2013;
- excludes 537,742 shares of our common stock issuable upon exercise of outstanding warrants at a weighted average exercise price of \$16.81 per share as of October 16, 2013;
- excludes 467,923 shares of our common stock issuable upon exercise of outstanding stock options under our stock incentive plans at a weighted average exercise price of \$20.00 per share as of October 16, 2013;
- excludes 783,333 shares of common stock issuable on exchange of outstanding convertible promissory notes in the aggregate principal amount of approximately \$1,167,000 and payment of certain fees pursuant to an accelerated conversion and note termination agreement dated October 16, 2013;
- · excludes 26,425 shares of common stock earned but not yet issued to our Chief Executive Officer; and
- excludes 172,500 shares of common stock underlying the warrants to be issued to the underwriters in connection with this
  offering.

Total shareholders' equity (deficiency)

## **SUMMARY FINANCIAL DATA**

The following table sets forth our summary statement of operations data for the fiscal years ended October 31, 2012 and 2011 derived from our audited financial statements and related notes included elsewhere in this prospectus. The summary financial data for the nine months ended July 31, 2013 and 2012, and as of July 31, 2013, are derived from our unaudited financial statements appearing elsewhere in this prospectus and are not indicative of results to be expected for the full year. Our financial statements are prepared and presented in accordance with generally accepted accounting principles in the United States. The results indicated below are not necessarily indicative of our future performance. You should read this information together with the sections entitled "Capitalization," "Management's Discussion and Analysis of Financial Condition and Results of Operations" and our financial statements and related notes included elsewhere in this prospectus.

	Nine Months	Ended July 31,	Year Ended October 31,			
	2013	2012	2012	2011		
Revenue	\$ —	<del>\$</del> —	\$	\$		
Research and development expenses	4,411,793	5,760,158	6,646,094	8,078,901		
General and administrative expenses	6,299,670	4,297,110	5,688,677	4,939,935		
Total operating expenses	10,711,463	10,057,268	12,334,771	13,018,836		
Loss from operations	(10,711,463)	(10,057,268)	(12,334,771)	(13,018,836)		
Other income (expense):						
Interest expense	(600,004)	(4,241,805)	(4,536,528)	(4,698,983)		
Other income (expense)	(15,926)	25,715	12,002	(78,911)		
(Loss) gain on note retirement	349,009	(2,173,491)	(2,187,787)	(461,595)		
Net changes in fair value of common stock warrant	(2,326,843)	6,020,434	6,630,610	9,763,113		
liability and embedded derivative liability						
Net loss before benefit for income taxes	(13,305,227)	(10,426,415)	(12,416,474)	(8,495,212)		
Income tax benefit	725,190	346,787	346,787	379,472		
Net loss	(12,580,037)	(10,079,628)	(12,069,687)	(8,115,740)		
Dividends attributable to preferred shares	555,000	555,000	740,000	1,538,686		
Net loss applicable to common stock	\$(13,135,037)	\$(10,634,628)	\$(12,809,687)	\$ (9,654,426)		
Net loss per share, basic and diluted	\$ (3.13)	\$ (4.45)	\$ (4.99)	\$ (5.41)		
Weighted average number of shares outstanding, basic and diluted	4,190,062	2,387,443	2,564,819	1,783,348		
			As of July 31, 2013			
Polones Chart Dates			Actual	Pro Forma, As Adjusted <sup>(1)</sup>		
Balance Sheet Data:			ф 40	<b>#20.174.104</b>		
Cash and cash equivalents			\$ 40	\$20,174,104		
Total assets			4,363,383	24,540,488		
Total liabilities			11,090,202	8,285,497		

<sup>(1)</sup> Pro forma, as adjusted amounts give effect to (i) the issuance of common stock, warrants and convertible notes from August 1, 2013 through and immediately prior to the date of this offering, (ii) the conversion or exchange of approximately \$2,526,000 in aggregate principal amount of promissory notes, together with all interest accrued and unpaid thereon through the date of conversion or exchange, and \$400,000 of fees, into 1,405,977 shares of our common stock, (iii) the conversion of \$162,659 in aggregate principal amount of convertible promissory notes, together with all interest accrued and unpaid thereon, through the date of conversion into 40,665 shares of our common stock and warrants to purchase 20,332 shares of our common stock with the same terms as the warrants offered in this offering upon completion of this offering at the public offering price of \$4.00 per share and \$0.001 per warrant, (iv) the redemption of our outstanding shares of Series B Preferred Stock and cancellation of an underlying receivable; (v) a one-time charge to earnings of approximately \$254,000 that will occur immediately upon the completion

(6,726,819)

16,254,991

of this offering for employee bonuses that are payable upon the closing of this offering, 50% of which will be paid in restricted stock units and the resulting reduction in cash on our pro forma balance sheet of approximately \$127,000, (vi) the sale of 5,750,000 shares and warrants to acquire 2,875,000 shares in this offering at the public offering price of \$4.00 per share and \$0.001 per warrant, (vii) the repayment of approximately \$596,000 in other convertible notes payable and accrued interest from the net proceeds received in this offering and repayment of contractual obligations of approximately \$435,000 and (viii) after deducting underwriting discounts and commissions and other estimated offering expenses payable by us.

#### RISK FACTORS

Any investment in our securities involves a high degree of risk. Investors should carefully consider the risks described below and all of the information contained in this prospectus before deciding whether to purchase our common stock and warrants. Our business, financial condition or results of operations could be materially adversely affected by these risks if any of them actually occur. This prospectus also contains forward-looking statements that involve risks and uncertainties. Our actual results could differ materially from those anticipated in these forward-looking statements as a result of certain factors, including the risks we face as described below and elsewhere in this prospectus.

## Risks Related to our Business and Industry

## We are a development stage company.

We are an early development stage biotechnology company with a history of losses and can provide no assurance as to future operating results. As a result of losses that will continue throughout our development stage, we may exhaust our financial resources and be unable to complete the development of our products. We anticipate that our ongoing operational costs will increase significantly as we continue conducting our clinical development program. Our deficit will continue to grow during our drug development period. Since our inception, we have had no revenue, and do not expect to have any revenue for another three to five years, depending on when we can commercialize our immunotherapies, if at all.

We have sustained losses from operations in each fiscal year since our inception, and we expect losses to continue for the indefinite future due to the substantial investment in research and development. As of July 31, 2013 we had an accumulated deficit of \$60,181,464 and shareholders' deficiency of \$6,726,819. We expect to spend substantial additional sums on the continued administration and research and development of proprietary products and technologies with no certainty that our immunotherapies will become commercially viable or profitable as a result of these expenditures. If we fail to raise a significant amount of capital, we may need to significantly curtail operations or cease operations in the near future. If any of our product candidates fails in clinical trials or does not gain regulatory approval, we may never become profitable. Even if we achieve profitability in the future, we may not be able to sustain profitability in subsequent periods.

## As a result of our current lack of financial liquidity and negative stockholders' equity, our auditors have expressed substantial concern about our ability to continue as a "going concern."

Our limited capital resources and operations to date have been funded primarily with the proceeds from public and private equity and debt financings, as well as state net operating losses, or NOLs, and research tax credits and income earned on investments and grants. Based on our currently available cash, we do not have adequate cash on hand to cover our anticipated expenses for the next 12 months. If we fail to raise a significant amount of capital, we may need to significantly curtail operations, cease operations or seek federal bankruptcy protection in the near future. In addition, from time to time, we may be unable to make payroll due to our lack of cash. These conditions have caused our auditors to raise substantial doubt about our ability to continue as a going concern. Consequently, the audit report prepared by our independent public accounting firm relating to our financial statements for the year ended October 31, 2012 included a going concern explanatory paragraph.

## Our limited operating history does not afford investors a sufficient history on which to base an investment decision.

We commenced our *Lm*-LLO based immunotherapy development business in February 2002 and have existed as a development stage company since such time. Prior thereto we conducted no business. Accordingly, we have a limited operating history. We have no approved products or products pending approval and therefore have not derived any revenue from the sales of products and have not yet demonstrated ability to obtain regulatory approval, formulate and manufacture commercial scale products, or conduct sales and marketing activities necessary for successful product commercialization. Consequently, there is limited information for investors to use as basis for assessing our future viability. Investors must consider the risks and difficulties we have encountered in the rapidly evolving vaccine and immunotherapy industry. Such risks include the following:

- difficulties, complications, delays and other unanticipated factors in connection with the development of new drugs;
- competition from companies that have substantially greater assets and financial resources than we have;
- need for acceptance of our immunotherapies;
- ability to anticipate and adapt to a competitive market and rapid technological developments;
- need to rely on multiple levels of complex financing agreements with outside funding due to the length of drug development cycles and governmental approved protocols associated with the pharmaceutical industry; and
- dependence upon key personnel including key independent consultants and advisors.

We cannot be certain that our strategy will be successful or that we will successfully address these risks. In the event that we do not successfully address these risks, our business, prospects, financial condition and results of operations could be materially and adversely affected. We may be required to reduce our staff, discontinue certain research or development programs of our future products and cease to operate.

## We can provide no assurance of the successful and timely development of new products.

Our immunotherapies are at various stages of research and development. Further development and extensive testing will be required to determine their technical feasibility and commercial viability. We will need to complete significant additional clinical trials demonstrating that our product candidates are safe and effective to the satisfaction of the FDA and other non-U.S. regulatory authorities. The drug approval process is time-consuming, involves substantial expenditures of resources, and depends upon a number of factors, including the severity of the illness in question, the availability of alternative treatments, and the risks and benefits demonstrated in the clinical trials. Our success will depend on our ability to achieve scientific and technological advances and to translate such advances into licensable, FDA-approvable, commercially competitive products on a timely basis. Failure can occur at any stage of the process. If such programs are not successful, we may invest substantial amounts of time and money without developing revenue-producing products. As we enter a more extensive clinical program for our product candidates, the data generated in these studies may not be as compelling as the earlier results.

Immunotherapies and vaccines that we may develop are not likely to be commercially available until five to ten or more years. The proposed development schedules for our immunotherapies may be affected by a variety of factors, including technological difficulties, clinical trial failures, regulatory hurdles, competitive products, intellectual property challenges and/or changes in governmental regulation, many of which will not be within our control. Any delay in the development, introduction or marketing of our products could result either in such products being marketed at a time when their cost and performance characteristics would not be competitive in the marketplace or in the shortening of their commercial lives. In light of the long-term nature of our projects, the unproven technology involved and the other factors described elsewhere in this section, there can be no assurance that we will be able to successfully complete the development or marketing of any new products.

## Our research and development expenses are subject to uncertainty.

Factors affecting our research and development expenses include, but are not limited to:

- competition from companies that have substantially greater assets and financial resources than we have;
- need for acceptance of our immunotherapies;
- ability to anticipate and adapt to a competitive market and rapid technological developments;
- amount and timing of operating costs and capital expenditures relating to expansion of our business, operations and infrastructure;

- need to rely on multiple levels of outside funding due to the length of drug development cycles and governmental approved
  protocols associated with the pharmaceutical industry; and
- dependence upon key personnel including key independent consultants and advisors.

There can be no guarantee that our research and development expenses will be consistent from period to period. We may be required to accelerate or delay incurring certain expenses depending on the results of our studies and the availability of adequate funding.

## We are subject to numerous risks inherent in conducting clinical trials.

We outsource the management of our clinical trials to third parties. Agreements with clinical investigators and medical institutions for clinical testing and with other third parties for data management services, place substantial responsibilities on these parties that, if unmet, could result in delays in, or termination of, our clinical trials. For example, if any of our clinical trial sites fail to comply with FDA-approved good clinical practices, or GCPs, we may be unable to use the data gathered at those sites. If these clinical investigators, medical institutions or other third parties do not carry out their contractual duties or obligations or fail to meet expected deadlines, or if the quality or accuracy of the clinical data they obtain is compromised due to their failure to adhere to our clinical protocols or for other reasons, our clinical trials may be extended, delayed or terminated, and we may be unable to obtain regulatory approval for, or successfully commercialize, agents such as ADXS-HPV. We are not certain that we will successfully recruit enough patients to complete our clinical trials nor that we will reach our primary endpoints. Delays in recruitment, lack of clinical benefit or unacceptable side effects would delay or prevent the initiation of the Phase 3 trials of ADXS-HPV.

We or our regulators may suspend or terminate our clinical trials for a number of reasons. We may voluntarily suspend or terminate our clinical trials if at any time we believe they present an unacceptable risk to the patients enrolled in our clinical trials or do not demonstrate clinical benefit. In addition, regulatory agencies may order the temporary or permanent discontinuation of our clinical trials at any time if they believe that the clinical trials are not being conducted in accordance with applicable regulatory requirements or that they present an unacceptable safety risk to the patients enrolled in our clinical trials.

Our clinical trial operations are subject to regulatory inspections at any time. If regulatory inspectors conclude that we or our clinical trial sites are not in compliance with applicable regulatory requirements for conducting clinical trials, we may receive reports of observations or warning letters detailing deficiencies, and we will be required to implement corrective actions. If regulatory agencies deem our responses to be inadequate, or are dissatisfied with the corrective actions we or our clinical trial sites have implemented, our clinical trials may be temporarily or permanently discontinued, we may be fined, we or our investigators may be precluded from conducting any ongoing or any future clinical trials, the government may refuse to approve our marketing applications or allow us to manufacture or market our products, and we may be criminally prosecuted.

The lengthy approval process as well as the unpredictability of future clinical trial results may result in our failing to obtain regulatory approval for ADXS-HPV or our other product candidates, which would materially harm our business, results of operations and prospects.

## The successful development of immunotherapies is highly uncertain.

Successful development of biopharmaceuticals is highly uncertain and is dependent on numerous factors, many of which are beyond our control. Immunotherapies that appear promising in the early phases of development may fail to reach the market for several reasons including:

- preclinical study results that may show the immunotherapy to be less effective than desired (e.g., the study failed to meet its primary objectives) or to have harmful or problematic side effects;
- clinical study results that may show the immunotherapy to be less effective than expected (e.g., the study failed to meet its primary endpoint) or to have unacceptable side effects;
- failure to receive the necessary regulatory approvals or a delay in receiving such approvals. Among other things, such delays may be caused by slow enrollment in clinical studies, length of time to

achieve study endpoints, additional time requirements for data analysis, or Biologics License Application preparation, discussions with the FDA, an FDA request for additional preclinical or clinical data, or unexpected safety or manufacturing issues:

- manufacturing costs, formulation issues, pricing or reimbursement issues, or other factors that make the immunotherapy uneconomical; and
- the proprietary rights of others and their competing products and technologies that may prevent the immunotherapy from being commercialized.

Success in preclinical and early clinical studies does not ensure that large-scale clinical studies will be successful. Clinical results are frequently susceptible to varying interpretations that may delay, limit or prevent regulatory approvals. The length of time necessary to complete clinical studies and to submit an application for marketing approval for a final decision by a regulatory authority varies significantly from one immunotherapy to the next, and may be difficult to predict.

Even if we are successful in getting market approval, commercial success of any of our product candidates will also depend in large part on the availability of coverage and adequate reimbursement from third-party payers, including government payers such as the Medicare and Medicaid programs and managed care organizations, which may be affected by existing and future health care reform measures designed to reduce the cost of health care. Third-party payers could require us to conduct additional studies, including post-marketing studies related to the cost effectiveness of a product, to qualify for reimbursement, which could be costly and divert our resources. If government and other health care payers were not to provide adequate coverage and reimbursement levels for one any of our products once approved, market acceptance and commercial success would be reduced.

In addition, if one of our products is approved for marketing, we will be subject to significant regulatory obligations regarding the submission of safety and other post-marketing information and reports and registration, and will need to continue to comply (or ensure that our third party providers) comply with cGMPs, and GCPs, for any clinical trials that we conduct post-approval. In addition, there is always the risk that we or a regulatory authority might identify previously unknown problems with a product post-approval, such as adverse events of unanticipated severity or frequency. Compliance with these requirements is costly, and any failure to comply or other issues with our product candidates post-market approval could have a material adverse effect on our business, financial condition and results of operations.

## We must comply with significant government regulations.

The research and development, manufacture and marketing of human therapeutic and diagnostic products are subject to regulation, primarily by the FDA in the United States and by comparable authorities in other countries. These national agencies and other federal, state, local and foreign entities regulate, among other things, research and development activities (including testing in animals and in humans) and the testing, manufacturing, handling, labeling, storage, record keeping, approval, advertising and promotion of the products that we are developing. If we obtain approval for any of our product candidates, our operations will be directly or indirectly through our customers, subject to various federal and state fraud and abuse laws, including, without limitation, the federal Anti-Kickback Statue and the federal False Claims Act, and privacy laws. Noncompliance with applicable laws and requirements can result in various adverse consequences, including delay in approving or refusal to approve product licenses or other applications, suspension or termination of clinical investigations, revocation of approvals previously granted, fines, criminal prosecution, civil and criminal penalties, recall or seizure of products, exclusion from having our products reimbursed by federal health care programs, the curtailment or restructuring of our operations, injunctions against shipping products and total or partial suspension of production and/or refusal to allow a company to enter into governmental supply contracts

The process of obtaining requisite FDA approval has historically been costly and time-consuming. Current FDA requirements for a new human biological product to be marketed in the United States include: (1) the successful conclusion of preclinical laboratory and animal tests, if appropriate, to gain preliminary information on the product's safety; (2) filing with the FDA of an IND to conduct human clinical trials for drugs or biologics; (3) the successful completion of adequate and well-controlled human clinical trials to establish the safety and efficacy of the investigational new drug for its recommended use; and (4) filing by a

company and acceptance and approval by the FDA of a Biologic License Application, or BLA, for a biological investigational new drug, to allow commercial distribution of a biologic product. The FDA also requires that any drug or formulation to be tested in humans be manufactured in accordance with its Good Manufacturing Practices, or GMP, regulations. This has been extended to include any drug that will be tested for safety in animals in support of human testing. The GMPs set certain minimum requirements for procedures, record-keeping and the physical characteristics of the laboratories used in the production of these drugs. A delay in one or more of the procedural steps outlined above could be harmful to us in terms of getting our immunotherapies through clinical testing and to market.

## We can provide no assurance that our clinical product candidates will obtain regulatory approval or that the results of clinical studies will be favorable.

We are currently evaluating the safety and efficacy of ADXS-HPV in a number of ongoing clinical trials. However, even though the initiation and conduct of these trials is in accordance with the governing regulatory authorities in each country, as with any investigational new drug (under an IND in the United States, or the equivalent in countries outside of the United States), we are at risk of a clinical hold at any time based on the evaluation of the data and information submitted to the governing regulatory authorities.

There can be delays in obtaining FDA (U.S.) and/or other necessary regulatory approvals in the United States and in countries outside the United States for any investigational new drug and failure to receive such approvals would have an adverse effect on the investigational new drug's potential commercial success and on our business, prospects, financial condition and results of operations. The time required to obtain approval by the FDA and non-U.S. regulatory authorities is unpredictable but typically takes many years following the commencement of clinical trials and depends upon numerous factors, including the substantial discretion of the regulatory authorities. For example, the FDA or non-U.S. regulatory authorities may disagree with the design or implementation of our clinical trials or study endpoints; or we may be unable to demonstrate that a product candidate's clinical and other benefits outweigh its safety risks. In addition, the FDA or non-U.S. regulatory authorities may disagree with our interpretation of data from preclinical studies or clinical trials or the data collected from clinical trials of our product candidates may not be sufficient to support the submission of an NDA or other submission or to obtain regulatory approval in the United States or elsewhere. The FDA or non-U.S. regulatory authorities may fail to approve the manufacturing processes or facilities of third-party manufacturers with which we contract for clinical and commercial supplies; and the approval policies or regulations of the FDA or non-U.S. regulatory authorities may significantly change in a manner rendering our clinical data insufficient for approval.

In addition to the foregoing, approval policies, regulations, or the type and amount of clinical data necessary to gain approval may change during the course of a product candidate's clinical development and may vary among jurisdictions. We have not submitted for nor obtained regulatory approval for any product candidate and it is possible that none of our existing product candidates or any product candidates we may seek to develop in the future will ever obtain regulatory approval.

## We may not obtain or maintain the benefits associated with orphan drug designation, including market exclusivity.

Although we requested orphan drug designation for ADXS-HPV for use in the treatment of invasive cervical cancer (appealing denial) and head and neck cancer (pending) in the United States, have been granted orphan drug designation for ADXS-HPV for use in anal cancer in the United States, and intend to request a similar designation for these uses in the European Union, we may not be granted orphan drug designation, or even if granted, we may not receive the benefits associated with orphan drug designation. This may result from a failure to maintain orphan drug status, or result from a competing product reaching the market that has an orphan designation for the same disease indication. Under U.S. rules for orphan drugs, if such a competing product reaches the market before ours does, the competing product could potentially obtain a scope of market exclusivity that limits or precludes our product from being sold in the United States for seven years. Even if we obtain exclusivity, the FDA could subsequently approve the same drug for the same condition if the FDA concludes that the later drug is clinically superior in that it is shown to be safer, more effective or makes a major contribution to patient care. A competitor also may receive approval of different products for the same

indication for which our orphan product has exclusivity, or obtain approval for the same product but for a different indication for which the orphan product has exclusivity.

In addition, if and when we request orphan drug designation in Europe, the European exclusivity period is ten years but can be reduced to six years if the drug no longer meets the criteria for orphan drug designation or if the drug is sufficiently profitable so that market exclusivity is no longer justified. Orphan drug exclusivity may be lost if the FDA or EMEA determines that the request for designation was materially defective or if the manufacturer is unable to assure sufficient quantity of the drug to meet the needs of patients with the rare disease or condition.

## We may not obtain or maintain the benefits associated with breakthrough therapy designation.

Although we requested breakthrough therapy designation for ADXS-HPV for use in the treatment of invasive cervical cancer in the United States, we may not be granted breakthrough therapy designation, or even if granted, we may not receive the benefits associated with breakthrough therapy designation. This may result from a failure to maintain breakthrough therapy status if ADXS11-001 is no longer considered to be a breakthrough therapy. For example, a drug's development program may be granted breakthrough therapy designation using early clinical testing that shows a much higher response rate than available therapies. However, subsequent interim data derived from a larger study may show a response that is substantially smaller than the response seen in early clinical testing. Another example is where breakthrough therapy designation is granted to two drugs that are being developed for the same use. If one of the two drugs gains traditional approval, the other would not retain its designation unless its sponsor provided evidence that the drug may demonstrate substantial improvement over the recently approved drug. When breakthrough therapy designation is no longer supported by emerging data or the designated drug development program is no longer being pursued, the FDA may choose to send a letter notifying the sponsor that the program is no longer designated as a breakthrough therapy development program.

## We rely upon patents to protect our technology. We may be unable to protect our intellectual property rights and we may be liable for infringing the intellectual property rights of others.

Our ability to compete effectively will depend on our ability to maintain the proprietary nature of our technologies, including the *Lm*-LLO based immunotherapy platform technology, and the proprietary technology of others with whom we have entered into collaboration and licensing agreements.

We have 42 patents that have been issued and 38 patent applications that are pending. We have licensed all of these patents and 25 of the pending patent applications from Penn. We have obtained the rights to all future patent applications in this field originating in the laboratories of Dr. Yvonne Paterson and Dr. Fred Frankel.

We own or hold licenses to a number of issued patents and U.S. pending patent applications, as well as foreign patents and foreign counterparts. Our success depends in part on our ability to obtain patent protection both in the United States and in other countries for our product candidates, as well as the methods for treating patients in the product indications using these product candidates. Such patent protection is costly to obtain and maintain, and we cannot guarantee that sufficient funds will be available. Our ability to protect our product candidates from unauthorized or infringing use by third parties depends in substantial part on our ability to obtain and maintain valid and enforceable patents. Due to evolving legal standards relating to the patentability, validity and enforceability of patents covering pharmaceutical inventions and the scope of claims made under these patents, our ability to obtain, maintain and enforce patents is uncertain and involves complex legal and factual questions. Even if our product candidates, as well as methods for treating patients for prescribed indications using these product candidates are covered by valid and enforceable patents and have claims with sufficient scope, disclosure and support in the specification, the patents will provide protection only for a limited amount of time. Accordingly, rights under any issued patents may not provide us with sufficient protection for our product candidates or provide sufficient protection to afford us a commercial advantage against competitive products or processes.

In addition, we cannot guarantee that any patents will issue from any pending or future patent applications owned by or licensed to us. Even if patents have issued or will issue, we cannot guarantee that the claims of these patents are or will be valid or enforceable or will provide us with any significant

protection against competitive products or otherwise be commercially valuable to us. The laws of some foreign jurisdictions do not protect intellectual property rights to the same extent as in the United States and many companies have encountered significant difficulties in protecting and defending such rights in foreign jurisdictions. Furthermore, different countries have different procedures for obtaining patents, and patents issued in different countries offer different degrees of protection against use of the patented invention by others. If we encounter such difficulties in protecting or are otherwise precluded from effectively protecting our intellectual property rights in foreign jurisdictions, our business prospects could be substantially harmed.

The patent positions of biotechnology and pharmaceutical companies, including our patent position, involve complex legal and factual questions, and, therefore, validity and enforceability cannot be predicted with certainty. Patents may be challenged, deemed unenforceable, invalidated, or circumvented. Our patents can be challenged by our competitors who can argue that our patents are invalid, unenforceable, lack sufficient written description or enablement, or that the claims of the issued patents should be limited or narrowly construed. Patents also will not protect our product candidates if competitors devise ways of making or using these product candidates without infringing our patents.

We will be able to protect our proprietary rights from unauthorized use by third parties only to the extent that our technologies, methods of treatment, product candidates, and any future products are covered by valid and enforceable patents or are effectively maintained as trade secrets and we have the funds to enforce our rights, if necessary.

The expiration of our owned or licensed patents before completing the research and development of our product candidates and receiving all required approvals in order to sell and distribute the products on a commercial scale can adversely affect our business and results of operations.

Litigation regarding patents, patent applications and other proprietary rights may be expensive and time consuming. If we are involved in such litigation, it could cause delays in bringing product candidates to market and harm our ability to operate.

Our success will depend in part on our ability to operate without infringing the proprietary rights of third parties. The pharmaceutical industry is characterized by extensive litigation regarding patents and other intellectual property rights. Other parties may obtain patents in the future and allege that the products or use of our technologies infringe these patent claims or that we are employing their proprietary technology without authorization.

In addition, third parties may challenge or infringe upon our existing or future patents. Proceedings involving our patents or patent applications or those of others could result in adverse decisions regarding:

- the patentability of our inventions relating to our product candidates; and/or
- · the enforceability, validity or scope of protection offered by our patents relating to our product candidates.

Even if we are successful in these proceedings, we may incur substantial costs and divert management time and attention in pursuing these proceedings, which could have a material adverse effect on us. If we are unable to avoid infringing the patent rights of others, we may be required to seek a license, defend an infringement action or challenge the validity of the patents in court. Patent litigation is costly and time consuming. We may not have sufficient resources to bring these actions to a successful conclusion. In addition, if we do not obtain a license, develop or obtain non-infringing technology, fail to defend an infringement action successfully or have infringed patents declared invalid, we may:

- · incur substantial monetary damages;
- · encounter significant delays in bringing our product candidates to market; and/or
- be precluded from participating in the manufacture, use or sale of our product candidates or methods of treatment requiring licenses.

## We may be unable to adequately prevent disclosure of trade secrets and other proprietary information.

We also rely on trade secrets to protect our proprietary technologies, especially where we do not believe patent protection is appropriate or obtainable. However, trade secrets are difficult to protect. We rely in part on confidentiality agreements with our employees, consultants, outside scientific collaborators, sponsored researchers, and other advisors to protect our trade secrets and other proprietary information. These agreements may not effectively prevent disclosure of confidential information and may not provide an adequate remedy in the event of unauthorized disclosure of confidential information. In addition, others may independently discover our trade secrets and proprietary information. Costly and time-consuming litigation could be necessary to enforce and determine the scope of our proprietary rights, and failure to obtain or maintain trade secret protection could adversely affect our competitive business position.

## We are dependent upon our license agreement with Penn; if we breach the license agreement and/or fail to make payments due and owing to Penn under our license agreement, our business will be materially and adversely affected.

Pursuant to the terms of our Second and Third Amendment Agreements with Penn, as amended, we have acquired exclusive worldwide licenses for patents and patent applications related to our proprietary *Listeria* vaccine technology. The license provides us with the exclusive commercial rights to the patent portfolio developed at Penn as of the effective date of the license, in connection with Dr. Paterson and requires us to pay various milestone, legal, filing and licensing payments to commercialize the technology. As of July 31, 2013, we owed Penn approximately \$460,000 in patent expenses (including licensing fees). We can provide no assurance that we will be able to make all payments due and owing thereunder, that such licenses will not be terminated or expire during critical periods, that we will be able to obtain licenses from Penn for other rights that may be important to us, or, if obtained, that such licenses will be obtained on commercially reasonable terms. The loss of any current or future licenses from Penn or the exclusivity rights provided therein could materially harm our financial condition and operating results.

# If we are unable to obtain licenses needed for the development of our product candidates, or if we breach any of the agreements under which we license rights to patents or other intellectual property from third parties, we could lose license rights that are important to our business.

If we are unable to maintain and/or obtain licenses needed for the development of our product candidates in the future, we may have to develop alternatives to avoid infringing on the patents of others, potentially causing increased costs and delays in drug development and introduction or precluding the development, manufacture, or sale of planned products. Some of our licenses provide for limited periods of exclusivity that require minimum license fees and payments and/or may be extended only with the consent of the licensor. We can provide no assurance that we will be able to meet these minimum license fees in the future or that these third parties will grant extensions on any or all such licenses. This same restriction may be contained in licenses obtained in the future.

Additionally, we can provide no assurance that the patents underlying any licenses will be valid and enforceable. To the extent any products developed by us are based on licensed technology, royalty payments on the licenses will reduce our gross profit from such product sales and may render the sales of such products uneconomical. In addition, the loss of any current or future licenses or the exclusivity rights provided therein could materially harm our business financial condition and our operations.

## We have no manufacturing, sales, marketing or distribution capability and we must rely upon third parties for such.

We do not intend to create facilities to manufacture our products and therefore are dependent upon third parties to do so. We currently have agreements with Recipharm Cobra Biologics Limited and Vibalogics GmbH for production of our immunotherapies for research and development and testing purposes. We depend on our manufacturers to meet our deadlines, quality standards and specifications. Our reliance on third parties for the manufacture of our drug substance, investigational new drugs and, in the future, any approved products, creates a dependency that could severely disrupt our research and development, our clinical testing, and ultimately our sales and marketing efforts if the source of such supply proves to be unreliable or unavailable. If the contracted manufacturing source is unreliable or unavailable, we may not be able to

manufacture clinical drug supplies of our immunotherapies, and our preclinical and clinical testing programs may not be able to move forward and our entire business plan could fail. If we are able to commercialize our products in the future, there is no assurance that our manufacturers will be able to meet commercialized scale production requirements in a timely manner or in accordance with applicable standards or current GMP. As of October 16, 2013, we have overdue balances with Vibalogics GmbH in the amount of approximately \$225,000.

## If we are unable to establish or manage strategic collaborations in the future, our revenue and drug development may be limited.

Our strategy includes eventual substantial reliance upon strategic collaborations for marketing and commercialization of ADXS-HPV, and we may rely even more on strategic collaborations for research, development, marketing and commercialization of our other immunotherapies. To date, we have not entered into any strategic collaborations with third parties capable of providing these services although we have been heavily reliant upon third party outsourcing for our clinical trials execution and production of drug supplies for use in clinical trials. In addition, we have not yet licensed, marketed or sold any of our immunotherapies or entered into successful collaborations for these services in order to ultimately commercialize our immunotherapies. Establishing strategic collaborations is difficult and time-consuming. Our discussions with potential collaborators may not lead to the establishment of collaborations on favorable terms, if at all. For example, potential collaborators may reject collaborations based upon their assessment of our financial, clinical, regulatory or intellectual property position. If we successfully establish new collaborations, these relationships may never result in the successful development or commercialization of our immunotherapies or the generation of sales revenue. To the extent that we enter into co-promotion or other collaborative arrangements, our product revenues are likely to be lower than if we directly marketed and sold any products that we may develop.

Management of our relationships with our collaborators will require:

- · significant time and effort from our management team;
- coordination of our research and development programs with the research and development priorities of our collaborators;
   and
- effective allocation of our resources to multiple projects.

If we continue to enter into research and development collaborations at the early phases of drug development, our success will in part depend on the performance of our corporate collaborators. We will not directly control the amount or timing of resources devoted by our corporate collaborators to activities related to our immunotherapies. Our corporate collaborators may not commit sufficient resources to our research and development programs or the commercialization, marketing or distribution of our immunotherapies. If any corporate collaborator fails to commit sufficient resources, our preclinical or clinical development programs related to this collaboration could be delayed or terminated. Also, our collaborators may pursue existing or other development-stage products or alternative technologies in preference to those being developed in collaboration with us. Finally, if we fail to make required milestone or royalty payments to our collaborators or to observe other obligations in our agreements with them, our collaborators may have the right to terminate those agreements.

## We may incur substantial liabilities from any product liability claims if our insurance coverage for those claims is inadequate.

We face an inherent risk of product liability exposure related to the testing of our immunotherapies in human clinical trials, and will face an even greater risk if the approved products are sold commercially. An individual may bring a liability claim against us if one of the immunotherapies causes, or merely appears to have caused, an injury. If we cannot successfully defend ourselves against the product liability claim, we will incur substantial liabilities. Regardless of merit or eventual outcome, liability claims may result in:

- decreased demand for our immunotherapies;
- · damage to our reputation;
- · withdrawal of clinical trial participants;

- costs of related litigation;
- substantial monetary awards to patients or other claimants;
- loss of revenues:
- the inability to commercialize immunotherapies; and
- · increased difficulty in raising required additional funds in the private and public capital markets.

We have insurance coverage on our clinical trials for each clinical trial site. We do not have product liability insurance because we do not have products on the market. We currently are in the process of obtaining insurance coverage and to expand such coverage to include the sale of commercial products if marketing approval is obtained for any of our immunotherapies. However, insurance coverage is increasingly expensive and we may not be able to maintain insurance coverage at a reasonable cost and we may not be able to obtain insurance coverage that will be adequate to satisfy any liability that may arise.

## We may incur significant costs complying with environmental laws and regulations.

We and our contracted third parties use hazardous materials, including chemicals and biological agents and compounds that could be dangerous to human health and safety or the environment. As appropriate, we store these materials and wastes resulting from their use at our or our outsourced laboratory facility pending their ultimate use or disposal. We contract with a third party to properly dispose of these materials and wastes. We are subject to a variety of federal, state and local laws and regulations governing the use, generation, manufacture, storage, handling and disposal of these materials and wastes. Compliance with such laws and regulations may be costly.

## If we use biological materials in a manner that causes injury, we may be liable for damages.

Our research and development activities involve the use of biological and hazardous materials. Although we believe our safety procedures for handling and disposing of these materials complies with federal, state and local laws and regulations, we cannot entirely eliminate the risk of accidental injury or contamination from the use, storage, handling or disposal of these materials. We do not carry specific biological waste insurance coverage, workers compensation or property and casualty and general liability insurance policies that include coverage for damages and fines arising from biological exposure or contamination. Accordingly, in the event of contamination or injury, we could be held liable for damages or penalized with fines in an amount exceeding our resources, and our clinical trials or regulatory approvals could be suspended or terminated.

## We need to attract and retain highly skilled personnel; we may be unable to effectively manage growth with our limited resources.

As of October 16, 2013, we had 14 employees, all of which were full time employees. Our ability to attract and retain highly skilled personnel is critical to our operations and expansion. We face competition for these types of personnel from other technology companies and more established organizations, many of which have significantly larger operations and greater financial, technical, human and other resources than we have. Even if we have the financial resources to expand our operations and staff following completion of this offering, we may not be successful in attracting and retaining qualified personnel on a timely basis, on competitive terms, or at all. If we are not successful in attracting and retaining these personnel, or integrating them into our operations our business, prospects, financial condition and results of operations will be materially adversely affected. In such circumstances we may be unable to conduct certain research and development programs, unable to adequately manage our clinical trials and other products, and unable to adequately address our management needs.

## We depend upon our senior management and key consultants and their loss or unavailability could put us at a competitive disadvantage.

We depend upon the efforts and abilities of our senior executives, as well as the services of several key consultants, including Yvonne Paterson, Ph.D. The loss or unavailability of the services of any of these individuals for any significant period of time could have a material adverse effect on our business, prospects, financial condition and results of operations. We have not obtained, do not own, nor are we the beneficiary of,

key-person life insurance. For a more detailed description of our consulting agreements, see "Business — Collaborations, Partnerships and Agreements" beginning on page 71 of this prospectus.

The biotechnology and immunotherapy industries are characterized by rapid technological developments and a high degree of competition. We may be unable to compete with more substantial enterprises.

The biotechnology and biopharmaceutical industries are characterized by rapid technological developments and a high degree of competition. As a result, our actual or proposed immunotherapies could become obsolete before we recoup any portion of our related research and development and commercialization expenses. Competition in the biopharmaceutical industry is based significantly on scientific and technological factors. These factors include the availability of patent and other protection for technology and products, the ability to commercialize technological developments and the ability to obtain governmental approval for testing, manufacturing and marketing. We compete with specialized biopharmaceutical firms in the United States, Europe and elsewhere, as well as a growing number of large pharmaceutical companies that are applying biotechnology to their operations. Many biopharmaceutical companies have focused their development efforts in the human therapeutics area, including cancer. Many major pharmaceutical companies have developed or acquired internal biotechnology capabilities or made commercial arrangements with other biopharmaceutical companies. These companies, as well as academic institutions and governmental agencies and private research organizations, also compete with us in recruiting and retaining highly qualified scientific personnel and consultants. Our ability to compete successfully with other companies in the pharmaceutical field will also depend to a considerable degree on the continuing availability of capital to us.

We are aware of certain investigational new drugs under development or approved products by competitors that are used for the prevention, diagnosis, or treatment of certain diseases we have targeted for drug development. Various companies are developing biopharmaceutical products that have the potential to directly compete with our immunotherapies even though their approach to may be different. The biotechnology and biopharmaceutical industries are highly competitive, and this competition comes from both biotechnology firms and from major pharmaceutical companies, including companies like: Aduro Biotech, Agenus Inc., Bionovo Inc., Bristol-Myers Squibb, Celgene Corporation, Celldex Therapeutics, Cerus Corporation, Dendreon Corporation, Inovio Pharmaceutical Inc., Oncolytics Biotech Inc., Oncothyreon Inc., each of which is pursuing cancer vaccines and/or immunotherapies. Many of these companies have substantially greater financial, marketing, and human resources than we do (including, in some cases, substantially greater experience in clinical testing, manufacturing, and marketing of pharmaceutical products). We also experience competition in the development of our immunotherapies from universities and other research institutions and compete with others in acquiring technology from such universities and institutions. In addition, certain of our immunotherapies may be subject to competition from investigational new drugs and/or products developed using other technologies, some of which have completed numerous clinical trials.

We believe that our immunotherapies under development and in clinical trials will address unmet medical needs in the treatment of cancer. Our competition will be determined in part by the potential indications for which drugs are developed and ultimately approved by regulatory authorities. Additionally, the timing of market introduction of some of our potential products or of competitors' products may be an important competitive factor. Accordingly, the relative speed with which we can develop immunotherapies, complete preclinical testing, clinical trials and approval processes and supply commercial quantities to market is expected to be important competitive factors. We expect that competition among products approved for sale will be based on various factors, including product efficacy, safety, reliability, availability, price and patent position.

## Risks Related to our Securities and this Offering

## The price of our common stock and warrants may be volatile.

The trading price of our common stock and warrants may fluctuate substantially. The price of our common stock and warrants that will prevail in the market after this offering may be higher or lower than the price you have paid, depending on many factors, some of which are beyond our control and may not be related to our operating performance. These fluctuations could cause you to lose part or all of your investment in our common stock and warrants. Those factors that could cause fluctuations include, but are not limited to, the following:

- price and volume fluctuations in the overall stock market from time to time;
- fluctuations in stock market prices and trading volumes of similar companies;
- actual or anticipated changes in our net loss or fluctuations in our operating results or in the expectations of securities analysts;
- the issuance of new equity securities pursuant to a future offering, including issuances of preferred stock;
- · general economic conditions and trends;
- · positive and negative events relating to healthcare and the overall pharmaceutical and biotech sector;
- major catastrophic events;
- sales of large blocks of our stock;
- significant dilution caused by the anti-dilutive clauses in our financial agreements;
- · departures of key personnel;
- changes in the regulatory status of our immunotherapies, including results of our clinical trials;
- · events affecting Penn or any future collaborators;
- announcements of new products or technologies, commercial relationships or other events by us or our competitors;
- regulatory developments in the United States and other countries;
- failure of our common stock or warrants to be listed or quoted on The NASDAQ Stock Market, NYSE Amex Equities or other national market system;
- · changes in accounting principles; and
- · discussion of us or our stock price by the financial and scientific press and in online investor communities.

In the past, following periods of volatility in the market price of a company's securities, securities class action litigation has often been brought against that company. Due to the potential volatility of our stock price, we may therefore be the target of securities litigation in the future. Securities litigation could result in substantial costs and divert management's attention and resources from our business.

## A limited public trading market may cause volatility in the price of our common stock and warrants.

The quotation of our common stock on The NASDAQ Capital Market does not assure that a meaningful, consistent and liquid trading market will develop, and in recent years such market has experienced extreme price and volume fluctuations that have particularly affected the market prices of many smaller companies like us. Our common stock is thus subject to this volatility. Sales of substantial amounts of common stock, or the perception that such sales might occur, could adversely affect prevailing market prices of our common stock and our stock price may decline substantially in a short time and our stockholders could suffer losses or be unable to liquidate their holdings. Also there are large blocks of restricted stock that have met the holding requirements under Rule 144 that may be sold without restriction. Our stock is thinly traded due to the limited number of shares available for trading on the market thus causing large swings in price. In addition, there is no established trading market for the warrants being offered in this offering. Although, our common stock and warrants will be listed on The NASDAQ Capital Market, no assurance can be given that the price of our common stock will be less volatile, or that the price of the warrants will not be volatile.

## Speculative nature of warrants.

The warrants do not confer any rights of common stock ownership on their holders, such as voting rights or the right to receive dividends, but rather merely represent the right to acquire shares of common stock at a fixed price for a limited period of time. Specifically, commencing on the date of issuance, holders of the warrants may exercise their right to acquire the common stock and pay an exercise price of \$5.00 per share,

125% of public offering price of the common stock, prior to five years from the date of issuance, after which date any unexercised warrants will expire and have no further value. Moreover, following this offering, the market value of the warrants is uncertain and there can be no assurance that the market value of the warrants will equal or exceed their public offering price. There can be no assurance that the market price of the common stock will ever equal or exceed the exercise price of the warrants, and consequently, whether it will ever be profitable for holders of the warrants to exercise the warrants.

If we fail to remain current with our reporting requirements or satisfy the other continued listing requirements, we could be delisted from The NASDAQ Capital Market, which would limit your ability to sell our securities in the secondary market.

Companies trading on The NASDAQ Capital Market must be reporting issuers under Section 12 of the Exchange Act, as amended, and must be current in their reports under Section 13 and satisfy a number of other continued listing criteria, in order to maintain quotation privileges. For our third quarter 2012, we were unable to file our respective quarterly report on Form 10-Q in a timely manner, but we were able to make the filings and cure our compliance deficiencies within the grace period allowed by the OTCQB Marketplace. If we fail to remain current on our reporting requirements or satisfy the other continued listing requirements, we could be delisted from The NASDAQ Capital Market. As a result, the market liquidity for our securities could be severely adversely affected by limiting the ability of broker-dealers to sell our securities and the ability of stockholders to sell their securities in the secondary market.

Our internal control over financial reporting and our disclosure controls and procedures have been ineffective in the past, and may be ineffective again in the future, and failure to improve them at such time could lead to errors in our financial statements that could require a restatement or untimely filings, which could cause investors to lose confidence in our reported financial information, and a decline in our stock price.

Our internal control over financial reporting and our disclosure controls and procedures have been ineffective in the past. We have taken steps to improve our disclosure controls and procedures and our internal control over financial reporting, and as of October 31, 2012, our chief executive officer and chief financial officer concluded that our disclosure controls and procedures and internal control over financial reporting were effective. However, there is no assurance that our disclosure controls and procedures will remain effective or that there will be no material weaknesses in our internal control over financial reporting in the future. Additionally, as a result of the historical material weaknesses in our internal control over financial reporting and the historical ineffectiveness of our disclosure controls and procedures, current and potential stockholders could lose confidence in our financial reporting, which would harm our business and the trading price of our stock.

## Sales of additional equity securities may adversely affect the market price of our common stock and your rights may be reduced.

We expect to continue to incur drug development and selling, general and administrative costs, and to satisfy our funding requirements, we will need to sell additional equity securities, which may be subject to registration rights and warrants with anti-dilutive protective provisions. The sale or the proposed sale of substantial amounts of our common stock or other equity securities in the public markets may adversely affect the market price of our common stock and our stock price may decline substantially. Our stockholders may experience substantial dilution and a reduction in the price that they are able to obtain upon sale of their shares. Also, new equity securities issued may have greater rights, preferences or privileges than our existing common stock.

## Additional authorized shares of common stock available for issuance may adversely affect the market price of our securities.

We are currently authorized to issue 25,000,000 shares of our common stock. As of October 16, 2013, we had 6,036,045 shares of our common stock issued and outstanding, excluding shares issuable upon exercise of our outstanding warrants, options, convertible promissory notes and shares of common stock earned but not yet issued under our director compensation program. Under our 2011 Employee Stock Purchase Plan, or ESPP, our employees can buy our common stock at a discounted price. To the extent the shares of common stock are issued, options and warrants are exercised or convertible promissory notes are converted, holders of our common stock will experience dilution. In addition, in the event of any future financing of equity

securities or securities convertible into or exchangeable for, common stock, holders of our common stock may experience dilution. As of October 16, 2013, warrants to purchase 123,804 shares of our common stock are exercisable at approximately \$15.11 per share and are subject to "weighted-average" anti-dilution protection upon certain equity issuances below \$15.11 per share (as may be further adjusted as defined in the warrant). In addition, as of October 16, 2013, we had outstanding options to purchase 467,923 shares of our common stock at a weighted average exercise price of approximately \$20.00 per share and outstanding warrants to purchase 661,546 shares of our common stock (including the above warrants subject to weighted-average anti-dilution protection); and approximately 35,632 shares of our common stock are available for grant under the ESPP.

The accounting treatment for certain of our warrants is complex and subject to judgments concerning the valuation of embedded derivative rights within the applicable securities. Fluctuations in the valuation of these rights could cause us to take charges to our earnings and make our financial results unpredictable.

Certain of our outstanding warrants contain, or may be deemed to contain from time to time, embedded derivative rights in accordance with U.S. generally accepted accounting principles, or GAAP. These derivative rights, or similar rights in securities we may issue in the future, need to be, or may need to be, separately valued as of the end of each accounting period in accordance with GAAP. We record these embedded derivatives as liabilities at issuance, valued using the Black-Scholes Model and a subject to revaluation at each reporting date. Any change in fair value between reporting periods is reported on our statement of operations. At July 31, 2013, and October 31, 2012, the fair value of the embedded derivative liability was \$0 as the related securities were paid off, converted or reached maturity. For the twelve months ended October 31, 2012 and October 31, 2011, we reported income of approximately \$400,000 and approximately \$1.9 million, respectively, due to changes in the fair value of the embedded derivative liability partially resulting from debt to equity exchanges during the period. Changes in the valuations of these rights, the valuation methodology or the assumptions on which the valuations are based could cause us to take charges to our earnings, which would adversely impact our results of operations. Moreover, the methodologies, assumptions and related interpretations of accounting or regulatory authorities associated with these embedded derivatives are complex and in some cases uncertain, which could cause our accounting for these derivatives, and as a result, our financial results, to fluctuate. There is a risk that questions could arise from investors or regulatory authorities concerning the appropriate accounting treatment of these instruments, which could require us to restate previous financial statements, which in turn could adversely affect our reputation, as well as our results of operations.

## We do not intend to pay cash dividends.

We have not declared or paid any cash dividends on our common stock, and we do not anticipate declaring or paying cash dividends for the foreseeable future. Any future determination as to the payment of cash dividends on our common stock will be at our board of directors' discretion and will depend on our financial condition, operating results, capital requirements and other factors that our board of directors considers to be relevant. In addition, the terms of our Series B Preferred Stock prohibit the payment of dividends on our common stock for so long as any shares of our Series B Preferred Stock are outstanding.

If we sell shares of our common stock under our committed equity line financing facility, our existing stockholders will experience immediate dilution and, as a result, our stock price may go down.

On October 19, 2012, we entered into a committed equity line financing facility, or financing arrangement, under which we may sell up to \$10.0 million of our common stock to Hanover over a 24-month period subject to a maximum of 920,000 shares of our common stock. In connection with such financing arrangement, we issued 28,000 shares of common stock to Hanover upon receipt of their commitment to purchase our common stock in the financing arrangement and we agreed to pay up to 14,400 additional shares of our common stock to Hanover to maintain such financing arrangement for the 24-month term, which together with the other 877,600 shares of our common stock, represents approximately 15.2% of our outstanding shares of our common stock as of October 16, 2013. The issuance of such shares of our common stock to Hanover will have an immediately dilutive impact on our existing stockholders.

Hanover may resell some or all of the shares we issue to them pursuant to the financing arrangement and such sales could cause the market price of our common stock to decline significantly with advances under the

financing arrangement. To the extent of any such decline, any subsequent advances would require us to issue a greater number of shares of common stock to Hanover in exchange for each dollar of the advance. Under these circumstances, our existing stockholders would experience greater dilution and the total amount of financing that we will be able to raise pursuant to the financing arrangement could be significantly lower than \$10.0 million. Although Hanover is precluded from short sales of shares acquired pursuant to advances under the financing arrangement, the sale of our common stock under the financing arrangement could encourage short sales by third parties, which could contribute to the further decline of our stock price.

If we are not able to satisfy the conditions to each draw down under the committed equity line financing facility, we will not be able to sell our common stock pursuant to the committed equity line financing facility.

Our ability to sell securities pursuant to the committed equity line financing facility is subject to conditions to each draw down notice that we present to Hanover requiring Hanover to purchase a specified number of shares of our common stock, which we refer to in this prospectus as a draw down, that must be satisfied prior to the closing of any sale of our common stock pursuant to such draw down. These include, among others:

- accuracy in all material respects of our representations and warranties (except for such representations and warranties
  qualified by materiality, which shall be accurate in all respects) and our compliance with covenants in all material respects
  (including, without limitation, our prior delivery to Hanover of any commitment fee shares or maintenance fee shares to be
  issued to Hanover pursuant to the Purchase Agreement);
- a resale registration statement with respect to shares of our common stock to be purchased by Hanover in such draw down
  must have been declared effective by the SEC and must be available for resale of such shares of our common stock by
  Hanover:
- no material adverse effect on us shall have occurred or be continuing;
- all the material filings by us required under the Securities Exchange Act of 1934, as amended, or the Exchange Act, shall have been filed with the SEC; and
- the number of shares of our common stock in such draw down shall not exceed:
  - ° 300% of the average trading volume of our common stock during the 10 trading day period prior to such draw down date;
  - o together with the shares of our common stock in all prior draw downs, \$10 million of the shares of our common stock; or
  - o such number of shares of our common stock that would result in Hanover beneficially owning more than 9.99% of our common stock after giving effect to such draw down.

We may not be able to satisfy these conditions and/or the other conditions to a draw down under the committed equity line financing facility. If we are unable to satisfy such conditions, we will not be able to sell any of our common stock pursuant to the committed equity line financing facility.

Our certificate of incorporation, Bylaws and Delaware law have anti-takeover provisions that could discourage, delay or prevent a change in control, which may cause our stock price to decline.

Our certificate of incorporation, Bylaws and Delaware law contain provisions which could make it more difficult for a third party to acquire us, even if closing such a transaction would be beneficial to our stockholders. We are authorized to issue up to 5,000,000 shares of preferred stock. This preferred stock may be issued in one or more series, the terms of which may be determined at the time of issuance by our Board of Directors without further action by stockholders. The terms of any series of preferred stock may include voting rights (including the right to vote as a series on particular matters), preferences as to dividend, liquidation, conversion and redemption rights and sinking fund provisions. Our Board of Directors has designated 1,000 shares as Series A, none of which are outstanding, and 2,500 shares as Series B, none of which are outstanding. The issuance of any preferred stock could materially adversely affect the rights of the holders of our common stock, and therefore, reduce the value of our common stock. In particular, specific rights granted to future holders of preferred stock could be used to restrict our ability to merge with, or sell our assets to, a third party and thereby preserve control by the present management.

Provisions of our certificate of incorporation, Bylaws and Delaware law also could have the effect of discouraging potential acquisition proposals or making a tender offer or delaying or preventing a change in control, including changes a stockholder might consider favorable. Such provisions may also prevent or frustrate attempts by our stockholders to replace or remove our management. In particular, the certificate of incorporation, Bylaws and Delaware law, as applicable, among other things; provide the Board of Directors with the ability to alter the Bylaws without stockholder approval, and provide that vacancies on the Board of Directors may be filled by a majority of directors in office, although less than a quorum.

We are also subject to Section 203 of the Delaware General Corporation Law, which, subject to certain exceptions, prohibits "business combinations" between a publicly-held Delaware corporation and an "interested stockholder," which is generally defined as a stockholder who becomes a beneficial owner of 15% or more of a Delaware corporation's voting stock for a three-year period following the date that such stockholder became an interested stockholder.

These provisions are expected to discourage certain types of coercive takeover practices and inadequate takeover bids and to encourage persons seeking to acquire control of our company to first negotiate with its board. These provisions may delay or prevent someone from acquiring or merging with us, which may cause the market price of our common stock to decline.

Our management will have broad discretion over the use of the net proceeds from this offering and we may use the net proceeds in ways with which you disagree or which do not produce beneficial results.

We currently intend to use the net proceeds from this offering to fund our research and development activities and for working capital and general corporate purposes and repayment of certain debt (see "Use of Proceeds"). Other than as specified under "Use of Proceeds," we have not allocated specific amounts of the net proceeds from this offering for any of the foregoing purposes. Accordingly, our management will have significant discretion and flexibility in applying the net proceeds of this offering. You will be relying on the judgment of our management with regard to the use of these net proceeds, and you will not have the opportunity, as part of your investment decision, to assess whether the proceeds are being used appropriately. It is possible that the net proceeds will be invested in a way that does not yield a favorable, or any, return for us or our stockholders. The failure of our management to use such funds effectively could have a material adverse effect on our business, financial condition, and results of operation.

You will experience immediate and substantial dilution as a result of this offering and may experience additional dilution in the future as we do further financings and transactions.

You will incur immediate and substantial dilution as a result of this offering. After giving effect to the sale by us of 5,750,000 shares of common stock and warrants to purchase up to an aggregate of 2,875,000 shares of common stock offered in this offering at a public offering price of \$4.00 per share and \$0.001 per warrant, and after deducting the underwriter's discount and estimated offering expenses payable by us, investors in this offering can expect an immediate dilution of \$2.93 per share. In addition, in the past, we issued options and warrants to acquire shares of common stock and issued notes convertible into shares of our common stock. To the extent these options or warrants are ultimately exercised or notes converted, you will sustain further future dilution.

# CAUTIONARY NOTE REGARDING FORWARD-LOOKING STATEMENTS AND INDUSTRY DATA

This prospectus contains forward-looking statements. Such forward-looking statements include those that express plans, anticipation, intent, contingency, goals, targets or future development and/or otherwise are not statements of historical fact. These forward-looking statements are based on our current expectations and projections about future events and they are subject to risks and uncertainties known and unknown that could cause actual results and developments to differ materially from those expressed or implied in such statements.

In some cases, you can identify forward-looking statements by terminology, such as "expects," "anticipates," "intends," "estimates," "plans," "believes," "seeks," "may," "should," "could," "continue," "project" or the negative of such terms or other similar expressions. Accordingly, these statements involve estimates, assumptions and uncertainties that could cause actual results to differ materially from those expressed in them. Any forward-looking statements are qualified in their entirety by reference to the factors discussed throughout this prospectus.

You should read this prospectus and the documents that we reference herein and therein and have filed as exhibits to the registration statement, of which this prospectus is part, completely and with the understanding that our actual future results may be materially different from what we expect. You should assume that the information appearing in this prospectus is accurate as of the date on the front cover of this prospectus only. Because the risk factors referred to above could cause actual results or outcomes to differ materially from those expressed in any forward-looking statements made by us or on our behalf, you should not place undue reliance on any forward-looking statements. These risks and uncertainties, along with others, are described above under the heading "Risk Factors." Further, any forward-looking statement speaks only as of the date on which it is made, and we undertake no obligation to update any forward-looking statement to reflect events or circumstances after the date on which the statement is made or to reflect the occurrence of unanticipated events. New factors emerge from time to time, and it is not possible for us to predict which factors will arise. In addition, we cannot assess the impact of each factor on our business or the extent to which any factor, or combination of factors, may cause actual results to differ materially from those contained in any forward-looking statements. We qualify all of the information presented in this prospectus, and particularly our forward-looking statements, by these cautionary statements.

This prospectus also includes industry data that we obtained from industry publications and surveys and internal company sources. The industry publications and industry data contained in this prospectus have been obtained from sources believed to be reliable.

#### USE OF PROCEEDS

We estimate that our net proceeds from the sale of the common stock and warrants offered pursuant to this prospectus will be approximately \$20.7 million, or approximately \$23.7 million if the underwriters exercise in full their option to purchase additional shares of common stock and additional warrants at a public offering price of \$4.00 per share of common stock and a public offering price of \$0.001 per warrant, and after deducting the underwriting discount and the estimated offering expenses that are payable by

We currently intend use the net proceeds from this offering to fund our research and development activities and for working capital and general corporate purposes. We also intend to use \$100,000 of the proceeds to make a required payment under the terms of our sublease as modified (see "Business — Description of Property"), use approximately \$185,000 for payment under the terms of a settlement agreement with Vibalogics GmbH for overdue balances (see "Business — Collaborations, Partnerships and Agreements — Vibalogics GmbH"), use \$150,000 for payments due under the terms of a settlement agreement with Maxim, and use \$100,000 as partial payment of our outstanding obligations to our Director, Mr. Moore, under the Moore Notes (as defined elsewhere in this prospectus).

In addition, we intend to use approximately \$62,000 of the proceeds from this offering to pay overdue debt that matured in 2011 and includes an original issue discount of 10%, and approximately \$433,000 to repay convertible promissory notes issued in May and July 2013, which each bear interest at a rate of 8% per annum and mature February and April 2014, respectively. We used the proceeds from these notes for working capital.

Other than described above, we have not yet determined the amount of the remaining net proceeds to be used specifically for any purposes. Accordingly, our management will have significant discretion and flexibility in applying the majority of the net proceeds from this offering. Pending any use as described above, we intend to invest the net proceeds in high-quality, short-term, interest-bearing securities.

# PRICE RANGE OF COMMON STOCK

Our common stock has been quoted on the OTC Bulletin Board under the symbol ADXS.OB since July 28, 2005. Currently, our common stock is also traded on the OTCQB Market place, a new market for OTC-traded companies that are registered and current in their reporting obligations to the SEC or a U.S. banking or insurance regulator. The following table shows the reported high and low closing bid quotations per share for our common stock based on information provided by the OTCQB Marketplace. Such over-the-counter market quotations reflect inter-dealer prices, without markup, markdown or commissions and, particularly because our common stock is traded infrequently, may not necessarily represent actual transactions or a liquid trading market. These prices reflect the 1-for-125 reverse stock split effected on July 12, 2013 as well as rounding. Prior to this offering, there was no trading market for the warrants.

Fiscal 2013	High	Low
Fourth Quarter (August 1, 2013 through October 16, 2013)	\$ 7.96	\$ 2.70
Third Quarter (May 1, 2013 – July 31, 2013)	\$ 7.50	\$ 3.18
Second Quarter (February 1, 2013 – April 30, 2013)	\$17.50	\$ 8.75
First Quarter (November 1, 2012 – January 31, 2013)	\$ 8.75	\$ 3.75
Fiscal 2012	High	Low
Fourth Quarter (August 1, 2012 – October 31, 2012)	\$10.00	\$ 5.00
Third Quarter (May 1, 2012 – July 31, 2012)	\$17.50	\$ 8.75
Second Quarter (February 7, 2012 – April 30, 2012)	\$18.75	\$13.75
First Quarter (November 1, 2011 – January 31, 2012)	\$22.50	\$18.75
Fiscal 2011	High	Low
Fourth Quarter (August 1, 2011 – October 31, 2011)	\$20.00	\$16.25
Third Quarter (May 1, 2011 – July 31, 2011)	\$30.00	\$17.50
Second Quarter (February 7, 2011 – April 30, 2011)	\$26.25	\$15.00
First Quarter (November 1, 2010 – January 31, 2011)	\$20.00	\$15.00

The closing price of our common stock on the OTCQB Marketplace on October 16, 2013 was \$4.99 per share. As of October 16, 2013, we had 95 stockholders of record of our common stock. An application to list the common stock and the warrants on The NASDAQ Capital Market under the symbols "ADXS" and "ADXSW," respectively, has been approved and we expect the common stock and warrants to begin trading on The NASDAQ Capital Market on October 17, 2013.

# DIVIDEND POLICY

We have not declared or paid any cash dividends on our common stock, and we do not anticipate declaring or paying cash dividends for the foreseeable future. We are not subject to any legal restrictions respecting the payment of dividends, except that we may not pay dividends if the payment would render us insolvent. In addition, the terms of certain of our outstanding convertible notes restrict our ability to pay dividends. Any future determination as to the payment of cash dividends on our common stock will be at our board of directors' discretion and will depend on our financial condition, operating results, capital requirements and other factors that our board of directors considers to be relevant.

The terms of our Series B Preferred Stock prohibit the payment of dividends on our common stock for so long as any shares of our Series B Preferred Stock are outstanding. On September 26, 2013, we redeemed all the outstanding shares of our Series B Preferred Stock.

#### DILUTION

If you invest in our securities, your interest will be immediately and substantially diluted to the extent of the difference between the public offering price per share of our common stock and the pro forma net tangible book value per share of our common stock after giving effect to this offering.

Our net tangible book value per share as of July 31, 2013 was \$(9,266,609) or \$(1.88) per share of common stock. Our pro forma net tangible book value per share as of July 31, 2013 was \$(7,042,268), or \$(0.99) per share of common stock after giving effect to: (i) the issuance of common stock, convertible notes and warrants from August 1, 2013 through and immediately prior to the date of this offering, (ii) the conversion or exchange of approximately \$2,526,000 in aggregate principal amount of convertible promissory notes, together with all interest accrued and unpaid thereon through the date of conversion or exchange, and \$400,000 of fees, into an aggregate of 1,405,977 shares of our common stock, (iii) the redemption of our outstanding shares of Series B Preferred Stock and cancellation of an underlying receivable; and (iv) a one-time charge to earnings of approximately \$254,000 that will occur immediately upon the completion of this offering for employee bonuses that are payable upon the closing of this offering, 50% of which will be paid in restricted stock units.

After giving effect to (i) the sale of the 5,750,000 shares and warrants to acquire 2,875,000 shares in this offering at the public offering price of \$4.00 per share and \$0.001 per warrant, (ii) the conversion of approximately \$162,659 in aggregate principal amount of promissory notes, together with all interest accrued and unpaid thereon through the date of conversion into 40,665 shares of our common stock and warrants to acquire 20,332 shares of our common stock with the same terms as the warrants offered in this offering upon completion of this offering at the public offering price of \$4.00 per share and \$0.001 per warrant, (iii) the repayment of approximately \$596,000 in other notes payable and accrued interest from the net proceeds received in this offering and repayment of contractual obligations of approximately \$435,000 and (iv) after deducting underwriting discounts and commissions and other estimated offering expenses payable by us, our pro forma as adjusted net tangible book value at July 31, 2013 would have been approximately \$12,882,915, or \$1.07 per share. This represents an immediate increase in pro forma net tangible book value of approximately \$2.06 per share to our existing stockholders, and an immediate dilution of \$2.93 per share to investors purchasing securities in the offering.

Dilution in pro forma net tangible book value per share represents the difference between the amount per share paid by purchasers of our common stock in this offering and the pro forma net tangible book value per share of our common stock immediately after this offering.

The following table illustrates the per share dilution to investors purchasing shares in the offering:

Public offering price per snare		\$ 4.00
Pro forma net tangible book value per share as of July 31, 2013	\$(0.99)	
Increase in net tangible book value per share attributable to this offering	\$ 2.06	
Pro forma as adjusted net tangible book value per share after this offering		\$ 1.07
Amount of dilution in net tangible book value per share to new investors in this		\$ 2.93
offering		

The information above assumes that the underwriters do not exercise their over-allotment option. If the underwriters exercise their over-allotment option in full, the pro forma as adjusted net tangible book value will increase to \$1.25 per share, representing an immediate increase to existing stockholders of \$2.24 per share and an immediate dilution of \$2.75 per share to new investors. If any shares are issued upon exercise of outstanding options, warrants, or convertible notes, new investors will experience further dilution.

# **CAPITALIZATION**

The following table sets forth our capitalization, as of July 31, 2013:

- on an actual basis;
- on a pro forma basis to give effect to (i) the issuance of common stock, convertible notes and warrants from August 1, 2013 through and immediately prior to the date of this offering, (ii) the conversion or exchange of approximately \$2,526,000 in aggregate principal amount of convertible promissory notes, together with all interest accrued and unpaid thereon through the date of conversion or exchange, and \$400,000 of fees, into an aggregate of 1,405,977 shares of our common stock, (iii) the redemption of our outstanding shares of Series B Preferred Stock and cancellation of an underlying receivable; and (iv) a one-time charge to earnings of approximately \$254,000 that will occur immediately upon the completion of this offering for employee bonuses that are payable upon the closing of this offering, 50% of which will be paid in restricted stock units; and
- on a pro forma as adjusted basis to give effect to the events described above and (i) the sale of the securities in this offering at the public offering price of \$4.00 per share and \$0.001 per warrant, (ii) the conversion of approximately \$162,659 in aggregate principal amount of promissory notes, together with all interest accrued and unpaid thereon through the date of conversion into 40,665 shares of our common stock and warrants to acquire 20,332 shares of our common stock with the same terms as the warrants offered in this offering upon completion of this offering at the public offering price of \$4.00 per share and \$0.001 per warrant, (iii) the repayment of approximately \$596,000 in other notes payable and accrued interest from the net proceeds received in this offering and repayment of contractual obligations of approximately \$435,000 and after deducting underwriting discounts and commissions and other estimated offering expenses payable by us, and the use of the net proceeds therefrom.

You should consider this table in conjunction with our financial statements and the notes to those financial statements included elsewhere in this prospectus.

	As of July 31, 2013				
	Actual	Pro Forma	Pro Forma As Adjusted		
Short-term and long-term notes payable <sup>(1)</sup>	\$ 2,602,272	\$ 1,064,208	\$ 420,659		
Shareholders' Equity (deficiency):					
Preferred stock, \$0.001 par value; 5,000,000 shares authorized;	_				
Series B Preferred Stock; issued and outstanding 740 at July					
31, 2013. Liquidation preference of \$10,277,570, actual, and					
\$0, pro forma and pro forma, as adjusted, respectively					
Common Stock – \$0.001 par value; authorized 25,000,000	4,898	7,091	12,883		
shares, issued and outstanding 4,898,248 at July 31, 2013, \$0					
pro forma and \$0 pro forma, as adjusted, respectively					
Additional paid-in capital	64,083,331	59,703,646	80,860,513		
Promissory Note Receivable	(10,633,584)	_	_		
Deficit accumulated during the development stage	(60,181,464)	(64,250,172)	(64,618,405)		
Total shareholders' deficiency	(6,726,819)	(4,539,435)	16,254,991		
Total Capitalization	\$ (9,329,091)	\$ (5,603,643)	\$ 16,675,650		

# Notes:

(1) The amount represents the sum of the funded short- and long-term debt (including interest) from the following captions of our balance sheet: short-term convertible notes, note payable-former officer, notes payable-other and the long-term convertible note exclusive of fair value adjustment.

# MANAGEMENT'S DISCUSSION AND ANALYSIS OF FINANCIAL CONDITION AND RESULTS OF OPERATIONS

The following discussion and analysis should be read together with our financial statements and the related notes appearing elsewhere in this prospectus. This discussion contains forward-looking statements reflecting our current expectations that involve risks and uncertainties. See "Forward-Looking Statements" for a discussion of the uncertainties, risks and assumptions associated with these statements. Actual results and the timing of events could differ materially from those discussed in our forward-looking statements as a result of many factors, including those set forth under "Risk Factors" and elsewhere in this prospectus.

#### Overview

We are a clinical development stage biotechnology company with the intent to develop safe and effective immunotherapies for cancer and infectious diseases. These immunotherapies are based on a platform technology under exclusive license from Penn that utilizes live attenuated Lm bioengineered to secrete antigen/adjuvant fusion proteins. These Lm strains use a fragment of the protein listeriolysin, or LLO, fused to a tumor associated antigen, or TAA, or other antigen of interest which we refer to these as Lm-LLO immunotherapies. We believe these Lm-LLO agents redirect the potent immune response to Lm which is inherent in humans, to the TAA or antigen of interest. Lm-LLO based immunotherapies stimulate the immune system to induce antigen-specific anti-tumor immune responses involving both innate and adaptive arms of the immune system. In addition, this technology facilitates the immune response by altering the microenvironment of tumors to make them more susceptible to immune attack.

Our lead construct, ADXS-HPV, is being evaluated in four ongoing clinical trials for HPV-associated diseases as follows: recurrent cervical cancer (India), locally advanced cervical cancer (with the GOG, largely underwritten by the NCI, U.S.); head and neck cancer (underwritten by CRUK, U.K.) and anal cancer (BrUOG, U.S.). In addition, we have developed immunotherapies for prostate cancer and HER2 overexpressing cancers (such as breast, gastric and other cancers in humans and osteosarcoma in canines). Over fifteen distinct constructs are in various stages of development, developed directly by us and through strategic collaborations with recognized centers of excellence.

We have no customers. Since our inception in 2002, we have focused our development efforts on understanding our technology and establishing a drug development pipeline that incorporates this technology into therapeutic immunotherapies, currently those targeting HPV-associated diseases (cervical cancer, head and neck cancer and anal cancer), prostate cancer, and HER2 overexpressing cancers. Although no immunotherapies have been commercialized to date, research and development and investment continues to be placed behind the pipeline and the advancement of this technology. Pipeline development and the further exploration of the technology for advancement entail risk and expense. We anticipate that our ongoing operational costs will increase significantly as we continue conducting our clinical development program.

If we fail to raise a significant amount of capital, we may need to significantly curtail operations or cease operations in the near future. Any sale of our common stock or issuance of rights to acquire our common stock below \$3.16 per share (as may be further adjusted) with respect to certain of our outstanding debt instruments or \$15.11 per share (as may be further adjusted) with respect to certain of our outstanding warrants will trigger a significant dilution due to the anti-dilution protection provisions contained therein.

We have sustained losses from operations in each fiscal year since our inception, and we expect these losses to continue for the indefinite future, due to the substantial investment in research and development. As of July 31, 2013 and October 31, 2012, we had an accumulated deficit of \$60,181,464 and \$47,601,427, respectively and shareholders' deficiency of \$6,726,819 and \$5,962,724, respectively. Our research and development costs decreased from approximately \$8.1 million for the year ended October 31, 2011 to approximately \$6.6 million for the year ended October 31, 2012. Research and development expenses decreased by approximately \$1,348,000 to approximately \$4,412,000 for the nine months ended July 31, 2013 as compared with approximately \$5,760,000 for the nine months ended July 31, 2012. Our projected annual staff, overhead, laboratory and nonclinical expenses are estimated to be approximately \$4.1 million for the current fiscal year ended October 31, 2013. We expect to incur significant additional costs. The timing and estimated costs of these projects are difficult to predict. We may attempt to accelerate the timing of the required financing and, conversely, if the trial or trials are not successful we may slow our spending and defer

the timing of additional financing. While we will attempt to attract a corporate partnership and grants, we have not assumed the receipt of any additional financial resources in our cash planning.

To date, we have outsourced many functions of drug development including manufacturing and clinical trial management. Accordingly, the expenses of these outsourced services account for a significant amount of our accumulated loss. We cannot predict when, if ever, any of our immunotherapies will become commercially viable or approved by the U.S. Food and Drug Administration, or FDA. We expect to spend substantial additional sums on the continued research and development of proprietary products and technologies, including conducting clinical trials for our immunotherapies, with no certainty that our immunotherapies will become commercially viable or profitable as a result of these expenditures.

#### **Results of Operations**

# Three Months Ended July 31, 2013 Compared to Three Months Ended July 31, 2012

#### Revenue

We did not record any revenue for the three months ended July 31, 2013 and 2012.

# Research and Development Expenses

Research and development expenses decreased by approximately \$1,3000 to approximately \$1,320,000 for the three months ended July 31, 2013 as compared with approximately \$1,331,000 for the same period a year ago. This is primarily attributable to decreased clinical trial expenses due to the near completion of dosing patients in our India trial and less clinical trial activity as compared to the same period a year ago. In addition, overall compensation decreased in the current period resulting from fewer employees when compared with the same period a year ago. These decreases were offset by increases in consulting expenses as well as expenses related to our numerous collaboration agreements.

We anticipate a significant increase in research and development expenses as a result of our intended expanded development and commercialization efforts primarily related to clinical trials and product development. In addition, we expect to incur expenses in the development of strategic and other relationships required to license, manufacture and distribute our product candidates when they are approved.

### General and Administrative Expenses

General and administrative expenses decreased by approximately \$518,000 to approximately \$1,734,000 for the three months ended July 31, 2013 as compared with approximately \$2,252,000 for the same period a year ago. This was primarily due to a decrease in expense related to an one-time settlement expense taken in the period a year ago related to the Numoda-Socius transaction that was not repeated in the current period This decrease was slightly offset by increases in consulting and other professional fees in the current period as compared to the same period a year ago.

# Interest Expense

For the three months ended July 31, 2013, interest expense decreased significantly to approximately \$143,000 from \$1,045,000 in the same period a year ago, which decrease is largely a result of the May 2012 exchange of approximately \$4.5 million aggregate principal value of convertible promissory notes for shares of our common stock and warrants and the conversion of approximately \$1.8 million aggregate principal value of various convertible promissory notes into shares of our common stock during 2012 and 2013. In addition, in the period a year ago, we recorded interest expense of approximately \$500,000 related the issuance of shares to JMJ Financial under a Settlement Agreement, resulting in noncash expense from the recognition of a beneficial conversion feature.

# Other Income/(Expense)

Other expense was approximately \$17,400 for the three months ended July 31, 2013 compared with other income of approximately \$25,400 in the period a year ago as a result of unfavorable and favorable changes in foreign exchange rates relating to transactions with certain vendors, respectively.

(Loss) Gain on Note Retirement and Accounts Payable

For the three months ended July 31 2013, we recorded non-cash income of approximately \$1,700 primarily resulting from the settlement of outstanding payables with shares of our common stock, at a discount.

For the three months ended July 31, 2012, we recorded a charge to income of approximately \$932,000 primarily resulting from entering into exchange agreements with convertible note holders in which these investors exchanged convertible promissory notes in the aggregate principal amount of approximately \$4.5 million for (i) an aggregate of approximately 418,000 shares of our common stock and (ii) warrants to purchase up to approximately 46,000 shares of our common stock at an exercise price of \$18.75. These charges were partially offset by noncash income resulting from the issuance of 120,000 shares in payment of \$2.25 million of trade accounts payable under a stock purchase agreement and the July warrant exchanges.

### Changes in Fair Values

For the three months ended July 31, 2013, we recorded non-cash income from changes in the fair value of approximately \$1.6 million. Approximately \$1.8 million of non-cash income resulted from a decrease in the fair value of each liability warrant due to a decrease in our share price from \$8.31, at April 30, 2013 to \$3.50 at July 31, 2013 in addition to a decrease in overall volatility used in calculating the fair value of each liability warrant. This was slightly offset by non-cash expenses related to the mark-to-market of convertible notes, accounted for under Fair Value accounting.

For the three months ended July 31, 2012, we recorded income from changes in the fair value of the warrant liability and embedded derivative liability of approximately \$2.4 million primarily resulting from a decrease in the fair value of each liability warrant primarily due to a decrease in our share price from \$16.25, at April 30, 2012 to \$8.75, at July 31, 2012.

Potential future increases or decreases in our stock price will result in increased or decreased warrant and embedded derivative liabilities, respectively, on our balance sheet and therefore increased or decreased expenses being recognized in our statement of operations in future periods.

# Nine Months Ended July 31, 2013 Compared to Nine Months Ended July 31, 2012

# Revenue

We did not record any revenue for the nine months ended July 31, 2013 and 2012.

# Research and Development Expenses

Research and development expenses decreased by approximately \$1,348,000 to approximately \$4,412,000 for the nine months ended July 31, 2013 as compared with approximately \$5,760,000 for the same period a year ago. This is primarily attributable to decreased clinical trial expenses due to the near completion of dosing patients in our India trial and less clinical trial activity as compared with the same period a year ago. This was slightly offset by an increase in overall compensation in the current period primarily resulting from higher stock-based compensation for options granted to employees as compared with the same period a year ago.

We anticipate a significant increase in research and development expenses as a result of our intended expanded development and commercialization efforts primarily related to clinical trials and product development. In addition, we expect to incur expenses in the development of strategic and other relationships required to license manufacture and distribute our product candidates when they are approved.

# General and Administrative Expenses

General and administrative expenses increased by approximately \$2,003,000 to approximately \$6,300,000 for the nine months ended July 31, 2013 as compared with approximately \$4,297,000 for the same period a year ago. This was primarily due to higher stock-based compensation expense for options and shares granted to employees and directors as compared to the same year period a year ago as well as severance costs related to a former employee. In addition, a portion of the increase is attributable to increased legal and consulting fees in the current period as compared to the prior year period.

#### Interest Expense

For the nine months ended July 31, 2013, interest expense decreased significantly to approximately \$600,000 from \$4,242,000 in the same period a year ago, which decrease is largely a result of the significant reduction in overall debt. These reductions included the May 2012 exchange of approximately \$4.5 million aggregate principal value of convertible promissory notes for shares of our common stock and warrants and the conversion of approximately \$1.8 million aggregate principal value of various convertible promissory notes into shares of our common stock during 2012 and 2013. In addition, in the period a year ago, we recorded interest expense of approximately \$500,000 related the issuance of shares to JMJ Financial under a previously disclosed Settlement Agreement, resulting in non-cash expense from the recognition of a beneficial conversion feature. This decrease was slightly offset by approximately \$157,000 in non-cash interest expense recorded in the current period related to the issuance of 28,000 shares of our common stock (Commitment Fee Shares) under the Hanover Purchase Agreement.

# Other Income/(Expense)

Other expense was approximately \$15,926 for the nine months ended July 31, 2013 as a result of approximately \$5,100 in interest income from payments made to us under the terms of a convertible promissory note, more than offset by expense of approximately \$21,077 related to unfavorable changes in foreign exchange rates relating to transactions with certain vendors.

Other income was approximately \$26,000 for the nine months ended July 31, 2012 as compared with other expense of approximately \$49,000 in the same period a year ago as a result of favorable changes in foreign exchange rates relating to transactions with certain vendors.

# (Loss) Gain on Note Retirement and Accounts Payable

For the nine months ended July 31, 2013, we recorded non-cash income of approximately \$349,000 primarily resulting from the settlement of outstanding payables with shares of our common stock or at a discount. This income was partially offset by charges incurred related to the conversion of notes into shares of our common stock by investors.

For the nine months ended July 31, 2012, we recorded a charge to income of approximately \$2,173,000 primarily resulting from entering into exchange agreements with May, October and December 2011 investors in which these investors exchanged convertible promissory notes in the aggregate principal amount of approximately \$4.5 million for (i) an aggregate of approximately 418,000 shares of our common stock and (ii) warrants to purchase up to approximately 46,000 shares of common stock at an exercise price of \$18.75 per share. In addition, the Company recognized noncash expense resulting from the conversion of promissory notes, by investors, during the nine months ended July 31, 2012. These expenses were partially offset by noncash income resulting from the issuance of shares to Numoda under a stock purchase agreement and the July 2012 warrant exchanges.

# Changes in Fair Values

For the nine months ended July 31, 2013, we recorded non-cash expense of approximately \$2.3 million. This was primarily the result of non-cash expense of approximately \$1.2 million from the mark-to-market of our convertible promissory notes, accounted for under fair value accounting. In addition, we recorded non-cash expense of approximately \$1.1 million from changes in the fair value of the warrant liability resulting from an increase in the fair value of each liability warrant due to an increase in our share price from \$5.63 at October 31, 2012 to \$9.00 at January 31, 2013 in addition to a larger range of share prices used in the calculation of the BSM Model volatility input and the number of outstanding liability warrants increasing during the current period compared to the same period a year ago.

For the nine months ended July 31, 2012, we recorded income from changes in the fair value of the warrant liability and embedded derivative liability of approximately \$6.0 million primarily resulting from a decrease in the fair value of each liability warrant due primarily to a decrease in our share price from \$18.75 at October 31, 2010 to \$8.75 at July 31, 2012. In addition, there was a decrease in the fair value of each liability warrant due to a smaller range of share prices used in the calculation of the BSM Model volatility input.

Potential future increases or decreases in our stock price will result in increased or decreased warrant and embedded derivative liabilities, respectively, on our balance sheet and therefore increased or decreased expenses being recognized in our statement of operations in future periods.

# Income Tax Benefit

We may be eligible, from time to time, to receive cash from the sale of our NOLs under the State of New Jersey NOL Transfer Program. In the nine months ended July 31, 2013, we received a net cash amount of approximately \$725,000 from the sale of our state NOLs and research & development tax credits for the periods ended October 31, 2010 and 2011.

In the nine months ended July 31, 2012, we received a net cash amount of \$346,787 from the sale of our state NOLs for the periods through October 31, 2010.

# Fiscal Year 2012 Compared to Fiscal Year 2011

#### Revenue

We recorded no revenue for the years ended October 31, 2012 and October 31, 2011.

# Research and Development Expenses

Research and development expenses decreased by approximately \$1,433,000 to approximately \$6,646,000 for the fiscal year ended October 31, 2012 as compared with approximately \$8,079,000 for the same period a year ago. This is primarily attributable to clinical trial expenses, which decreased in the current year resulting from lower manufacturing costs due to the near completion of dosing patients in our India trial and less clinical trial activity. These decreases were slightly offset by an increase in expenses related to the initiation of preclinical trial studies in other cancer indications.

We anticipate a significant increase in research and development expenses as a result of expanded development and commercialization efforts primarily related to clinical trials and product development. In addition, expenses will be incurred in the development of strategic and other relationships required to license manufacture and distribute our product candidates.

# General and Administrative Expenses

General and administrative expenses increased by approximately \$749,000 or 15%, to approximately \$5,689,000 for the fiscal year ended October 31, 2012 as compared with approximately \$4,940,000 for the same period a year ago. This was primarily the result of noncash expenses related to the issuance of shares of our common stock under various agreements entered into in the current period as well as an increase in stock-based compensation related to the issuance of additional options to employees, consultants and directors. In addition, we incurred penalties and fees resulting from the late filing of certain registration statements related to our various capital raises. These increases were slightly offset by lower in legal and consulting costs in the current period when compared with the same period a year ago.

# Interest Expense

In the fiscal year ended October 31, 2012, interest expense decreased by approximately \$162,000 to approximately \$4,537,000 from approximately \$4,699,000 for the fiscal year ended October 31, 2011. We recorded less interest expense in the current period primarily resulting from the significant reduction in overall debt including the \$4.5 million aggregate principal value of convertible promissory notes exchanged for shares of our common stock and warrants in May, 2012 and approximately \$4.3 million aggregate principal value of various convertible promissory notes converted during 2012. These decreases were somewhat offset by additional interest expense related to the issuance of convertible promissory notes in the aggregate principal amount of approximately \$3.2 million during the current period. Additionally, certain common shares issued to an investor, were recognized as a beneficial conversion feature resulting in noncash interest expense in the current period.

# Other Expense/Income

Other income was approximately \$12,000 for the fiscal year ended October 31, 2012 as a result of favorable changes in foreign exchange rates relating to transactions with certain vendors. Other expenses were approximately \$79,000 in the fiscal year ended October 31, 2011 resulting from a write-off of intangible assets and unfavorable changes in foreign exchange rates relating to transactions with certain yendors.

Gain (Loss) on Note Retirement, Warrant Exchanges and Accounts Payable

For the fiscal year ended October 31, 2012, we recorded a charge to income of approximately \$2,188,000, primarily resulting from the extinguishment of debt instruments in the aggregate amount of \$8.8 million in exchange for shares of our common stock and warrants. These losses were partially offset by noncash gains resulting from the issuance of shares to Numoda in payment of a trade payable under a stock purchase agreement.

For the fiscal year ended October 31, 2011, we recorded income of approximately \$462,000, primarily due to the exchange by an investor of 2007 warrants that contained anti-dilution provisions, for a larger number of warrants with no anti-dilution provisions.

# Changes in Fair Values

The change in fair value of the common stock warrant liability and embedded derivative liability increased income by approximately \$6.0 million for the fiscal year ended October 31, 2012 compared to income of approximately \$9.8 million for the fiscal year ended October 31, 2011. In the current fiscal year, essentially all of the \$6.6 million resulted from a decrease in the Black-Scholes value of each liability warrant due primarily to a decrease in our share price from \$17.50 at October 31, 2011 to \$5.63, at October 31, 2012. In addition, there was a decrease in the Black-Scholes value of each liability warrant due to a smaller range of share prices used in the calculation of the Black-Scholes-Merton Model volatility input.

For the fiscal year ended October 31, 2011, we recorded income as the fair value of its warrant and embedded derivative liability decreased primarily due to declines in the underlying stock price (and therefore decreases in the corresponding warrant liability and embedded derivative liability) from share prices as high as \$26.25, at April 30, 2011, to share prices as low as \$17.50 at October 31, 2011. In addition, the number of warrants increased in the current fiscal year, increasing the income recorded due to changes in fair value from decreases in the underlying stock price.

Potential future increases or decreases in our stock price will result in increased or decreased warrant and embedded derivative liabilities, respectively, on our balance sheet and therefore increased expenses being recognized in our statement of operations in future periods.

# Income Tax Benefit

In the fiscal year ended October 31, 2012, we recorded an income tax benefit of approximately \$347,000 in income, due to the receipt of a net operating losses tax credit from the State of New Jersey tax program compared to approximately \$379,000 in net operating losses tax credits received from the State of New Jersey tax program in the year ended October 31, 2011. In December 2012, we received notification that we will receive a net cash amount of approximately \$725,000 from the sale of our net operating losses and research and development tax credits for the years ended October 31, 2010 and 2011. We received this amount in January 2013.

# **Liquidity and Capital Resources**

Since our inception through July 31, 2013, we have reported accumulated net losses of approximately \$60.1 million and recurring negative cash flows from operations. We anticipate that we will continue to generate significant losses from operations for the foreseeable future.

Our limited capital resources and operations to date have been funded primarily with the proceeds from public, private equity and debt financings, NOL tax sales and income earned on investments and grants. We have sustained losses from operations in each fiscal year since our inception, and we expect losses to continue for the indefinite future, due to the substantial investment in research and development. As of July 31, 2013 and October 31, 2012, we had an accumulated deficit of \$60,181,464 and \$47,601,427, respectively and stockholders' deficiency of \$6,726,819 and \$5,962,724, respectively.

We do not have adequate cash on hand to cover our anticipated expenses for the next 12 months. If we fail to raise a significant amount of capital, we may need to significantly curtail or cease operations in the near future. These conditions have raised substantial doubt about our ability to continue as a going concern.

Although we are working diligently to raise funds, including through this offering, no assurances can be provided that we will have sufficient cash and credit to sustain operations or that we will be successful in obtaining additional funding.

#### Discussion of Cash Flows

Cash used in operating activities, for the nine months ended July 31, 2013, was approximately \$4.9 million resulting primarily from spending associated with our clinical trial programs and general & administrative spending. For the year ended October 31, 2012, cash used in operating activities was approximately \$4.6 million, resulting from research and development spending of approximately \$3.2 million. General and administrative spending on day-to-day operations was approximately \$1.4 million.

Cash used in investing activities, for the nine months ended July 31, 2013, was approximately \$201,000 resulting primarily from legal spending in support of our patents. For the year ended October 31, 2012, cash used in investing activities was approximately \$397,000 resulting from legal cost spending in support of our intangible assets (patents) and costs paid to Penn for patents.

Cash provided by financing activities, for the nine months ended July 31, 2013, was approximately \$5.1 million, primarily consisting of net proceeds received from the sale of convertible promissory notes (\$2.0 million), the sale of our common stock primarily from the use of the Hanover Equity Enhancement Program (\$3.0 million) and the exercise of warrants resulting in proceeds of approximately \$94,000. For the year ended October 31, 2012, cash provided by financing activities was approximately \$3.9 million, primarily consisting of net proceeds received from the sale of convertible promissory notes (\$3.5 million) and the exercise of warrants (\$0.4 million).

For the nine months ended July 31, 2013, we issued to certain accredited investors (including JMJ Financial, as described above) convertible promissory notes in the aggregate principal amount of approximately \$2,138,277 for an aggregate net purchase price of approximately \$2,110,500. These convertible promissory notes were issued with either original issue discounts ranging from 15% to 25% or are interest-bearing and are convertible into shares of our common stock. Some of these convertible promissory notes were issued along with warrants. These convertible promissory notes mature between January and December of 2014. In addition, during the nine months ended July 31, 2013, Mr. Moore loaned us \$11,200 under the Moore Notes.

For the year ended October 31, 2012, we issued to certain accredited investors convertible promissory notes in the aggregate principal amount of approximately \$3,670,000 for an aggregate net purchase price of approximately \$3.1 million. These convertible promissory notes were issued with either original issue discounts ranging from 15% to 25% or are interest-bearing and are convertible into shares of our common stock. Some of these convertible promissory notes were issued along with warrants. These convertible promissory notes mature between January and June of 2013.

During the nine months ended July 31, 2013, we issued 17,657 shares of our common stock, to accredited investors, at a price per share of \$4.375, resulting in total net proceeds of \$77,250.

On October 26, 2012, we entered into a Common Stock Purchase Agreement with Hanover Holdings that is sometimes referred to as a committed equity line financing facility, which requires Hanover to purchase up to \$10.0 million of shares of our common stock over the 24-month term following the date of effectiveness of the resale registration statement which was December 12, 2012. During the nine months ended July 31, 2013, we issued 348,724 shares of our common stock to Hanover in connection with the settlement of drawdowns pursuant to the Hanover Purchase Agreement, at prices ranging from approximately \$3.32 to \$7.48 per share. The per share price for such shares was established under the terms of the Hanover Purchase Agreement. We received total net proceeds of approximately \$2,934,624 in connection with these drawdowns.

For the year ended October 31, 2012, we received proceeds of approximately \$412,000 resulting from the exercise of approximately 21,960 warrants at an exercise price of \$18.75.

For the year ended October 31, 2012, we repaid a total of approximately \$88,000 in principal value of convertible promissory notes.

# **Off-Balance Sheet Arrangements**

As of July 31, 2013 and October 31, 2012, respectively, we had no off-balance sheet arrangements.

# **Recent Financing Activities**

**Debt Conversion Agreements** 

In September and October 2013, we entered into agreements with certain holders of our outstanding indebtedness to amend the terms of their existing arrangements and provide for repayment thereof or conversion into our securities as follows:

- *Moore Notes*. On September 26, 2013, we entered into a debt conversion agreement with Thomas A Moore, a Director of our company and our former Chief Executive Officer, with respect to the repayment and partial conversion of amounts owed to Mr. Moore under outstanding promissory notes issued pursuant to that certain Note Purchase Agreement dated September 22, 2008, as amended from time to time. We refer to these outstanding notes as the Moore Notes. As provided in the agreement, following the closing of this offering: (a) we will pay Mr. Moore \$100,000 in cash as partial repayment of the Moore Notes, (b) one-half of the remaining balance (approximately \$162,659) will automatically convert at the closing of the this offering into the securities being offered and sold in this offering at a conversion price equal to the public offer price, and (c) within three months of the closing of any such financing, we will pay Mr. Moore in cash the then remaining outstanding balance under the Moore Notes (after taking into account the \$100,000 payment and automatic conversion in our securities). Following the cash payments and partial conversion into our securities, there will no longer be any outstanding balances under the Moore Notes and we will no longer have any obligations under the Moore Notes. Securities received by Mr. Moore upon conversion will be restricted securities and subject to customary lock-up restrictions.
- Redwood Bridge Notes. On September 27, 2013, we entered into an exchange agreement with Redwood Management, LLC, with respect to the conversion of amounts owed to Redwood under that certain convertible promissory note with an aggregate principal amount of \$277,778 issued to Redwood in June 2013 in a bridge financing. We agreed to issue 125,000 restricted shares of our common stock to Redwood, in exchange for the convertible promissory note. Accordingly, we no longer have any outstanding obligations to Redwood under these bridge financing notes.
- *Iliad.* On October 10, 2013, we entered into an exchange and settlement agreement with Iliad Research and Trading, or Iliad, regarding the warrant issued to Tonaquint in December 2012 and subsequently transferred to Iliad. Under the agreement, we agreed to issue Iliad an aggregate of 314,252 shares of our common stock in exchange for the warrant, which we cancelled. At or prior to closing (which must occur no later than October 15, 2013), we will issue 86,283 of these shares to Iliad and instruct our transfer agent to reserve the remaining shares for issuance to Iliad, which shares will be issued at such time as Iliad would not be considered the beneficial owner of more than 4.99% of our outstanding shares of common stock. Iliad agreed that it would not sell any of such shares beginning from the date of effectiveness of the registration statement for a public offering of the sale of our common stock for gross proceeds of at least \$15,000,000 until three months thereafter. In addition, so long as we close such financing by October 31, 2013, Iliad agreed to limit its sales of such shares, including shares received upon conversion of the last outstanding principal amount under the convertible promissory notes we issued to Tonaquint in December 2012, to no more than the higher of (i) 10% of our daily trading volume in any specific trading day, or (ii) 5% of our weekly trading volume in any given week. In addition, as of the date hereof, all of the outstanding principal amount under the convertible promissory notes we issued to Tonaquint in December 2012 have been converted into shares of our common stock. Accordingly, such notes are no longer issued and outstanding. Iliad also agreed to waive any piggy-back registration rights it may have had in connection with this offering.
- *JMJ Financial*. On October 16, 2013, we entered into an accelerated conversion and note termination agreement with JMJ Financial whereby it agreed to exchange all of its outstanding convertible promissory notes (which had an aggregate principal amount of approximately

\$1,167,000), plus fees of approximately \$400,000 for accelerated conversion, note termination and a lock-up, for an aggregate of 783,333 restricted shares of our common stock. JMJ Financial also agreed to certain lock-up restrictions with respect to such shares. Accordingly, JMJ Financial agreed not to sell any of such shares until 60 days after the date of the agreement, following which, until 90 days after the date of the agreement, it agreed to limit the number of such shares it sells on any day to 10% of the trading volume on such day. JMJ Financial also agreed not to engage in any short sales of our common stock at any time. The closing of the exchange is to occur within three business days of the closing of this offering, and is conditioned upon a number of items relating to this offering, all of which we believe will be met upon the closing of this offering.

# Series B Preferred Redemption

On September 26, 2013, we entered into a Notice of Redemption and Settlement Agreement with Optimus Capital Partners, LLC, a Delaware limited liability company, dba Optimus Life Sciences Capital Partners, LLC, Optimus CG II, Ltd., a Cayman Islands exempted Company and Socius CG II, Ltd., a Bermuda exempted Company, pursuant to which we agreed to redeem our outstanding shares of Series B Preferred Stock. Pursuant to the agreement, we agreed to cancel an outstanding receivable in the amount of \$10,633,584 as of the date of the agreement as payment in full of the redemption payment due under the terms of the Series B Preferred Stock and agreed to issue 33,750 shares of our common stock to settle a disagreement regarding the calculation of the settlement amount under a July 2012 Order and Stipulation. In connection with the redemption, we agreed to cancel the outstanding warrant held by Optimus. Accordingly, following such redemption, there are no longer any shares of our Series B Preferred Stock issued and outstanding.

# JMJ September 2013 Note

On September 4, 2013, we entered into a securities purchase agreement with JMJ Financial pursuant to which we issued JMJ Financial, in a private placement, an \$800,000 convertible promissory note and 19,231 restricted shares of our common stock as a \$50,000 origination fee for the note. The securities agreement provides that we will "true up" JMJ Financial by issuing additional shares of our common stock if JMJ Financial does not receive at least \$50,000 of net proceeds from the sale of such shares of common stock when, and if, it disposes of such shares.

The face amount of the note reflects an aggregate principal amount of \$800,000 for total consideration of \$720,000 (or a 10% original issue discount). However, JMJ Financial has only paid us \$500,000 in cash as consideration for the note to date. JMJ Financial has no obligation to lend us the remaining \$220,000 of available consideration under the note and may never do so. We have no obligation to pay JMJ Financial any amounts on the unfunded portion of the note. We may not prepay any portion of the note without JMJ Financial's consent.

The convertible promissory note matures September 4, 2014 and, in addition to the 10% original issue discount, provides for payment of a one time interest charge of 5% on funded amounts. The convertible promissory note is convertible at any time, in whole or in part, at JMJ Financial's option into shares of our common stock at the lesser of \$2.65 or 70% of the average of the lowest two closing prices in the 20-day pricing period preceding a conversion. However, at no time will JMJ Financial be entitled to convert any portion of the note to the extent that after such conversion, JMJ Financial (together with its affiliates) would beneficially own more than 4.99% of our outstanding shares common stock as of such date. We agreed to reserve at least 2,000,000 shares of our common stock for conversion of the note. The note also provides for penalties and rescission rights if we do not deliver shares of our common stock upon conversion within the required timeframes.

The convertible promissory note includes customary event of default provisions, and provides for a default rate of the lesser of 18% or the maximum permitted by law. Upon the occurrence of an event of default, the lender may require us to pay in cash the "Mandatory Default Amount," which is defined in the note to mean the greater of (i) the outstanding principal amount of the note plus all interest, liquidated damages and other amounts owing under the note, divided by the conversion price on the date payment of such amount is demanded or paid in full, whichever is lower, multipled by the volume-weighted-average price, or VWAP, on the date payment of such amount is demanded or paid in full, whichever has a higher

VWAP, or (ii) 150% of the outstanding principal amount of the note plus 100% of all interest, liquidated damages and other amounts owing under the note.

If we complete a public offering of \$5,000,000 or more, JMJ Financial had the right, at its election, to require us to repay the note, in whole or in part, an amount equal to 125% of the sum of the funded principal amount being repaid plus all accrued and unpaid interest liquidated damages, fees, and other amounts due on such principal amount. Accordingly, JMJ Financial had the right to require repayment from the proceeds from this offering. On October 16, 2013, we entered into an accelerated conversion and note termination agreement with JMJ Financial whereby it agreed to exchange all of its outstanding convertible promissory notes (which had an aggregate principal amount of approximately \$1,167,000), plus fees of approximately \$400,000 for accelerated conversion, note termination and a lock-up, for an aggregate of 783,333 restricted shares of our common stock. See "— Debt Conversions — JMJ Financial" above.

#### Yenson Investment

On August 28, 2013, we entered into a Securities Purchase Agreement with Yenson, pursuant to which we issued Yenson 45,353 shares of our common stock and a 3-year warrant to acquire 22,161 shares of our common stock at an exercise price of \$2.76 per share for \$100,000 in cash.

Sale of Notes Collateralized by Sale of NOLs and R&D Tax Credits

On August 20, 2013, in a private placement pursuant to a note purchase agreement, we issued an accredited investor a secured convertible promissory note in the aggregate principal amount of \$108,000, for a purchase price of \$100,000. On September 18, 2013, we borrowed an additional \$150,000 from this accredited investor and amended and restated the terms of the August note and issued this investor 12,000 shares of our common stock. As amended and restated, this note has an aggregate principal amount of \$258,000, bears interest at a rate of 20% per annum and is due February 21, 2014, nine months after its original issuance date. To secure prompt payment under the note, we granted the holder a continuing security interest in all net proceeds we receive up to the aggregate amount of \$258,000 plus accrued interest from the sale of our net operating loss and or research and development tax credits through the New Jersey Economic Development Program (described below). We may prepay the note at any time, however, if we pay the note prior to receiving the proceeds from such sales through the New Jersey Economic Development Program, we agreed to pay the sum of \$295,200.

# Fourth Asher Financing

On July 12, 2013, in a private placement pursuant to a note purchase agreement, we issued Asher Enterprises, Inc., or Asher, a convertible promissory note in the aggregate principal amount of \$103,500, for a purchase price of \$100,000. This note bears interest at a rate of 8%, which interest accrues, but does not become payable until maturity or acceleration of the principal of the note. This note is convertible into shares of our common stock at a conversion price equal to 65% of the arithmetic average of the five lowest closing trading prices for shares of our common stock during the 10 trading day period ending on the latest complete trading day prior to the applicable conversion date. This note matures on April 16, 2014, nine months from its issuance date. We intend to exercise our right to repay this note and expect to use a portion of the proceeds from this offering to pay this outstanding note in full. See "Use of Proceeds."

# Redwood Bridge

On June 21, 2013, we entered into a bridge financing arrangement with Redwood Management, LLC, or Redwood. Accordingly, on June 21, 2013, we entered into a Securities Purchase Agreement with Redwood providing for the issuance and sale of up to \$555,556 of aggregate principal amount of 5% convertible debentures, or the Bridge Notes, to Redwood, and we issued Redwood Bridge Notes with a stated principal amount of \$277,778 for total consideration of \$250,000 in cash (representing a 10% original issue discount). On September 27, 2013, Redwood agreed to exchange the Bridge Notes for 125,000 restricted shares of our common stock as described above under "— Debt Conversion Agreements." Accordingly, these notes are no longer outstanding. For additional information regarding the terms of these Bridge Notes, see note 5 to our interim unaudited financial statements included elsewhere in this prospectus.

#### JMJ April 2013 Note

On April 26, 2013, in a private placement, we issued JMJ Financial a convertible promissory note. The face amount of the note reflects an aggregate principal amount of \$800,000 for total consideration of \$720,000 (or a 10% original issue discount). As of April 26, 2013, we had only borrowed \$425,000 from JMJ Financial under this convertible promissory note. JMJ Financial paid us \$300,000 in cash and exchanged a promissory note with an aggregate principal amount of \$125,000 that we issued to JMJ Financial on December 26, 2012 as consideration for the note. On each of June 27, 2013 and August 14, 2013, we borrowed an additional \$100,000 under this convertible promissory note for which JMJ Financial paid us in cash. JMJ Financial has no obligation to lend us the remaining \$95,000 of available principal amount under the note and may never do so. We have no obligation to pay JMJ Financial any amounts on the unfunded portion of the note. We may not prepay any portion of the note without JMJ Financial's consent.

The convertible promissory note matures April 26, 2014 and, in addition to the 10% original issue discount, provides for payment of a one time interest charge of 5% on funded amounts. The convertible promissory note is convertible at any time, in whole or in part, at JMJ Financial's option into shares of our common stock at the lesser of \$8.75 or 70% of the average of the lowest two closing prices in the 20-day pricing period preceding a conversion. However, at no time will JMJ Financial be entitled to convert any portion of the note to the extent that after such conversion, JMJ Financial (together with its affiliates) would beneficially own more than 4.99% of our outstanding shares common stock as of such date. We agreed to reserve at least 160,000 shares of our common stock for conversion of the note. The note also provides for penalties and rescission rights if we do not deliver shares of our common stock upon conversion with the require timeframes.

The convertible promissory note includes customary event of default provisions, and provides for a default rate of the lesser of 18% or the maximum permitted by law. Upon the occurrence of an event of default, the lender may require us to pay in cash an amount equal to the "Mandatory Default Amount" which is defined in the note to mean the greater of (i) the outstanding principal amount of the note plus all interest, liquidated damages and other amounts owing under the note, divided by the conversion price on the date payment of such amount is demanded or paid in full, whichever is lower, multiplied by the volume-weighted-average price, or VWAP, on the date payment of such amount is demanded or paid in full, whichever has a higher VWAP, or (ii) 150% of the outstanding principal amount of the note plus 100% of all interest, liquidated damages and other amounts owing under the note.

We also granted JMJ Financial the right, at its election, to participate in the next public offering of our securities by exchanging, in whole or in part, the funded portion of this note for a subscription to such public offering in an amount equal to 125% of the sum of the funded portion of the principal amount of being exchanged plus all accrued and unpaid interest, liquidated damages, fees, and other amounts due on such exchanged principal amount. However, in September 2013, JMJ Financial agreed to amend the April 2013 note to remove this right. If we complete a public offering of \$10,000,000 or more, JMJ Financial has the right, at its election, to require us to repay the note, in whole or in part, in an amount equal to 125% of the sum of the funded principal amount being repaid plus all accrued and unpaid interest liquidated damages, fees, and other amounts due on such principal amount. In September 2013, we agreed to lower this threshold to \$5,000,000 in connection with sale of the new convertible promissory note to JMJ Financial. Accordingly, JMJ Financial had the right to require repayment from the proceeds from this offering. On October 16, 2013, we entered into an accelerated conversion and note termination agreement with JMJ Financial whereby it agreed to exchange all of its outstanding convertible promissory notes (which had an aggregate principal amount of approximately \$1,167,000), plus fees of approximately \$400,000 for accelerated conversion, note termination and a lock-up, for an aggregate of 783,333 restricted shares of our common stock. See "— Debt Conversions — JMJ Financial" above.

New Jersey Economic Development Authority

On December 13, 2012 we announced that we had received preliminary approval for \$796,913 from the sale of certain net operating loss carryovers from prior years through the Technology Business Tax Certificate

Transfer Program sponsored by the New Jersey Economic Development Authority (NJEDA). On January 24, 2013, we received approximately \$725,192 after sales commission and other expenses in this non-dilutive funding.

#### Tonaquint Note

On December 13, 2012, we entered into a securities purchase agreement with Tonaquint, Inc. pursuant to which we issued Tonaquint a convertible promissory note for the initial principal amount of \$890,000 (which we refer to as the Tonaquint Note) in exchange for (i) \$400,000 in cash and (ii) two \$200,000 secured mortgage notes from Tonaquint. We also entered into a security agreement with Tonaquint dated the same date that gave Tonaquint a security interest in the two mortgage notes and issued Tonaquint a 5-year warrant to purchase that number of shares equal to \$667,500 (75% of the principal amount under the note) divided by market price (as defined in the warrant agreement) as described below. The mortgage notes issued to us by Tonaquint bore interest at a rate of 5% per annum and were originally due in August 2013 and October 2013, respectively, unless the Tonaquint Note matured prior to such time or if certain payment conditions had not been met as of such dates. However, in March 2013, Tonaquint made accelerated payments (including interest income) of \$202,493 and \$202,657 to us under the mortgage notes and these mortgage notes are no longer outstanding. Accordingly, the security agreement was also terminated at such time.

The Tonaquint Note reflected an original issue discount of \$80,000 plus \$10,000 of carried transaction expense that, bore interest at a rate of 8% per annum and matured 26 months after its issue date. The Tonaquint Note could be converted at any time, from time to time, at the option of the holder, in whole or in part. The original conversion price was \$20.00 per share, however, this was adjusted down due to the issuance of shares of our common stock or other securities convertible into or exchangeable for shares of our common stock below that price. As of the date hereof, all of the outstanding principal amount under the Tonaquint Note has been converted into shares of our common stock. Accordingly, the Tonaquint Note is no longer issued and outstanding.

We also issued Tonaquint a warrant to purchase that number of shares equal to \$667,500 (75% of the principal amount under the note) divided by market price (as defined in the warrant agreement) on the December 13, 2013 issue date, which expires December 31, 2018 (the last calendar day of the month that is 5-years from the issue date) and provides for a variable exercise price per share. On October 10, 2013, we entered into an exchange and settlement agreement with Iliad Research and Trading, or Iliad, regarding this warrant, which was subsequently transferred to Iliad. See "— Debt Conversion Agreements" above. Accordingly, this warrant has been cancelled and is no longer outstanding. For additional information regarding the Tonaquint transaction, see Note 8 to our unaudited interim financial statements appearing elsewhere in this prospectus.

# Private Placements of Convertible Notes to Hanover

On December 6, 2012, in a private placement pursuant to a note purchase agreement, we issued Hanover Holdings I, LLC, or Hanover, a convertible promissory note in the aggregate principal amount of \$100,000 for a purchase price of \$100,000, which we refer to as the Hanover December 2012 Note. The Hanover December 2012 Note bears interest at a rate of 12% per annum, which interest accrues, but does not become payable until maturity or acceleration of the principal of such Hanover December 2012 Note. The Hanover December 2012 Note is convertible into shares of our common stock at a conversion price of \$3.75 per share. On June 11, 2013, the Hanover December 2012 Note was converted into 26,667 shares of our common stock at a conversion price of \$3.75. This note no longer remains outstanding. On December 5, 2012, Hanover exchanged certain other notes that had been issued to Hanover in September and October 2012 for convertible notes in the form of the Hanover December 2012 Note in all material respects (other than date of issuance, exchange date, the maturity date of May 19, 2012 solely with respect to the exchanged note issued in exchange for the prior note from September 2012 and the maturity date of June 19, 2013 solely with respect to the exchange note issued in exchange for the prior note from October 2012) that also are convertible into shares of our common stock at a conversion price of \$3.75 per share, which we refer to as the Exchanged Hanover PIPE Notes. Each of the Hanover December 2012 Notes and the Exchanged Hanover PIPE Notes are subject to limitations on conversion if after giving effect to such conversion Hanover would beneficially own more than 4.99% of our common stock.

#### **Equity Enhancement Program**

On October 26, 2012, we entered into a Common Stock Purchase Agreement with Hanover. Under the agreement, we may, subject to certain customary conditions require Hanover to purchase up to \$10.0 million of shares of our common stock over the 24-month term following the effectiveness of the resale registration statement described below. We refer to this financing arrangement (often called a committed equity line) as the Equity Enhancement Program. Over the 24-month term following the effectiveness of the resale registration statement, we generally have the right, but not the obligation, to direct Hanover to periodically purchase shares of our common stock in specific amounts under certain conditions at our sole discretion. The purchase price for such shares of common stock will be the higher of (i) the minimum price, which we refer to as the Floor Price, set forth in our notice electing to effect such issuance, which we refer to as the Draw Down Notice, and (ii) 90% of the arithmetic average of the five lowest closing sale prices of the common stock during the applicable ten trading day pricing period (or, if less, the arithmetic average of all trading days with closing sale price in excess of the Floor Price), subject to adjustment upon an alternative transaction. Each trading day with a closing sale price less than the Floor Price is excluded from the calculation of the purchase price and automatically reduces the number of trading days in the applicable pricing period.

In consideration for Hanover's execution and delivery of the purchase agreement, we issued Hanover 28,000 shares of our common stock, which we refer to as the Commitment Fee Shares. We have also agreed to issue Hanover up to 14,400 additional shares of our common stock, which we refer to as the Maintenance Fee Shares, during any full calendar quarter during the term of the purchase agreement, if no shares of our common stock have been purchased or sold because we did not deliver a draw down notice to Hanover. The number of Maintenance Fee Shares to be delivered to Hanover, from time to time, with respect to any calendar quarter, will be equal to approximately \$15,000 worth of shares of our common stock at a 10% discount to market.

As of October 16, 2013 we have received \$2,964,137 and have issued 359,224 shares of our common stock pursuant to this arrangement.

On September 27, 2013, we notified Hanover that we irrevocably commit to suspend any draw downs under the Purchase Agreement without the prior written consent of Aegis Capital Corp. for a six month period from the closing of this offering.

# **Critical Accounting Estimates**

The preparation of financial statements in accordance with GAAP accepted in the U.S. requires management to make estimates and assumptions that affect the reported amounts and related disclosures in the financial statements. Management considers an accounting estimate to be critical if:

- · it requires assumptions to be made that were uncertain at the time the estimate was made, and
- changes in the estimate of difference estimates that could have been selected could have material impact in our results of
  operations or financial condition.

While we base our estimates and judgments on our experience and on various other factors that we believe to be reasonable under the circumstances, actual results could differ from those estimates and the differences could be material. The most significant estimates impact the following transactions or account balances: stock compensation, warrant valuation, impairment of intangibles, dilution caused by anti-dilution provisions in the warrants and other agreements.

# Stock Based Compensation

We account for stock-based compensation using fair value recognition and record stock-based compensation as a charge to earnings net of the estimated impact of forfeited awards. As such, we recognize stock-based compensation cost only for those stock-based awards that are estimated to ultimately vest over their requisite service period, based on the vesting provisions of the individual grants.

The process of estimating the fair value of stock-based compensation awards and recognizing stock-based compensation cost over their requisite service period involves significant assumptions and judgments. We estimate the fair value of stock option awards on the date of grant using the Black-Scholes option-valuation model for the remaining awards, which requires that we make certain assumptions regarding: (i) the expected volatility in the market

price of our common stock; (ii) dividend yield; (iii) risk-free interest rates; and (iv) the period of time employees are expected to hold the award prior to exercise (referred to as the expected holding period). As a result, if we revise our assumptions and estimates, our stock-based compensation expense could change materially for future grants.

Stock-based compensation for directors is reflected in general and administrative expenses in the statements of operations. Stock-based compensation for employees and consultants could be reflected in research and development expenses or general and administrative expenses in the consolidated statements of operations.

# Fair Value of Financial Instruments

The carrying amounts of financial instruments, including cash, receivables, accounts payable and accrued expenses approximated fair value, as of the balance sheet date presented, because of the relatively short maturity dates on these instruments. The carrying amounts of the financing arrangements issued approximate fair value, as of the balance sheet date presented, because interest rates on these instruments approximate market interest rates after consideration of stated interest rates, anti-dilution protection and associated warrants. The estimate of fair value of such financial instruments involves the exercise of significant judgment and the use of estimates by management

# Derivative Financial instruments

We do not use derivative instruments to hedge exposures to cash flow, market or foreign currency risks. We evaluate all of our financial instruments to determine if such instruments are derivatives or contain features that qualify as embedded derivatives. For derivative financial instruments that are accounted for as liabilities, the derivative instrument is initially recorded at its fair value and is then re-valued at each reporting date, with changes in the fair value reported in the statements of operations. The determination of fair value requires the use of judgment and estimates by management. For stock-based derivative financial instruments, we used the Black-Scholes valuation model which approximated the binomial lattice options pricing model to value the derivative instruments at inception and on subsequent valuation dates. The classification of derivative instruments, including whether such instruments should be recorded as liabilities or as equity, is evaluated at the end of each reporting period. Derivative liabilities are classified in the balance sheet as current or non-current based on whether or not net-cash settlement of the instrument could be required within 12 months of the balance sheet date. The variables used in the model are projected based on our historical data, experience, and other factors. Changes in any of these variables could result in material adjustments to the expense recognized for changes in the valuation of the warrant derivative liability.

# Hybrid Financial Instruments

For certain hybrid financial instruments, we elected to apply the fair value option to account for certain instruments. We made an irrevocable election to measure such hybrid financial instruments at fair value in their entirety, with changes in fair value recognized in earnings at each balance sheet date. The election may be made on an instrument by instrument basis. The determination of fair value requires the use of judgment and estimates by management.

# Debt Discount and Amortization of Debt Discount

Debt discount represents the fair value of embedded conversion options of various convertible debt instruments and attached convertible equity instruments issued in connection with debt instruments. The determination of fair value requires the use of judgment and estimates by management. The debt discount is amortized over the earlier of (i) the term of the debt or (ii) conversion of the debt, using the straight-line method, which approximates the interest method. The amortization of debt discount is included as a component of other expenses in the accompanying statements of operations.

# **New Accounting Pronouncements**

In February 2013, the FASB issued ASU No. 2013-02, "Reporting of Amounts Reclassified Out of Other Comprehensive Income." ASU 2013-02 finalized the reporting for reclassifications out of accumulated other comprehensive income, which was previously deferred, as discussed below. The amendments do not change the current requirements for reporting net income or other comprehensive income in financial statements. However, they do require an entity to provide information about the amounts reclassified out of accumulated other comprehensive income by component. An entity is also required to present on the face of the financials where net income is reported or in the footnotes, significant amounts reclassified out of accumulated other

comprehensive income by the respective line items of net income, but only if the amount reclassified is required under U.S. GAAP to be reclassified to net income in its entirety in the same reporting period. Other amounts need only be cross-referenced to other disclosures required that provide additional detail of these amounts. The amendments in this update are effective for reporting periods beginning after December 15, 2012. Early adoption is permitted.

In March 2013, the FASB issued ASU 2013-07, "Presentation of Financial Statements (Topic 205): Liquidation Basis of Accounting." The amendments require an entity to prepare its financial statements using the liquidation basis of accounting when liquidation is imminent. Liquidation is imminent when the likelihood is remote that the entity will return from liquidation and either (a) a plan for liquidation is approved by the person or persons with the authority to make such a plan effective and the likelihood is remote that the execution of the plan will be blocked by other parties or (b) a plan for liquidation is being imposed by other forces (for example, involuntary bankruptcy). If a plan for liquidation was specified in the entity's governing documents from the entity's inception (for example, limited-life entities), the entity should apply the liquidation basis of accounting only if the approved plan for liquidation differs from the plan for liquidation that was specified at the entity's inception. The amendments require financial statements prepared using the liquidation basis of accounting to present relevant information about an entity's expected resources in liquidation by measuring and presenting assets at the amount of the expected cash proceeds from liquidation. The entity should include in its presentation of assets any items it had not previously recognized under U.S. GAAP but that it expects to either sell in liquidation or use in settling liabilities (for example, trademarks). The amendments are effective for entities that determine liquidation is imminent during annual reporting periods beginning after December 15, 2013, and interim reporting periods therein. Entities should apply the requirements prospectively from the day that liquidation becomes imminent. Early adoption is permitted. Management does not expect the pronouncement to have a material effect on our financial position, results of operations or cash flows.

In July 2013, the FASB issued ASU 2013-11, "Income Taxes (Topic 740): Presentation of an Unrecognized Tax Benefit When a Net Operating Loss Carryforward, a Similar Tax Loss, or a Tax Credit Carryforward Exists." Under this new guidance, companies must present this unrecognized tax benefit in the financial statements as a reduction to deferred tax assets created by net operating losses or other tax credits from prior periods that occur in the same taxing jurisdiction. If the unrecognized tax benefit exceeds such credits it should be presented in the financial statements as a liability. This update is effective for annual and interim reporting periods for fiscal years beginning after December 15, 2013. Management does not expect the pronouncement to have a material effect on our financial position, results of operations or cash flows.

#### BUSINESS

# General

We are a clinical development stage biotechnology company focused on the discovery, development and commercialization of our proprietary Lm-LLO immunotherapies to treat cancers and infectious diseases. These immunotherapies are based on a platform technology that utilizes live attenuated Listeria monocytogenes, which we refer to as Listeria or Lm, bioengineered to secrete antigen/adjuvant fusion proteins. We believe that these Lm-LLO strains are a significant advancement in immunotherapy as they integrate multiple functions into a single immunotherapy because they access and direct antigen presenting cells to stimulate antitumor T-cell immunity, stimulate and activate the immune system with the equivalent of multiple adjuvants and simultaneously reduce tumor protection in the tumor microenvironment to enable the T-cells to eliminate tumors. Other immunotherapies may employ individual elements of our comprehensive approach, but, to our knowledge, none combine all of these elements together in a single, easily administered, well-tolerated yet comprehensive immunotherapy.

The effectiveness of our approach has been validated by numerous publications in multiple models of human disease. In the clinic, ADXS-HPV, our lead *Lm*-LLO immunotherapy for the treatment of HPV-associated cancers, is well-tolerated and has been administered to both young patients with pre-malignant dysplasia, as well as patients with advanced disease. Clinical efficacy has been demonstrated by apparent prolonged survival, complete and partial tumor responses, and the prolonged stabilization of advanced cancer. The preliminary data from our ongoing Phase 2 clinical trial of ADXS-HPV in patients with recurrent cervical cancer demonstrate that ADXS-HPV is an active agent in this disease setting with a manageable safety profile. We achieved proof of concept with this Phase 2 study, and over the next two to five years, we plan to advance ADXS-HPV through registrational Phase 3 trials and regulatory approval(s) in the United States and relevant markets for the treatment of women with cervical cancer. We are currently evaluating this same *Lm*-LLO immunotherapy in Phase 1 and Phase 1/2 clinical trials for two other HPV-associated cancers: head and neck cancer and anal cancer, respectively. In addition, we plan to advance ADXS-PSA, our second *Lm*-LLO immunotherapy, into a Phase 1 dose escalation trial to determine the maximum tolerated dose for the treatment of prostate cancer in the first half of 2014. A third *Lm*-LLO immunotherapy, ADXS-cHER2, is being evaluated for safety and efficacy in the treatment of companion dogs with HER2 over-expressing osteosarcoma.

# Our Lm-LLO Immunotherapy Platform Technology

Our *Lm*-LLO immunotherapies are based on a platform technology under exclusive license from the Trustees of the University of Pennsylvania, or Penn, that utilizes live attenuated *Lm* bioengineered to secrete antigen/adjuvant fusion proteins. These *Lm* strains use a fragment of the protein listeriolysin, or LLO, fused to a tumor associated antigen, or TAA, or other antigen of interest and we refer to these as *Lm*-LLO immunotherapies. Regardless of which antigen(s) is fused to LLO, the proposed mechanism of action is basically the same. We believe these *Lm*-LLO immunotherapies redirect the potent immune response to *Lm* that is inherent in humans, to the TAA or other antigen of interest. *Lm*-LLO immunotherapies stimulate the immune system to induce antigen-specific anti-tumor immune responses involving both innate and adaptive arms of the immune system. In addition, our technology facilitates the immune response by altering the tumor microenvironment to reduce immunologic tolerance in the tumors but leave normal tissues unchanged. This makes the tumor more susceptible to immune attack by inhibiting the T-cells, or Tregs, and myeloid-derived suppressor cells, or MDSC, that we believe promote immunologic tolerance of cancer cells in the tumor.

The field of immunotherapy is a relatively new area of cancer treatment development and holds tremendous promise to generate more effective and better tolerated treatments for cancer than the more traditional, high dose chemotherapy and radiation therapies that have been the mainstay of cancer treatment thus far. There are many approaches toward immunotherapy that have been recently approved or are in development:

• Approach 1: Collect the patient's antigen presenting cells and treat them in a laboratory, and then give them back to the patient so that they might stimulate the generation of T-cells that can attack the tumors. *Lm*-LLO immunotherapies access those cells directly, right inside the patient, and eliminate the need to collecting the cells and processing them in a laboratory.

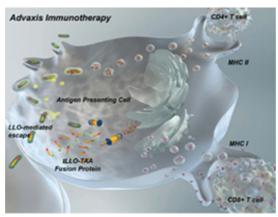
- Approach 2: Stimulate the activity of the immune system by adding adjuvants to increase the activity. However, individual
  adjuvants can activate the immune system in an imbalanced and sometimes counterproductive way that may increase the
  levels of cells that block cancer killing cells from doing their job. *Lm*-LLO immunotherapies by themselves act as multiple
  adjuvants and stimulate a comprehensive immune response. *Lm*-LLO immunotherapies stimulate the specific type of
  immunologic environment to generate the type of immunity that is required to kill the targeted cancerous cells.
- Approach 3: Block one of the many mechanisms of immunologic tolerance. Tumors can sometimes escape the immune system by hiding behind immunologic tolerance usually reserved to protect normal tissues. However the non-tumor specific blocking of immune tolerance can give rise to serious and sometimes fatal auto-immune side effects. *Lm*-LLO immunotherapies have the unique ability to over-ride several mechanisms of immune tolerance that may be protecting tumors but do not change the immune tolerance of normal tissues, thereby avoiding auto-immune side effects.

As is described further below, we believe our *Lm*-LLO immunotherapies will offer a more comprehensive immunotherapy in a single, well-tolerated, easy to administer treatment.

# Mechanism of Action

Our platform technology is based on the use of live attenuated *Lm* bioengineered with multiple copies of a plasmid that encode a fusion protein sequence that includes a fragment of LLO joined to the tumor associated antigen, or TAA, of interest. Due to the attenuation of the *Lm* strains, these bacteria are nonpathogenic and are therefore no longer able to cause an infection. *Lm* stimulate a profound innate immune response and are phagocytized by antigen presenting cells, or APC. APC are phagocytic sentinel cells that circulate throughout the body taking up and breaking down foreign and dying cells.

The specific details of the intracellular life cycle of Lm are important for the understanding of our platform technology. The following diagram illustrates how the live attenuated bioengineered Lm in our Lm-LLO immunotherapies are phagocytized and processed by an APC:

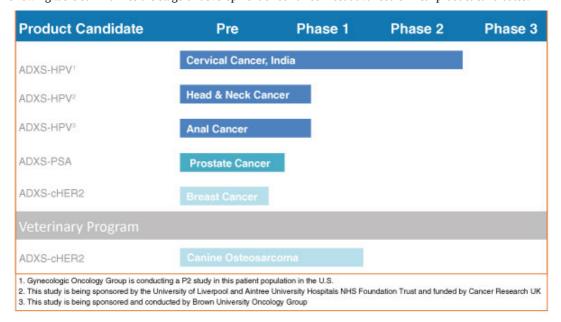


*Lm*-LLO immunotherapies are bioengineered with multiple copies of a plasmid that encode a fusion protein sequence that includes a fragment of LLO joined to the TAA of interest. Some *Lm* escape from the phagolysosome via LLO, which forms pores in the membrane of the phagolysosome and allows the *Lm* to escape into the cytosol and secrete antigen-LLO fusion proteins. These fusion protein antigens are presented via the MHC class I pathway to generate activated CD8+ T cells, or killer T cells. The majority of *Lm* are broken down in the phagolysosome and the *Lm* fragments are processed via the MHC class II pathway generating antigen-specific CD4+ T cells, or helper T cells. We believe the activated T cells will then find and infiltrate tumors and destroy the tumor cells. Immunologic tolerance in the tumor microenvironment is mediated by Tregs and MDSC is reduced. Thus we believe *Lm*-LLO immunotherapies may simultaneously stimulate innate and adaptive tumor-specific immunity while simultaneously reducing immune tolerance to tumors. We believe our *Lm*-LLO immunotherapies integrate all four of what we consider to be the essential elements of a cancer immunotherapy into a comprehensive, single, well-tolerated, easy to manufacture and administer immunotherapy.

# **Research and Development Program**

# **Our Development Pipeline**

The following table summarizes the stage of development of our three most advanced clinical product candidates:



Our first *Lm*-LLO based immunotherapy, ADXS-HPV, uses HPV-E7, an antigen that is present in Human Papilloma Virus (HPV). HPV-associated cancers account for approximately 6-8% of all cancers worldwide, including cervical cancer, head and neck cancers, anal cancer and others. ADXS-PSA is directed against prostate cancer. ADXS-cHER2 is directed against HER2, an antigen found in HER2 overexpressing cancers such as breast, gastric and other cancers, as well as canine osteosarcoma. By varying the antigen, we believe we will be able to create different immunotherapies that may be useful across multiple therapeutic areas and tumor types such as ADXS-PSA for the treatment of prostate cancer and ADXS-cHER2, for the treatment of HER2 overexpressing cancers such as breast, gastric and other human cancers as well as canine osteosarcoma.

Our most advanced product candidates in clinical development are ADXS-HPV, ADXS-PSA and ADXS-cHER2:

Immunotherapy	Indication	Stage of Clinical Development
ADXS-HPV	Cervical Cancer	Phase 1 We sponsored and completed in 2007 with
		15 patients.
	Cervical Cancer	Phase 2 We sponsored study, initiated in November 2010 in
		India in 110 patients with recurrent cervical cancer. We
		completed enrollment in May 2012 and the last patient visit was
		in September 2013.
	Cervical Cancer	Phase 2 The GOG of the NCI is conducting a study in
		67 patients with recurrent/refractory cervical cancer. As of
		September 2013, 13 patients have been enrolled in the safety
		run-in portion of the study. The study is open group wide to the
		GOG.
	Head & Neck Cancer	<b>Phase 1</b> CRUK is funding a study of 27 patients with head and
		neck cancer at 3 U.K. sites, and 16 patients have been enrolled
		in the study as of September 2013.
ADXS-HPV	Anal Cancer	<b>Phase 1/2</b> The BrUOG is funding and conducting a study in 25
		patients with anal cancer at Brown University, M.D. Anderson
		Cancer Center, Montefiore Medical Center and Boston Medical
		Center. The study opened for enrollment in December 2012 and
		4 patients have been enrolled in the study as of September 2013.
ADXS-PSA	Prostate Cancer	<b>Phase 1</b> We plan to initiate a Phase 1 study in the first half of
		2014.
ADXS-cHER2	Canine Osteosarcoma	<b>Phase 1</b> We are sponsoring a study of 15 dogs with
		osteosarcoma. Dosing commenced in July 2012, and 13 dogs
		have been enrolled in the study as of September 2013.

# **Overview of Product Candidates**

# **ADXS-HPV Franchise**

Published studies have shown that of the more than 100 strains of HPV, 15 are known to be sexually transmitted "high-risk" oncogenic types of HPV that are responsible for 5% of all cancers worldwide and 10% of cancers in women. HPV infection can cause cells to become cancerous through the expression of the E6 and E7 genes. According to data extrapolated from the incidence rates reported in the WHO Human Papillomavirus and Related Cancers in the World Summary Report 2010, the worldwide annual incidence of HPV-associated cancers is approximately 527,000 cervical cancer; 99,000 anal cancer, 86,000 penile cancer, 80,000 head and neck cancer, 27,000 vulvar cancer and 13,000 vaginal cancer. Current preventative vaccines cannot protect the 20 million women who are already infected with HPV; and of the high risk oncogenic strains, only HPV 16 and 18 are present in these vaccines. According to a study published by Trimble, et. al. in Lancet Oncology, 80% of sexually active Americans will have contracted at least one strain of HPV by age 50. Challenges with acceptance, accessibility and compliance have resulted in only a third of young women being vaccinated in the United States and even less in other countries around the world. HPV is associated with 99% of cervical cancer, which in late stage is a highly aggressive malignancy with poor prognosis, no standard of care, and for which traditional cancer therapy is ineffective. HPV-associated head and neck cancer is growing at an epidemic rate in western countries; and occurs more frequently (3:1) in men than women due to changes in sexual practices. HPV is associated with over 25% of head and neck cancers in the United States, the number of HPV-positive head and neck cancer cases has already equaled the number of cases of cervical cancer and continues to increase in frequency and current therapies lead to poor quality of life. HPV

is associated with over 80% of anal cancers and is also increasing in frequency. Current therapies are toxic and have long-term side effects with no approved therapy for recurrent disease.

ADXS-HPV is an Lm-LLO immunotherapy directed against HPV. ADXS-HPV is designed to target cells expressing the HPV gene E7. Expression of the E7 gene from high-risk HPV strains is responsible for the transformation of infected cells into dysplastic and malignant tissues and in the laboratory, was more effective than ADXS vectors targeting HPV E6. Eliminating these cells can eliminate the dysplasia or malignancy. ADXS-HPV is designed to direct antigen-presenting cells to generate powerful innate and cellular immune responses to HPV transformed cells resulting in the infiltration of cytotoxic T cells and attack on tumors. At the same time, we believe ADXS-HPV treatment may cause a reduction in the number and function of immunosuppressive regulatory Tregs and MDSC in the tumors that are protecting tumors from immune attack. ADXS-HPV is being evaluated in four ongoing clinical trials for HPV-associated diseases: recurrent cervical cancer (India), locally advanced cervical cancer (with the GOG, largely underwritten by the NCI, U.S.); head and neck cancer (underwritten by the CRUK, U.K.) and anal cancer (BrUOG, U.S.). Our next goal is to conduct Phase 1/2 trials to optimize the dose and schedule of ADXS-HPV, which we believe may further increase efficacy with respect to both clinical response and survival. Additional studies will investigate how best to combine ADXS-HPV with existing cytotoxic treatments. We plan to advance ADXS-HPV through registrational Phase 3 trials and regulatory approval in the United States and relevant markets for the treatment of cervical cancer. We also plan to evaluate ADXS-HPV in Phase 1/2 clinical trials for the treatment of patients with HPV-positive head and neck cancer and HPV-positive anal cancer. Future plans for the ADXS-HPV franchise are contingent upon a number of variables including available resources, types and number of studies, study initiation, patient enrollment, clinical and safety data generated, regulatory interactions and changing competitive landscape.

# ADXS-PSA

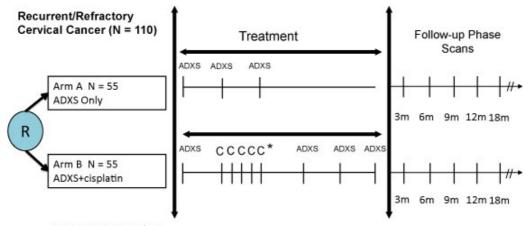
ADXS-PSA is an *Lm*-LLO immunotherapy directed against prostate-specific antigen, or PSA. ADXS-PSA is designed to target cells expressing PSA. ADXS-PSA secretes the PSA antigen, fused to LLO, directly inside the APC that are cable of driving a cellular immune response to PSA expressing cells. In preclinical analysis, the localized effect is the inhibition of the Treg and MDSC cells that we believe may promote immunologic tolerance of the PSA cancer cells of the tumor. We have conducted a pre-IND, meeting with the FDA to discuss the chemistry, manufacturing and controls, pharmacology, toxicity and clinical plans for ADXS-PSA. We will finalize the toxicology reports and GMP documentation required for the IND we plan to submit to the FDA, and advance ADXS-PSA into a Phase 1 dose escalation trial to determine the maximum dose for the treatment of prostate cancer in early 2014. Future plans for the ADXS-PSA clinical program are contingent upon a number of variables including available resources, types and number of studies, study initiation, patient enrollment, clinical and safety data generated, regulatory interactions and changing competitive landscape.

# ADXS-cHER2

ADXS-cHER2 is an *Lm*-LLO immunotherapy for HER2 overexpressing cancers (such as breast, gastric and other cancers in humans and for osteosarcoma in canines). ADXS-cHER2 secretes the cHER2 antigen, fused to LLO, directly inside antigen presenting cells that we believe are capable of driving a cellular immune response to cHER2 overexpressing cells. In preclinical analysis, the localized effect is the inhibition of the Treg and MDSC cells, an effect that we believe will promote immunologic tolerance of the HER2 overexpressing cancer cells of the tumor. We currently are conducting a Phase 1 study in companion dogs evaluating the safety and efficacy of ADXS-cHER2 in the treatment of canine osteosarcoma. Preliminary data has shown encouraging survival in 9 dogs treated with ADXS-cHER2, as compared to 11 untreated dogs, appearing to validate the activity of the platform and providing the rationale to advance into human clinical trials. We plan to meet with the U.S. Department of Agriculture, or USDA, to discuss the requirements to proceed forward our first immunotherapy in the veterinary market. Future plans for the ADXS-cHER2 program are contingent upon a number of variables including available resources, types and number of studies, study initiation, patient enrollment, clinical and safety data generated, regulatory interactions and changing competitive landscape.

# **Recent Clinical Research Developments**

We have completed dosing in Lm-LLO-E7-15, a Phase 2 randomized trial designed to assess the safety and efficacy of ADXS-HPV (1x10<sup>9</sup> cfu) with and without cisplatin (40 mg/m2, weekly x5)). 110 patients were randomized to one of two treatment arms with 55 patients per treatment. The primary endpoint of the study is overall survival.



# Arm A: ADXS11-001 alone:

1x10° cfu x3 on days 0, 28, 56 as an 80 ml infusion over 15 minutes

# Arm B: ADXS-HPV + cisplatin:

- ADXS11-001 = 1x10<sup>9</sup> CFU as an 80 ml infusion over 15 minutes on days 0, 88, 106, 134
- \*cisplatin = 40 mg/m<sup>2</sup> x5 weekly on days 30, 37, 44, 51, 58

As reported at the ASCO Annual Meeting in June 2013, the trial completed enrollment and 110 patients received 264 doses of ADXS11-001. The percentage of patients at 12 months was 36% (39/110) and at 18 months was 22% (16/73). The National Comprehensive Cancer Network Guidelines and/or GOG published studies cite historical 12 month survival data of 0 - 22% with single agent therapy in recurrent cervical cancer. This study shows 12 month survival of 36% (39/110) and is consistent with an active agent in recurrent cervical cancer:

# **Landmark Survival**

		Treatment Group				
Patients at Risk, n (%)*	Overall (N=110)	ADXS11-001 ALONE (N=56)	ADXS11-001 + CISPLATIN (N=54)			
9 Months						
n	110	56	54			
% alive (#) 46% (51)		43% (24)	50% (27)			
12 Months						
n	110	56	54			
% alive (#)	36% (39)	32% (18)	39% (21)			
18 Months						
n	73	38	35			
% alive (#)	% alive (#) 22% (16)		26% (9)			

<sup>\*</sup> Percentage is calculated from 'n' count at respective month as denominator.

Published Phase 2 single agent trials report 12 months survival of 0 – 22%\*

# \* NCCN Guidelines:

Plaxe SC, et. al., 2002, Cancer Chemother Pharmacol; 50: 151-4. Garcia AA, et. al., 2007, Am J Clin Oncol; 30: 428-431.

In June 2013, a data update was presented at the 2013 ASCO Annual Meeting. Abstract # 5529, titled "ADXS11-001 immunotherapy targeting HPV-E7: Preliminary survival data from a P2 study in Indian women with recurrent/refractory cervical cancer." The presentation described 12 month survival and preliminary 18 month survival and updated safety, tumor response, and survival data as well as histological data for the first time. The data continue to be encouraging and are consistent with the data presented in February 2013. Survival results were not significantly different between treatment groups. Survival outcomes and tumor responses were not affected by ECOG performance status (0 - 2); type of prior therapy (radiation alone, chemotherapy alone, or a combination of both); or aggressiveness of disease (defined as recurrence  $\leq 2$  years from initial diagnosis) versus nonaggressive disease (defined as recurrence  $\geq 2$  years from initial diagnosis).

The most important prognostic factors for overall survival and response rate in cervical cancer have been identified in published reports as: ECOG performance status, number of prior therapies, interval from initial therapy to time of recurrence, and local recurrence compared to distant metastases.

n denotes the number of subjects who would have completed X months in study from the date of randomization.

# **Prognostic Factors for Overall Survival in Cervical Cancer**

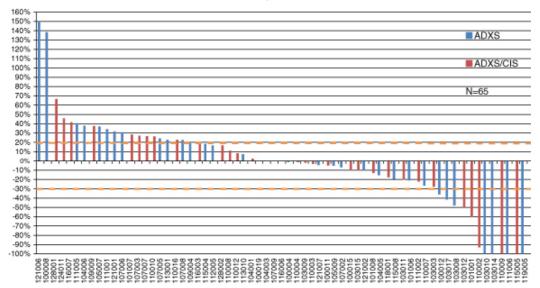
Trial	Regimen	N	PS (%)	1 <sup>st</sup> line	Prior Chem	Prior RT	%SAE Reported	% CR	Med. Surv.	Resp. Durat.	12 Mo. Surv.	18 Mo. Surv.	24 Mo. Surv.
Moore 2004	Cisplatin	134	0-2 (48/44/8)	6%	24%	91%	134% 0 deaths	8%	9M	4.5M	-36%	~12%	~5%
	Cis+ Taxol	130	(45/42/13)				177% 0 deaths	15%			-32%	-21%	~16%
Monk 2009	Cis + Taxol	103	0-1 (55/45)	16%	70%	86%	364% 2 deaths	3%	12M	5M	~50%	~36%	~15%
Tewari 2013 GOG 240	Cis + Taxol	114	0-1 (58/42)	17%	0%	83%	~372% 4 deaths	15%	14.3M	5M	~53%	-37%	~22%
(ASCO Plenary #3)	Cis + Taxol + Bev	115					4 deaths	28%	17.0M	7M	~62%	~46%	~34%

- Most important prognostic factors for overall survival and response rate are:
  - ECOG performance status,
  - Number of prior therapies,
  - Interval from initial therapy to time of recurrence, and
  - Local recurrence vs. distant metastases\*
- \* Monk 2009, JCO

Tumor responses have been observed in 11% of the patient with both treatment arms with six complete responses, or CR: four in the ADXS alone group; two in the ADXS+ cisplatin treatment arm and six partial responses, or PR; three in the ADXS alone treatment arm; three in the ADXS+ cisplatin treatment arm. 41% (45/110) of patients (33/65) had durable stable disease for at least 3 months as indicated by the orange dashed lines in the waterfall plot below. Activity against different high risk HPV strains beyond HPV 16 and HPV 18 have been observed, including HPV 16, 18, 31, 33 and 45.

Lm-LLO-E7-15 Best Response Data

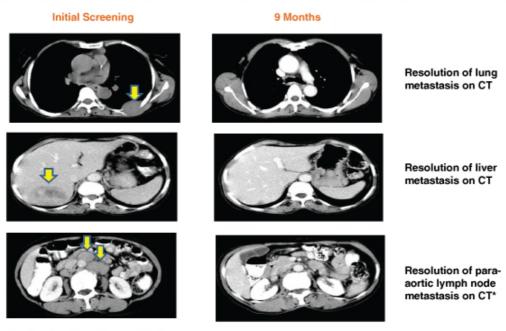
(as of May 17, 2013)



ADXS-HPV has been shown to eliminate major tumors as observed in Patient 110-002 below:

# Patient 110-002: Major Tumors Eliminated

Davis at	First Live To					Tumo	r Burden	(mm)		Tumor
Patient #	First Line Tx	Stage	1x Arm	Baseline	3 mo.	6 mo.	9 mo.	12 mo.	18 mo.	Decrease
110-002	RT	IVB	ADXS + CIS	284	84	56	34	20	36	93%



\*5 other lymph nodes resolved

Patient 110-002 enrolled with 284mm (sum of linear measures) of disease at 10 sites, including liver, lung, and peri-aortic nodes. The patient was previously treated with surgery and radiation (EBRTx25), and recurred within 1 year with metastatic disease. She was randomized to receive ADXS/Cis. At 3 months, she had 84mm of tumor at 5 sites, at 6 months 56mm at 3 sites, at 9 months 34mm at 2 sites, and at 12 months 20mm in a single peri-aortic node not amenable to biopsy.

ADXS-HPV continues to demonstrate a well-tolerated and manageable safety profile with 41% (45/110) of patients reporting predominately cytokine-release syndrome Grade 1 or 2 transient, non-cumulative side effects related/possibly related to ADXS-HPV. Side effects either responded to symptomatic treatment or self-resolved. Less than 2% of patients reported serious adverse events associated with ADXS-HPV. Serious adverse events result in death, are life-threatening, cause significant disability or require inpatient hospitalization.

In April 2013, we announced that we had discontinued our Phase 2 dose escalation study that was being conducted in the United States in 120 patients with cervical intraepithelial neoplasia (CIN) 2/3. The goal of this study was to provide a non-surgical treatment that could replace the current surgical treatment (LEEP) for CIN 2/3. This study commenced in March 2010 to assess the safety and efficacy of ADXS-HPV in women with this pre-cancerous condition. Given that we had no prior experience with ADXS-HPV in otherwise healthy subjects, our strategy was to start with a much lower dose than that used in patients with late-stage cervical cancer.

Cohort 1 received  $5x10^7$  cfu, a dose that was 1/20th of the dose that has demonstrated clinical activity in our Phase 2 study in patients with recurrent cervical cancer ( $1x10^9$  cfu). Enrollment was completed in this

Cohort (41 patients) in September 2011 and although statistical significance was not reached, clinical benefit was observed that warranted further investigation. We completed enrollment of the mid-dose Cohort (40 patients) in June 2012 with a dose that was six times higher than Cohort 1 but 1/3 of the 1x10<sup>9</sup> cfu dose. The data from this Cohort were significantly delayed due to study challenges, one of which was a high rate of discontinuation with 6 patients failing to complete the study. While incomplete, the second Cohort did not demonstrate significant clinical efficacy. In discussions with the investigators and sites, we learned that patients were not compliant with the current route of administration and regimen — which consisted of an IV infusion every month for 3 months, as opposed to the standard of care, which is a single surgical office procedure (LEEP) that removes the malignant tissue. This was evident in the high rate of discontinuations in the trial (4 patients in Cohort 1 and 6 patients in Cohort 2). In addition, CIN 2/3 is a localized disease as opposed to a advanced metastatic cancer, and it is not necessary to give a systemic treatment nor is there a tolerance for an IV infusion in this clinical setting.

Based on the findings of Cohorts 1 and 2 and knowledge gained, we elected not to pursue Cohort 3 of the study and to instead evaluate our options for this patient population and indication that may include alternative dosage forms and routes of administration.

# **Business Strategy**

Our strategy is to maintain and fortify a leadership position in the discovery, acquisition and development of *Lm*-LLO immunotherapies that target for cancer and infectious disease. The fundamental goals of our business strategy include the following:

- **Be the first immunotherapy company to commercialize a therapeutic HPV-associated oncology drug.** Because we believe ADXS-HPV is the most clinically advanced cervical cancer immunotherapy, we aim to fortify our leadership position and be the first to commercialize our *Lm*-LLO immunotherapy for this unmet medical need.
- Develop and commercialize ADXS-HPV in multiple HPV-associated cancers. We plan to advance ADXS-HPV through registrational Phase 3 trials and regulatory approval in the United States and relevant markets for the treatment of cervical cancer. If successful, we plan to submit a Biologics License Application, or BLA, to the FDA as the basis for marketing approval in the United States of ADXS-HPV for the treatment of cervical cancer. HPV, the target for ADXS-HPV, is expressed on a wide variety of cancers including cervical, head and neck, anal, vulva, vaginal, and penile. Accordingly, we believe that ADXS-HPV should be active in these HPV-associated cancers and these indications could represent significant market opportunities for ADXS-HPV.
- Obtain Orphan Drug Designation with the FDA and the EMEA for ADXS-HPV for use in the treatment of invasive cervical cancer, head and neck cancer and anal cancer. In June 2013, we filed three applications for Orphan Drug Designation with the FDA for ADXS-HPV for the treatment of anal cancer (granted August 2013), invasive cervical cancer (denied in October 2013 as the target population estimate exceeded the statutory maximum allowed; appealed October 2013), and head and neck cancer (pending). Orphan status is granted by the FDA to promote the development of products that demonstrate promise for the treatment of rare diseases affecting fewer than 200,000 individuals in the United States annually, or more than 200,000 individuals in the United States and for which there is no reasonable expectation that the cost of developing and making a drug or biological product available in the United States for this type of disease or condition will be recovered from sales of the product. Orphan drug designation would entitle our company to a seven-year period of marketing exclusivity in the United States to the extent our request is approved by the FDA, and would enable us to apply for research funding, tax credits for certain research expenses, and a waiver from the FDA's application user fee. Orphan drug status in the European Union has similar but not identical benefits in that jurisdiction.
- Obtain Breakthrough Therapy Designation for ADXS-HPV for the treatment of invasive cervical cancer. On October 7, 2013, we submitted a request for breakthrough therapy designation to the IND for ADXS-HPV in the treatment of invasive cervical cancer. The FDA is required to respond with a designation letter or a nondesignation letter within 60 calendar days of receipt of the request. On July 9, 2012 the FDASIA was signed. FDASIA Section 902 provides for a new

designation — Breakthrough Therapy Designation. A breakthrough therapy is a drug: intended alone or in combination with one or more other drugs to treat a serious or life threatening disease or condition; and preliminary clinical evidence indicates that the drug may demonstrate substantial improvement over existing therapies on one or more clinically significant endpoints, such as substantial treatment effects observed early in clinical development. If our drug is designated as breakthrough therapy, it will receive all the benefits of fast track designation (opportunities for frequent interactions with the FDA review team, opportunity for a 6-month priority review if supported by clinical data at the time of the BLA submission), potential for a review of portions of the marketing application prior to submitting a complete BLA), intensive guidance on an efficient drug development program, organizational commitment involving senior managers at the FDA in a proactive, collaborative, cross-disciplinary review, will expedite the development and review of such drug.

- **Develop ADXS-PSA in prostate cancer.** We plan to advance ADXS-PSA into a Phase 1 dose escalation trial to determine the maximum tolerated dose for the treatment of patients with prostate cancer.
- Develop scale-up and commercial manufacturing processes. We plan to develop scale-up and commercial manufacturing processes, including the development of a lyophilized dosage form.
- Leverage our proprietary discovery platform to identify new therapeutic immunotherapies. We intend to utilize our proprietary discovery platform to identify new antigen-associated product candidates. We may conduct some of these efforts internally and/or leverage our platform to forge strategic collaborations. We have utilized our proprietary discovery platform to identify a number of preclinical product candidates and may initiate studies to support IND submissions either alone or in collaboration with strategic partners. Specifically, we intend to conduct research relating to the development of the next generations of our Lm-LLO immunotherapies using new antigens of interest; improving the Lm-LLO based platform technology by developing new strains of Listeria that may be more suitable as live vaccine vectors; developing bivalent Lm-LLO immunotherapies; further evaluating synergy of Lm-LLO immunotherapies with cytotoxic therapies and continuing to develop the use of LLO as a component of a fusion protein based immunotherapy. We currently have over 15 distinct immunotherapies in various stages of development, developed directly by us and through strategic collaborations with recognized centers of excellence. These include but are not limited to the following Advaxis immunotherapy and corresponding tumor antigen: ADXS11-001/HPV16-E7, ADXS31-142/Prostate Specific Antigen, ADXS31-164/HER2/neu Chimera, Lm-LLO-HMW-MAA/HMW-MAA, C-terminus fragment, Lm-LLO-ISG15/ISG15, Lm-LLO CD105/Endoglin, Lm-LLO-flk/VEGF and Bivalent Therapy, HER-2-Chimera/HMW-MAA-C. We will continue to conduct preclinical research to develop additional Lm-LLO constructs to expand our platform technology and may develop additional distinct immunotherapies in the future. Our growth strategy is to expand from the ADXS-HPV franchise into larger cancer indications such as prostate and breast cancer to further validate the robustness and versatility of the platform technology and to develop immunotherapies that we believe to be of interest to big pharmaceutical partners. We also intend to further expand the research and development programs to provide multiple biomarker-specific products with applications across multiple tumor types that express those biomarkers. Additionally, we plan to partner with or acquire a target discovery company, develop multiple constructs targeting numerous biomarker targets to deliver the promise of biomarker driven multi-targeted immunotherapies. The overall goal with each patient is to: biopsy the patient's tumor; identify which biomarkers are expressed; treat the patient with our immunotherapies that hit multiple targets simultaneously, adding in the ability to adjust an individual's immunotherapy over time based on changes in the tumor. We believe that if successful, this has the potential to revolutionize the treatment of cancer.
- Enter into commercialization collaborations for ADXS-HPV. If ADXS-HPV is approved by the FDA and other regulatory authorities for first use, we plan to either enter into commercial

partnerships, joint ventures, or other arrangements with competitive or complementary companies, including pharmaceutical companies or commercialize these products ourselves in North America and Europe through direct sales and distribution.

- Develop commercialization capabilities in India, China, South America, North America and Europe. We believe that the infrastructure required to commercialize our oncology products is relatively limited, which may make it cost-effective for us to internally develop a marketing effort and sales force. If ADXS-HPV is approved by the FDA and other regulatory authorities for first use and we do not enter into commercial partnerships, joint ventures, or other arrangements with competitive or complementary companies, including pharmaceutical companies, we plan to commercialize these products ourselves in North America and Europe through direct sales and distribution. However, we will remain opportunistic in seeking strategic partnerships in these and other markets when advantageous.
- Continue to both leverage and strengthen our intellectual property portfolio. We believe we have a strong intellectual property position relating to the development and commercialization of *Lm*-LLO immunotherapies. We plan to continue to leverage this portfolio to create value. In addition to strengthening our existing intellectual property position, we intend to file new patent applications, in-license new intellectual property and take other steps to strengthen, leverage, and expand our intellectual property position.

# **Short-Term Strategic Goals and Objectives**

During the next 12 months, our strategic goals and objectives include the following:

- Complete our Phase 2 clinical study in India of ADXS-HPV in the treatment of recurrent cervical cancer, report final 18-month overall survival Phase 2 data at the SITC Annual Meeting, optimize the dose and schedule through additional Phase 1/2 trials and finalize the registration strategy;
- Conduct an end of Phase 2 meeting with the FDA, draft Phase 3 protocols and submit a Special Protocols Assessment for ADXS-HPV;
- Continue to support the Phase 2 clinical trial of ADXS-HPV in the treatment of advanced cervical cancer with the GOG, largely underwritten by the NCI;
- Continue our collaboration with the University of Liverpool and Aintree University Hospitals NHS Foundation Trust to support the Phase 1 clinical trial of ADXS-HPV in the treatment of head and neck cancer, entirely underwritten by CRUK;
- Initiate an additional Phase 1/2 study in head and neck cancer for ADXS-HPV; seek to conduct Advisory Board with key
  opinion leaders;
- Continue our collaboration with the BrUOG to support the Phase 1/2 clinical trial of ADXS-HPV in the treatment of anal cancer, entirely underwritten by the BrUOG;
- Discuss development plan for ADXS-HPV in anal cancer with the FDA in light of Orphan Drug Designation;
- Obtain Orphan Drug Designation for two separate indications: the treatment of invasive cervical cancer and the treatment of HPV-positive head and neck cancer;
- $\bullet \quad \text{Obtain breakthrough the rapy designation for ADXS-HPV for the treatment of invasive cervical cancer};\\$
- Continue our collaboration with the School of Veterinary Medicine at the University of Pennsylvania to support the Phase 1/2 clinical trial of ADXS-cHER2 in canine osteosarcoma;
- Continue to develop and maintain strategic and development collaborations with academic laboratories, clinical investigators and potential commercial partners;
- Continue the preclinical analyses and manufacturing activities required to support the IND submission for ADXS-PSA for the treatment of prostate cancer in preparation for a Phase 1 study;

- Continue the preclinical development of additional *Lm*-LLO constructs as well as research to expand our platform technology; and
- Continue to actively pursue licensing discussions with multiple partners for our immunotherapies, execute definitive license agreement in strategic markets with high HPV prevalence consistent with already established commercial terms.

# **Recent Developments**

### **Debt Conversion Agreements**

In September and October 2013, we entered into agreements with certain holders of our oustanding indebtedeness to amend the terms of their existing arrangements and provide for repayment thereof or conversion into our securities, as follows:

- Moore Notes. On September 26, 2013, we entered into a debt conversion and repayment agreement with Thomas A Moore, a Director of our company and our former Chief Executive Officer, with respect to the repayment and partial conversion of amounts owed to Mr. Moore under outstanding promissory notes issued pursuant to that certain Note Purchase Agreement dated September 22, 2008, as amended from time to time. We refer to these outstanding notes as the Moore Notes. As provided in the agreement, following the closing of a major financing and uplisting to a major stock exchange, such as this offering: (a) we will pay Mr. Moore \$100,000 in cash as partial repayment of the Moore Notes, (b) one-half of the remaining balance (approximately \$162,659) will automatically convert at the closing of this offering into the securities being offered and sold in this offering at a conversion price equal to the public offer price, and (c) within three months of the closing of this offering, we will pay Mr. Moore in cash the then remaining outstanding balance under the Moore Notes (after taking into account the \$100,000 payment and automatic conversion in our securities). Following the cash payments and partial conversion into our securities, there will no longer be any outstanding balances under the Moore Notes and we will no longer have any obligations under the Moore Notes. Securities received by Mr. Moore upon conversion will be restricted securities and subject to customary lock-up restrictions.
- Redwood Bridge Notes. On September 27, 2013, we entered into an exchange agreement with Redwood Management, LLC, with respect to the conversion of amounts owed to Redwood under that certain convertible promissory note with an aggregate principal amount of \$277,778 issued to Redwood in June 2013 in a bridge financing. We agreed to issue 125,000 restricted shares of our common stock to Redwood, in exchange for the convertible promissory note. Accordingly, we no longer have any outstanding obligations to Redwood under these bridge financing notes.
- *Iliad.* On October 10, 2013, we entered into an exchange and settlement agreement with Iliad regarding the warrant issued to Tonaquint in December 2012 and subsequently transferred to Iliad. Under the agreement, we agreed to issue Iliad an aggregate of 314,252 shares of our common stock in exchange for the warrant, which we cancelled. At or prior to closing (which must occur no later than October 15, 2013), we will issue 86,283 of these shares to Iliad and instruct our transfer agent to reserve the remaining shares for issuance to Iliad, which shares will be issued at such time as Iliad would not be considered the beneficial owner of more than 4.99% of our outstanding shares of common stock. Iliad agreed that it would not sell any of such shares beginning from the date of effectiveness of the registration statement for a public offering of the sale of our common stock for gross proceeds of at least \$15,000,000 until three months thereafter. In addition, so long as we close such financing by October 31, 2013, Iliad agreed to limit its sales of such shares, including shares received upon conversion of the last outstanding principal amount under the convertible promissory notes we issued to Tonaquint in December 2012, to no more than the higher of (i) 10% of our daily trading volume in any specific trading day, or (ii) 5% of our weekly trading volume in any given week. In addition, as of the date hereof, all of the outstanding principal amount under the convertible promissory notes we issued to Tonaquint in December 2012 have been converted into shares of our common stock. Accordingly, such notes are no longer issued and outstanding. Iliad also agreed to waive any piggy-back registration rights it may have had in connection with this offering.

• *JMJ Financial*. On October 16, 2013, we entered into an accelerated conversion and note termination agreement with JMJ Financial whereby it agreed to exchange all of its outstanding convertible promissory notes (which had an aggregate principal amount of approximately \$1,167,000), plus fees of approximately \$400,000 for accelerated conversion, note termination and a lock-up, for an aggregate of 783,333 restricted shares of our common stock. JMJ Financial also agreed to certain lock-up restrictions with respect to such shares. Accordingly, JMJ Financial agreed not to sell any of such shares until 60 days after the date of the agreement, following which, until 90 days after the date of the agreement, it agreed to limit the number of such shares it sells on any day to 10% of the trading volume on such day. JMJ Financial also agreed not to engage in any short sales of our common stock at any time. The closing of the exchange is to occur within three business days of the closing of this offering, and is conditioned upon a number of items relating to this offering, all of which we believe will be met upon the closing of this offering.

# Series B Preferred Redemption

On September 26, 2013, we entered into a Notice of Redemption and Settlement Agreement with Optimus Capital Partners, LLC, a Delaware limited liability company, dba Optimus Life Sciences Capital Partners, LLC, Optimus CG II, Ltd., a Cayman Islands exempted Company and Socius CG II, Ltd., a Bermuda exempted Company, pursuant to which we agreed to redeem our outstanding shares of Series B Preferred Stock. Pursuant to the agreement, we agreed to cancel an outstanding receivable in the amount of \$10,633,584 as of the date of the agreement as payment in full of the redemption payment due under the terms of the Series B Preferred Stock and agreed to issue 33,750 shares of our common stock to settle a disagreement regarding the calculation of the settlement amount under a July 2012 Order and Stipulation. In connection with the redemption, we agreed to cancel the outstanding warrant held by Optimus. Accordingly, following such redemption, there are no longer any shares of our Series B Preferred Stock issued and outstanding.

#### Brio Settlement

On September 18, 2013, we entered into a non-binding settlement agreement with Brio Capital L.P. to settle the remaining claims under our dispute with Brio Capital, L.P. See "Business — Legal Proceedings" for more information.

#### Termination of Engagement Agreement

On August 19, 2013, we entered into an agreement with Maxim to terminate a July 2012 engagement agreement between the parties, pursuant to which Maxim asserted claims for unpaid fees related to the introduction of investors to us and services provided. As consideration for terminating the agreement, we agreed to pay Maxim approximately \$589,000 in monthly installment payments in either cash or shares of our common stock, and a 3-year warrant to purchase 30,154 shares of our common stock at an exercise price of \$4.90 per share. Additionally, we agreed to pay Maxim \$150,000 upon the completion of a contemplated public offering of securities. On September 17, 2013, we issued 25,582 shares of our common stock as an installment payment under this agreement and also issued the warrant to acquire 30,154 shares of our common stock at \$4.90 per share, and on September 27, 2013, we issued 158,385 shares of our common stock to satisfy the remaining amount owed under this agreement. Maxim has rejected the delivery of these 158,385 shares and claims that we may not prepay our obligations under the agreement notwithstanding any language to the contrary in the agreement.

# New Chief Executive Officer and New Chairman of the Board

At a meeting of the Board held on August 14, 2013, Thomas A. Moore indicated his intent to resign as our Chairman of the Board and President and Chief Executive Officer, or CEO, effective August 19, 2013 in line with the previously contemplated succession plan. Mr. Moore will continue to serve on the Board and will act as a consultant to us. In light of Mr. Moore's notification to the Board of his intent to resign as President and CEO and the Board's succession plan, the Board appointed Daniel J. O'Connor (formerly Executive Vice President), to the position of President and CEO, effective August 19, 2013. Mr. O'Connor's appointment as President and CEO is the outcome of the succession planning initiatives over the past year by Mr. Moore and the Board. The Board also fixed the number of Board members at seven and appointed Mr. O'Connor as a Director to fill the newly created vacancy in accordance with our bylaws, all effective

August 19, 2013. Mr. O'Connor will hold office as a Director until our next annual meeting of stockholders, subject to his earlier resignation or removal. Mr. O'Connor has not currently been appointed to any standing committee of the Board. Dr. James Patton, Chairman of the Audit Committee, was elected to serve as Non-Executive Chairman of the Board effective August 19, 2013. We have entered into an employment agreement with Mr. O'Connor and a consulting agreement with Mr. Moore, which both took effect on August 19, 2013. For a description of these agreements, see "Summary Compensation Table — Discussion on Summary Compensation Table."

### **Orphan Drug Designation**

In August 2013, the FDA granted our orphan drug designation request for ADXS-HPV for anal cancer.

### Reverse Stock Split and Share Capital Decrease

In July 2013, we amended our Amended and Restated Certificate of Incorporation by the filing of two Certificates of Amendment with the Delaware Secretary of State as follows: (a) on July 11, 2013, to effect a 1-for-125 reverse stock split of our common stock, par value \$0.001 per share, to take effect on July 12, 2013 at 4:30 p.m. EDT, and (b) on July 12, 2013, to decrease the total number of authorized shares of our common stock on a post-reverse stock split basis, so that the total number of shares that we have the authority to issue is 30,000,000 shares, of which 25,000,000 shares are common stock and 5,000,000 shares are "blank check" preferred stock. The reverse stock split was effective at approximately 4:30 p.m. EDT on July 12, 2013, and the share capital decrease took effect thereafter upon filing with the Delaware Secretary of State.

### Yenson Company, Ltd. MOU

In April 2013, we signed a memorandum of understanding with FusionVax, which was subsequently re-executed between us and Yenson Company, Ltd., or Yenson. The memorandum of understanding sets out the framework for entry into a definitive agreement to license ADXS-HPV for commercialization in Asia (except India). Under the terms of the memorandum of understanding, we agreed to work towards drafting a definitive agreement that exclusively licenses the rights to ADXS-HPV to Yenson (or NewCo) for the Asia territory, exclusive of India, for all indications. Subject to the entry into a definitive agreement, Yenson will pay us an up-front payment, certain event-based financial milestones, an annual exclusive licensing fee, and an annual net sales royalty in countries with issued patents. In exchange for the up-front payment, we will provide Yenson an equal amount worth of our common stock. Yenson will be responsible for conducting clinical trials and pursuing commercialization of ADXS-HPV in Asia and, in exchange, we will pay Yenson net sales annual royalty on ADXS-HPV in the United States of less than 1%. Yenson, accompanied with Taiwan Biotech Co., Ltd. and several Taiwanese venture capital funds plan to form a new company (NewCo) and transfer all rights to NewCo to execute the obligations and commitments described in the memorandum of understanding. On August 28, 2013, we entered into a Securities Purchase Agreement with Yenson, pursuant to which we issued Yenson 45,353 shares of our common stock and a 3-year warrant to acquire 22,161 shares of our common stock at an exercise price of \$2.76 per share for \$100,000 in cash.

### **Our History**

We were originally incorporated in the State of Colorado on June 5, 1987 under the name Great Expectations, Inc. In 1999, we became a reporting company under the Exchange Act. We were a publicly-traded "shell" company without any business until November 12, 2004 when we acquired Advaxis, Inc., a Delaware corporation, through Share Exchange. As a result of such acquisition, Advaxis become our wholly-owned subsidiary and our sole operating company. On December 23, 2004, we amended and restated our articles of incorporation and changed our name to Advaxis, Inc. On June 6, 2006 our stockholders approved the reincorporation of the company from the state of Colorado to the state of Delaware by merging us into its wholly-owned subsidiary. Our date of inception, for financial statement purposes, is March 1, 2002. Our statements of income and cash flows disclose our accumulated losses and net cash increases (decreases), respectively since inception. Our principal executive offices are located at 305 College Road East, Princeton, NJ 08540 and our telephone number is (609) 452-9813.

We maintain a website at *www.advaxis.com* that contains descriptions of our technology, our drugs and the trial status of each drug. The information on, or that can be accessed through, our website is not part of this prospectus.

On July 28, 2005 we began trading on the Over-The-Counter Bulletin Board (OTC:BB) under the ticker symbol ADXS.

## **Collaborations, Partnerships and Agreements**

University of Pennsylvania

On July 1, 2002 we entered into an exclusive worldwide license agreement with The Trustees of the University of Pennsylvania, or Penn, with respect to the innovative work of Yvonne Paterson, Ph.D., Associate Dean for Research and Professor in the School of Nursing at the University of Pennsylvania, and former Professor of Microbiology at the University of Pennsylvania, in the area of innate immunity, or the immune response attributed to immune cells, including dendritic cells, macrophages and natural killer cells, that respond to pathogens non-specifically (subject to certain U.S. government rights). This agreement has been amended from time to time and was amended and restated as of February 13, 2007.

This license, unless sooner terminated in accordance with its terms, terminates upon the later of (a) the expiration of the last to expire of the Penn patent rights; or (b) twenty years after the effective date of the license. Penn may terminate the license agreement early upon the occurrence of certain defaults by us, including, but not limited to, a material breach by us of the Penn license agreement that is not cured within 60 days after notice of the breach is provided to us.

The license provides us with the exclusive commercial rights to the patent portfolio developed at the University of Pennsylvania as of the effective date of the license, in connection with Dr. Paterson and requires us to pay various milestone, legal, filing and licensing payments to commercialize the technology. In exchange for the license, Penn received shares of our common stock, which currently represent approximately 0.2% of our common stock outstanding on a fully-diluted basis. As of the date of this prospectus, Penn owns 28,468 shares of our common stock. In addition, Penn is entitled to receive a non-refundable initial license fee, license fees, royalty payments and milestone payments based on net sales and percentages of sublicense fees and certain commercial milestones. Under the licensing agreement, Penn is entitled to receive 1.5% royalties on net sales in all countries. Notwithstanding these royalty rates, we have agreed to pay Penn a total of \$525,000 over a three-year period as an advance minimum royalty after the first commercial sale of a product under each license (which we are not expecting to begin paying within the next five years). In addition, under the license, we are obligated to pay an annual maintenance fee of \$100,000 commencing on December 31, 2010, and each December 31st thereafter for the remainder of the term of the agreement until the first commercial sale of a Penn licensed product. Overall, the amended and restated agreement payment terms reflect lower near term requirements but the savings are offset by higher long term milestone payments for the initiation of a Phase 3 clinical trial and the regulatory approval for the first Penn licensed product. We are responsible for filing new patents and maintaining and defending the existing patents licensed to use and we are obligated to reimburse Penn for all attorneys fees, expenses, official fees and other charges incurred in the preparation, prosecution and maintenance of the patents licensed from Penn.

Furthermore, upon the achievement of the first sale of a product in certain fields, Penn will be entitled to certain milestone payments, as follows: \$2.5 million will be due upon the first commercial sale of the first product in the cancer field and \$1.0 million will be due upon the date of first commercial sale of a product in each of the secondary strategic fields sold.

As a result of our payment obligations under the license, assuming we have net sales in the aggregate amount of \$100.0 million from our cancer products, our total payments to Penn over the next ten years could reach an aggregate of \$5.4 million. If over the next 10 years our net sales total an aggregate amount of only \$10.0 million from our cancer products, total payments to Penn could be \$4.4 million.

As part of the Second Amendment, dated May 10, 2010, we exercised our option for the rights to seven additional patent dockets, including 56 additional patent applications, for (i) an option exercise fee payable in the form of \$35,000 in cash and \$70,000 in our common stock (approximately 3,111 shares of our common stock based on a price of \$22.50 per share) and (ii) the assumption of certain historical costs of approximately \$462,000 associated with the 56 additional patent applications acquired under the second amendment. As of July 31, 2013, approximately \$138,000 of these historical costs remained outstanding.

Strategically, we intend to maintain our relationship with Dr. Paterson and Penn to generate new intellectual property and to exploit all existing intellectual property covered by the license.

Penn is not involved in the management of our company or in our decisions with respect to exploitation of the patent portfolio.

Dr. Yvonne Paterson

Dr. Paterson is the Associate Dean for Research and Professor in the School of Nursing at the University of Pennsylvania, and former Professor of Microbiology at the University of Pennsylvania, and the inventor of our licensed technology. Dr. Paterson is a fellow of the American Academy for the Advancement of Science, and has been an invited speaker at national and international health field conferences and leading academic institutions. Dr. Paterson has served on many federal advisory boards, such as the NIH expert panel to review primate centers, the Office of AIDS Research Planning Fiscal Workshop and the Allergy and Immunology NIH Study Section. She has written over one hundred publications in the areas of HIV, AIDS and cancer research. Dr. Paterson has trained over forty post-doctoral and doctoral students in the fields of Biochemistry and Immunology.

In the past we have entered into consulting agreements with Dr. Paterson, providing for compensation through cash payments and equity awards. Currently, we do not have a written agreement in place, but Dr. Paterson continues to consult with us on a regular basis, and we intend to continue to compensate Dr. Paterson in cash, equity awards, or a combination thereof as we deem appropriate from time to time.

Recipharm Cobra Biologics Limited (formerly Cobra Biomanufacturing PLC)

We outsource the manufacture and supply of our cervical cancer immunotherapy ADXS-HPV to Recipharm Cobra Biologics Limited, or Cobra. We began this partnership in July 2003. Cobra has extensive experience in manufacturing gene therapy and manufactures and supplies biologic therapeutics for the pharmaceutical and biotech industry. We currently have two agreements with Cobra; one to conduct ongoing stability testing of the ADXS-HPV immunotherapy that they have manufactured, and another to provide analytic services and certification necessary to import ADXS-HPV for use in the United Kingdom head and neck cancer study mentioned below.

Vibalogics GmbH

In April 2008, we entered into a series of agreements with Vibalogics GmbH in Cuxhaven Germany to provide fill and finish services for our final clinical materials that were made for our scheduled clinical trials described above. These agreements cover the fill and finish operations as well as specific tests required in order to release the clinical drug supplies for human use. We have entered into agreements with Vibalogics to produce two *Lm*-LLO immunotherapies, ADXS-PSA and ADXS-cHER2 for research and/or clinical development. As of July 31, 2013, approximately \$263,000 in invoices from Vibalogics GmbH remained outstanding. In April 2013, we entered into a settlement agreement with Vibalogics for payment of past-due amounts and intend to use a portion of the proceeds from this offering to pay down amounts owing to Vibalogics. See "Use of Proceeds."

# Numoda Corporation

On June 19, 2009, we entered into a Master Agreement and on July 8, 2009 we entered into a Project Agreement with Numoda Corporation, which we refer to as Numoda, a leading clinical trial and logistics management company, to oversee Phase 2 clinical activity with ADXS-HPV for the multicenter Phase 2 U.S. trial of ADXS-HPV in CIN 2/3 and to act as our U.S. CRO for the multicenter Phase 2 study of ADXS-HPV in recurrent cervical cancer being conducted in India. The scope of the Project Agreement covers over three years, with an estimated cost of approximately \$12.2 million for both trials. In May 2010, we issued 28,000 shares of common stock to Numoda Capital at a price per share of \$21.25 in satisfaction of \$595,000 of services rendered to us by Numoda. As of July 31, 2013, we have paid Numoda approximately \$7.6 million for clinical trial activities. The Master Agreement with Numoda terminated on June 12, 2012. The Project Agreement with Numoda continues until the project that is the subject of such agreement is completed, unless earlier terminated in accordance with the Master Agreement with Numoda.

On June 13, 2012, we entered into a stock purchase agreement with Numoda, pursuant to which we issued to Numoda 120,000 shares of our common stock at a purchase price per share of \$18.75, in exchange for the immediate cancellation of \$2,250,000 of accounts receivables owed by us to Numoda pursuant to the Master Agreement.

National Cancer Institute Gynecologic Oncology Group

On December 13, 2009, we entered into an agreement for GOG to conduct a multicenter, Phase 2 clinical trial of ADXS-HPV, our *Lm*-LLO based immunotherapy targeted to HPV, in 67 patients with recurrent or refractory cervical cancer who have failed prior cytotoxic therapy. This Phase 2 trial is being underwritten by GOG and will be conducted by GOG investigators. This patient population is similar to the patient population in the cervical cancer study being conducted in India as well as the patients in the Phase 1 trial of ADXS-HPV. Under this Clinical Trial Services Agreement, we are responsible for covering the costs of translational research and agreed to pay a total of \$8,003 per patient, with the majority of the costs of this study underwritten by GOG. This agreement shall continue in force until we receive completed case histories for all participants in the clinical trial and questions about data submitted have been resolved, unless terminated earlier upon the occurrence of certain events, including, but not limited to, the FDA imposing a permanent hold on the drug which is subject to the clinical trial, a material breach by us of the agreement that is not cured within a reasonable time period after notice of the breach is provided to us, or sixty days prior written notice by either party for any reason. As of September 2013, 13 patients are enrolled in the study.

Cancer Research U.K.

On February 9, 2010, Cancer Research U.K. (CRUK), the U.K. organization dedicated to cancer research, agreed to fund the cost of a clinical trial to investigate the use of ADXS-HPV, our *Lm*-LLO based immunotherapy targeted to HPV, for the treatment of head and neck cancer. This Phase 1 clinical trial will investigate the safety and efficacy of ADXS-HPV 6 weeks post-treatment with surgery, radiotherapy and chemotherapy — alone or in combination — in head and neck cancer patients. We will provide the study drug, with all other associated costs to be funded by CRUK. The study is to be conducted at 3 sites in the United Kingdom (The Royal Liverpool University Hospital, Liverpool, U.K., the Royal Marsden Hospital, London, U.K., and the University Hospital of Wales, Cardiff, U.K.). As of September 2013, 16 patients have been enrolled into the study.

School of Veterinary Medicine at the University of Pennsylvania

On August 17, 2010, we entered into a clinical trial agreement with the School of Veterinary Medicine at Penn to investigate the use of ADXS-cHER2 for the treatment of canine osteosarcoma in 15 dogs. This study commenced dosing in July of 2012 and 13 dogs have been enrolled and dosed as of August 2013.

Georgia Health Sciences University Cancer Center

On March 20, 2012, we announced the continuation of our collaboration with Dr. Samir N. Khleif, the former Chief of the Vaccines Section at the National Cancer Institute, at his new position as Director of the Georgia Health Sciences University Cancer Center in Augusta, Georgia. Dr. Khleif and his laboratory will continue to elaborate the molecular immunologic mechanisms by which live, attenuated strains of *Lm* can effect therapeutic changes in cancer and other diseases.

Brown University Oncology Group

In January 2013, we entered into an agreement with The Miriam Hospital, an affiliate of Brown University Oncology Group (BrUOG), to evaluate the safety and effectiveness of ADXS-HPV when combined with standard chemotherapy and radiation treatment for anal cancer. BrUOG will fund and conduct a Phase 1/2 study of ADXS-HPV in 25 patients with anal cancer at Brown University, M.D. Anderson Cancer Center, Montefiore Medical Center, Boston Medical Center, and other sites. Four patients have been enrolled in the study as of September 2013.

## **Intellectual Property**

Protection of our intellectual property is important to our business. We have a robust and extensive patent portfolio that protects our core technology, new constructs, inventions, and improvements. Currently, our patent portfolio includes 42 issued patents and 38 pending patent applications. All of these patents and patent

applications are assigned from Penn with the exception of 14 pending patent applications, which are owned by our company. We continuously add to this portfolio by filing applications to protect our ongoing research and development efforts. We aggressively prosecute and defend our patents and proprietary technology and have successfully defended critical patents in the European Patent Court. Our material patents that cover the use, methods, and compositions of our *Lm*-LLO immunotherapies for certain constructs including, but not limited to, ADXS-HPV, ADXS-PSA, and ADXS-cHER2, expire at various dates between 2013 and 2027, prior to available patent extensions.

Some of the key patents acquired from Penn are for the development of preclinical constructs. In 2011, we licensed a patent pertaining to antigen ISG-15 from Penn, which has been investigated as an effective immunological target for the treatment of a number of different cancers in animal models, including ovarian, colon, breast and other cancers. Other licensed patents include *Lm*-LLO immunotherapies that were found in a number of animal models to have the ability to induce therapeutic Th-1 immune responses, a response that can enhance effectiveness of immunotherapies. We have also been issued patents that protect a new strain of *Listeria* as an improvement over the strain currently in clinical testing that is more attenuated, more immunogenic and does not contain an antibiotic resistance gene.

Our approach to the intellectual property portfolio is to create significant offensive and defensive patent protection for every immunotherapy and technology platform that we develop. We endeavor to maintain a coherent and aggressive strategic approach to building our patent portfolio with an emphasis in the field of cancer vaccines.

We successfully defended our intellectual property concerning our *Lm*-based technology by contesting a challenge made by Anza Therapeutics, Inc., which we refer to as Anza, to our patent position in Europe on a claim not available in the United States. The European Patent Office, which we refer to as the EPO, Board of Appeals in Munich, Germany ruled in favor of the Trustees of Penn and us, Penn's exclusive licensee, and reversed a patent ruling that revoked a technology patent that had resulted from an opposition filed by Anza. The ruling of the EPO Board of Appeals is final and cannot be appealed. The granted claims, the subject matter of which was discovered by Dr. Yvonne Paterson, are directed to the method of preparation and composition of matter of recombinant bacteria expressing tumor antigens for the treatment of patients with cancer.

The successful development of our immunotherapies will include our ability to create and maintain intellectual property related to our product candidates.

Material patents currently underlying the license agreement with Penn are shown in the following table.

Title	Expiration	Product Candidate	Jurisdiction
Specific Immunotherapy of Cancer	18-Apr-2017	All ADXS product candidates,	United States,
Using a Live Recombinant Bacterial		including ADXS-HPV,	Germany,
Vaccine Vector		ADXS-HER2, ADXS-PSA	Switzerland,
			France, Ireland,
			UK, Belgium,
			Japan, Canada
Live, Recombinant Listeria	03-Nov-2015	All ADXS product candidates,	United States
Monocytogenes and Production of		including ADXS-HPV,	
Cytotoxic T-Cell Response		ADXS-HER2, ADXS-PSA	
Methods and Compositions for	08-Nov-2014	All ADXS product candidates,	United States
Immunotherapy of Cancer		including ADXS-HPV,	
		ADXS-HER2, ADXS-PSA	

Title	Expiration	Product Candidate	Jurisdiction
Fusion of Non-Hemolytic, Truncated	2-Aug-2020	All ADXS product candidates,	United States,
Form of Listeriolysin O to Antigens		including ADXS-HPV,	Germany,
to Enhance Immunogenicity		ADXS-HER2, ADXS-PSA	France, Great
			Britain, Israel,
			European Union
Compositions and Methods for	13-Jun-2020	All ADXS product candidates,	United States,
Enhancing Immunogenicity of		including ADXS-HPV,	Germany,
Antigens		ADXS-HER2, ADXS-PSA	United
			Kingdom,
			France,
			European
Campanitions and Mathada for	12 2022	All ADVC di-det	Union, Israel
Compositions and Methods for	13-Jun-2023	All ADXS product candidates,	United States,
Enhancing Immunogenicity of		including ADXS-HPV, ADXS-HER2, ADXS-PSA	Germany, United
Antigens		ADAS-HERZ, ADAS-PSA	Kingdom,
			France,
			European
			Union, Israel
Methods and Compositions for	08-Nov-2014	All ADXS product candidates,	United States
Immunotherapy of Cancer	00 1107 2011	including ADXS-HPV,	Office States
immunomerapy of Gameer		ADXS-HER2, ADXS-PSA	
Immunogenic Compositions	18-Nov-2017	•	<b>United States</b>
Comprising DAL/DAT Double-			
Mutant, Auxotrophic, Attenuated			
Strains of <i>Listeria</i> and their Methods			
of Use			
Isolated Nucleic Acids Comprising	18-Nov-2017		<b>United States</b>
Listeria DAL and DAT Genes			
Isolated Nucleic Acids Comprising	18-Nov-2017		United States
Listeria DAL and DAT Genes			
Immunogenic Compositions	18-Nov-2017		<b>United States</b>
Comprising DAL/DAT Double			
Mutant, Auxotrophic Attenuated			
Strains of Listeria and their Methods			
of Use			
Methods and Compositions for	13-Jul-2016	ADXS-HER2	United States
Immunotherapy of Cancer	44.0 . 44	A DAYG AIDAY	TT 1. 10
Compositions and Methods for	11-Sept-14	ADXS-HPV	United States
Treatment of Cervical Cancer	1 1	All ADVC and a 221	II.4.30.
Compositions, Methods and Kits for	1-Jan-26	All ADXS product candidates,	United States
Enhancing the Immunogenicity of a		including ADXS-HPV,	
Bacterial Vaccine Vector		ADXS-HER2, ADXS-PSA	

Title	Expiration	Product Candidate	Jurisdiction
Antibiotic Resistance Free Vaccines	30-Jan-26		United States
and Methods for Constructing the			
Same			
Antibiotic Resistance Free Vaccines and Methods for Constructing the Same	14-Jan-27		United States
Listeria-based and LLO-based	13-Jul-2016	ADXS-HER2	United States
Vaccines			
		76	

### **Governmental Regulation**

The Drug Development Process

The FDA requires that pharmaceutical and certain other therapeutic products undergo significant clinical experimentation and clinical testing prior to their marketing or introduction to the general public. Clinical testing, known as clinical trials or clinical studies, is either conducted internally by pharmaceutical or biotechnology companies or is conducted on behalf of these companies by Clinical Research Organizations, which we refer to as CROs.

The process of conducting clinical studies is highly regulated by the FDA, as well as by other governmental and professional bodies. Below, we describe the principal framework in which clinical studies are conducted, as well as describe a number of the parties involved in these studies.

*Protocols*. Before commencing clinical studies, the sponsor of an investigational new drug must typically receive governmental and institutional approval. In the United States, Federal approval is obtained by submitting an IND to the FDA and amending it for each new proposed study. The clinical research plan is known in the industry as a *protocol*. A protocol is the blueprint for each drug study. The protocol sets forth, among other things, the following:

- · Criteria for subject or patient inclusion/exclusion;
- Dosing requirements and timing;
- Tests to be performed; and
- Evaluations and data assessment.

Institutional Review Board (Ethics Committee). An institutional review board is an independent committee of professionals and lay persons which reviews clinical research studies involving human beings and is required to adhere to guidelines issued by the FDA. The institutional review board does not report to the FDA and its members are not appointed by the FDA, but its records are audited by the FDA. All clinical studies must be approved by an institutional review board. The institutional review board is convened by the site or institution where the protocol will be conducted and its role is to protect the rights of the subjects and patients in the clinical studies. It must approve the protocols to be used and then oversee the conduct of the study, including oversight of the communications which we or the CRO conducting the study at that specific site proposes to use to recruit subjects or patients, and the informed consent form which the subjects or patients will be required to sign prior to their enrollment in the clinical studies.

*Clinical Trials.* Human clinical studies or testing of an investigational new drug prior to FDA approval are generally done in three stages known as Phase 1, Phase 2, and Phase 3 testing. The names of the phases are derived from the CFR 21 that regulates the FDA. Generally, there are multiple studies conducted in each phase.

*Phase 1*. Phase 1 studies involve testing an investigational new drug on a limited number of patients. Phase 1 studies determine a drug's basic safety, maximum tolerated dose and how the drug is absorbed by, and eliminated from, the body. This phase lasts an average of six months to a year. Typically, cancer therapies are initially tested on late stage cancer patients.

*Phase* 2. Phase 2 trials involve larger numbers of patients that have been diagnosed with the targeted disease or condition. Phase 2 testing typically lasts an average of one to three years. In Phase 2, the drug is tested to determine its safety and effectiveness for treating a specific disease or condition. Phase 2 testing also involves determining acceptable dosage levels of the drug. If Phase 2 studies show that an investigational new drug has an acceptable range of safety risks and probable effectiveness, a company will continue to evaluate the investigational new drug in Phase 3 studies.

*Phase* 3. Phase 3 studies involve testing even larger numbers of patients, typically several hundred to several thousand patients. The purpose is to confirm effectiveness and long-term safety on a large scale. These studies generally last two to six years. Given the larger number of patients required to conduct Phase 3 studies, they are generally conducted at multiple sites and often times in multiple countries.

Biologic License Application. The results of the clinical trials using biologics are submitted to the FDA as part of Biologic License Application, which we refer to as BLA. Following the completion of Phase 3 studies, if the Sponsor of a potential product in the United States believes it has sufficient information to support the safety and effectiveness of the investigational new drug, the Sponsor submits a BLA to the FDA requesting that the investigational new drug be approved for sale. The application is a comprehensive, multi-volume filing that includes the results of all preclinical and clinical studies, information about the drug's composition, and the Sponsor's plans for manufacturing, packaging, labeling and testing the investigational new drug. The FDA's review of an application is designated either as a standard review with a target review time of 10 months or a priority review with a target of 6 months. Depending upon the completeness of the application and the number and complexity of requests and responses between the FDA and the Sponsor, the review time can take months to many years, with the mean review lasting 13.1 months. Once approved, drugs and other products may be marketed in the United States, subject to any conditions imposed by the FDA.

The drug approval process is time-consuming, involves substantial expenditures of resources, and depends upon a number of factors, including the severity of the illness in question, the availability of alternative treatments, and the risks and benefits demonstrated in the clinical trials.

## Orphan Drug Designation

Under the Orphan Drug Act, the FDA may grant orphan designation to a drug or biological product intended to treat a rare disease or condition, which is generally a disease or condition that affects fewer than 200,000 individuals in the United States, or more than 200,000 individuals in the United States and for which there is no reasonable expectation that the cost of developing and making a drug or biological product available in the United States for this type of disease or condition will be recovered from sales of the product. If a sponsor demonstrates that a drug is intended to treat a rare disease or condition, the FDA grants orphan drug designation to the product for that use. The benefits of orphan drug designation can obtain substantial incentives, including research and development tax credits and exemption from user fees, enhanced access to advice from the FDA while the drug is being developed, and market exclusivity once the product reaches approval and begins sales, provided that the new product is first to market. In order to qualify for these incentives, a company must apply for designation of its product as an "Orphan Drug" and obtain approval from the FDA. Orphan product designation does not convey any advantage in or shorten the duration of the regulatory review and approval process. A drug that is approved for the orphan drug designated indication is granted seven years of orphan drug exclusivity. During that period, the FDA generally may not approve any other application for the same product for the same indication, although there are exceptions, most notably when the later product is shown to be clinically superior to the product with exclusivity.

In June 2013, we filed three applications for Orphan Drug Designation with the FDA for ADXS-HPV for treatment of anal cancer (granted August 2013), invasive cervical cancer (denied in October 2013 as the target population estimate exceeded the statutory maximum allowed; appealed October 2013), and head and neck cancer (pending).

Orphan drug status in the European Union has similar but not identical benefits in that jurisdiction. The applicable exclusivity period, for example, is ten years in Europe, and can be reduced to six years if the drug no longer meets the criteria for orphan drug designation or if the drug is sufficiently profitable so that market exclusivity is no longer justified.

## Breakthrough Therapy Designation

On July 9, 2012 the Food and Drug Administration Safety and Innovation Act was signed. FDASIA Section 902 provides for a new designation — Breakthrough Therapy Designation. A breakthrough therapy is a drug: intended alone or in combination with one or more other drugs to treat a serious or life threatening disease or condition; and preliminary clinical evidence indicates that the drug may demonstrate substantial improvement over existing therapies on one or more clinically significant endpoints, such as substantial treatment effects observed early in clinical development. If our drug is designated as breakthrough therapy, it will receive all the benefits of fast track designation (opportunities for frequent interactions with the FDA review team, opportunity for a 6-month priority review if supported by clinical data at the time of the BLA submission), potential for a review of portions of the marketing application prior to submitting a complete

BLA), intensive guidance on an efficient drug development program, organizational commitment involving senior managers at the FDA in a proactive, collaborative, cross-disciplinary review, will expedite the development and review of such drug.

Over the course of drug development, it is foreseeable that certain products in breakthrough therapy development programs will no longer be considered a breakthrough therapy. For example, a drug's development program may be granted breakthrough therapy designation using early clinical testing that shows a much higher response rate than available therapies. However, subsequent interim data derived from a larger study may show a response that is substantially smaller than the response seen in early clinical testing. Another example is where breakthrough therapy designation is granted to two drugs that are being developed for the same use. If one of the two drugs gains traditional approval, the other would not retain its designation unless its sponsor provided evidence that the drug may demonstrate substantial improvement over the recently approved drug. Additionally, if the sponsor recognizes that the development program designated as breakthrough therapy will no longer be pursued, the sponsor should inform the FDA of this change.

When breakthrough therapy designation is no longer supported by emerging data or the designated drug development program is no longer being pursued, the FDA may choose to send a letter notifying the sponsor that the program is no longer designated as a breakthrough therapy development program.

On October 7, 2013, we submitted a request for breakthrough therapy designation to the IND for ADXS-HPV in the treatment of invasive cervical cancer. The FDA is required to respond with a designation letter or a nondesignation letter within 60 calendar days of receipt of the request.

### Non-U.S. Regulation

Before our products can be marketed outside the United States, they are subject to regulatory approval of the respective authorities in the country in which the product should be marketed. The requirements governing the conduct of clinical trials, product licensing, pricing and reimbursement vary widely from country to country. No action can be taken to market any product in a country until an appropriate application has been approved by the regulatory authorities in that country. The current approval process varies from country to country, and the time spent in gaining approval varies from that required for FDA approval. In certain countries, the sales price of a product must also be approved. The pricing review period often begins after market approval is granted. Even if a product is approved by a regulatory authority, satisfactory prices might not be approved for such product.

In Europe, marketing authorizations may be submitted at a centralized, a decentralized or national level. The centralized procedure is mandatory for the approval of biotechnology products and provides for the grant of a single marketing authorization that is valid in all European Union member states. As of January 1995, a mutual recognition procedure is available at the request of the applicant for all medicinal products that are not subject to the centralized procedure. There can be no assurance that the chosen regulatory strategy will secure regulatory approvals on a timely basis or at all.

While we intend to market our products outside the United States in compliance with our respective license agreements, we have not made any applications with non-U.S. authorities. Our current business strategy, however, includes filing three applications to request Orphan Drug Designation with the EMEA for ADX-HPV for use in the treatment of invasive cervical cancer, head and neck cancer and anal cancer.

# Manufacturing

The FDA requires that any drug or formulation to be tested in humans be manufactured in accordance with its GMP regulations. This has been extended to include any drug that will be tested for safety in animals in support of human testing. The GMPs set certain minimum requirements for procedures, record-keeping and the physical characteristics of the laboratories used in the production of these drugs.

We have entered into agreements with Cobra and Vibalogics for the manufacture of a portion of our immunotherapies. Both companies have extensive experience in manufacturing gene therapy products for investigational studies. Both companies are full service manufacturing organizations that manufacture and supply biologic based therapeutics for the pharmaceutical and biotech industry. These services include cell banking, GMP manufacturing and stability testing.

Our agreements with Vibalogics cover the manufacture of GMP material for two immunotherapies ADXS-PSA, an *Lm*-LLO immunotherapy for the treatment of prostate cancer, and ADXS-cHER2, an *Lm*-LLO immunotherapy for the treatment of HER2 overexpressing cancers (such as breast, gastric and other cancers and for canine osteosarcoma).

Our agreement with Cobra covers GMP manufacturing in several stages, including process development, manufacturing of non-GMP material for toxicology studies and manufacturing of GMP material for the Phase 1 and Phase 2 trials.

## Competition

The biotechnology and biopharmaceutical industries are characterized by rapid technological developments and a high degree of competition. As a result, our actual or proposed immunotherapies could become obsolete before we recoup any portion of our related research and development and commercialization expenses. The biotechnology and biopharmaceutical industries are highly competitive, and this competition comes from both biotechnology firms and from major pharmaceutical companies, including: Aduro Biotech, Agenus Inc., Bristol-Myers Squibb, Celgene Corporation, Celldex Therapeutics, Dendreon Corporation, Inovio Pharmaceutical Inc., Oncolytics Biotech Inc., Oncothyreon Inc., et al., each of which is pursuing cancer vaccines and/or immunotherapies.

Many of these companies have substantially greater financial, marketing, and human resources than we do (including, in some cases, substantially greater experience in clinical testing, manufacturing, and marketing of pharmaceutical products). We also experience competition in the development of our immunotherapies from universities and other research institutions and compete with others in acquiring technology from such universities and institutions. In addition, certain of our immunotherapies may be subject to competition from investigational new drugs and/or products developed using other technologies, some of which have completed numerous clinical trials.

Our competition will be determined in part by the potential indications for which drugs are developed and ultimately approved by regulatory authorities. Additionally, the timing of market introduction of some of our potential immunotherapies or of competitors' products may be an important competitive factor. Accordingly, the speed with which we can develop immunotherapies, complete preclinical testing, clinical trials and approval processes and supply commercial quantities to market are expected to be important competitive factors. We expect that competition among products approved for sale will be based on various factors, including product efficacy, safety, reliability, availability, price and patent position.

## **Employees**

As of October 16, 2013, we had 14 employees, all of which were full time employees. None of our employees is represented by a labor union, and we consider our relationship with our employees to be good.

Because we intend to continue to outsource many functions, we do not anticipate any significant increase in the number of employees in the clinical area and the research and development area to support clinical requirements, and in the general and administrative and business development areas over the next two years, even as we expand our research and development activities.

## **Description of Property**

Our corporate offices are currently located at 305 College Road East, Princeton, New Jersey 08540. On April 1, 2011, we entered into a Sublease Agreement for such office, which is an approximately 10,000 square foot leased facility in Princeton, NJ approximately 12 miles south of our prior location. The agreement has a termination date of November 29, 2015.

On March 13, 2013, we entered into a modification of the Sublease Agreement whereby all unpaid accrued lease amounts and future lease amounts through June 30, 2013, which we estimated to be approximately \$450,000, would be satisfied by a payment in total of \$200,000, with \$100,000 paid on March 13, 2013 and \$100,000 payable upon the consummation of a future capital raising transactions. Accordingly, we intend to use proceeds from this offering to pay this obligation. See "Use of Proceeds." In addition, lease payments for the period July 1, 2013 through November 30, 2015 was reduced to a total of \$20,000 per month.

### **Legal Proceedings**

On March 22, 2013, we were notified that a lawsuit against Advaxis had been filed by Brio Capital L.P., which we refer to as Brio, in the Supreme Court of the State of New York, County of New York, titled Brio Capital L.P. v. Advaxis Inc., Case No. 651029/2013, which we refer to as the Action. The complaint in the Action alleges, among other things, that Advaxis breached the terms of certain warrants to purchase shares of our common stock that we originally issued to Brio on October 17, 2007 and on June 18, 2009, each at an initial exercise price of \$25.00 per share, and that Brio has suffered damages as a result thereof. Brio's complaint seeks (i) a preliminary and permanent injunction directing us to issue to Brio 21,742 shares of our common stock, along with the necessary corporate resolutions and legal opinions to enable Brio to sell such common stock publicly without restriction; and (ii) damages of at least \$500,000 (in an amount to be determined at trial), along with interest, costs and attorneys' fees related to the Action. On April 15, 2013, in partial settlement of the Brio lawsuit, we issued 21,742 shares of common stock and provided certain corporate resolutions and legal opinions necessary to enable Brio Capital L.P. to sell such common stock publicly without restriction. On September 18, 2013, we entered into a non-binding settlement agreement with Brio Capital L.P. to settle the remaining claims under the Action, which agreement will become binding only when approved by the court at a fairness hearing. Under the non-binding agreement, we agreed to issue Brio Capital L.P. \$250,000 in shares of our common stock based on a volume weighted average price and Brio Capital L.P. agreed to trading restrictions in respect of such shares of our common stock. Prior to the fairness hearing, we may pay Brio Capital L.P. in cash. The non-binding agreement is null and void if the application for the fairness hearing is not made prior to November 11, 2013 and if the hearing does not occur on or before November 30, 2013, among other items.

In addition to the foregoing, we are from time to time involved in legal proceedings in the ordinary course of our business. We do not believe that any of these claims and proceedings against us is likely to have, individually or in the aggregate, a material adverse effect on our financial condition or results of operations.

### MANAGEMENT

The following are our current executive officers and directors and their respective ages and positions as of October 16, 2013:

Name	Age	Position			
Executive Officers					
Daniel J. O'Connor	49	Chief Executive Officer, President and Director			
Mark J. Rosenblum	60	Chief Financial Officer, Senior Vice President and Secretary			
Robert G. Petit	53	Chief Scientific Officer, Executive Vice President			
Chris L. French	55	Executive Director of Medical Affairs, Vice President			
Non-Employee Directors					
Dr. James Patton	56	Chairman of the Board			
Roni Appel	47	Director			
Richard Berman	71	Director			
Dr. Thomas McKearn	65	Director			
Thomas A. Moore	62	Director			
Dr. David Sidransky	53	Director			

#### **Executive Officers**

Daniel J. O'Connor. Mr. O'Connor joined our company on January 1, 2013, as our Senior Vice President, Corporate Development and Chief Legal Officer and was appointed our Executive Vice President effective May 3, 2013 and our Chief Executive Officer and President effective August 19, 2013. Mr. O'Connor also joined the Board of Directors on August 19, 2013. Mr. O'Connor has 15 years of executive, legal, and regulatory experience in the biopharmaceutical industry with ImClone Systems, PharmaNet (now Inventive Health Clinical) and Bracco Diagnostics. Joining ImClone in 2003, Mr. O'Connor supported the clinical development, launch, and commercialization of ERBITUX(R). As ImClone's senior vice president, general counsel, and secretary, he played a key role in resolving numerous issues facing ImClone, including extensive licensing negotiations, in advance of the company being sold to Eli Lilly and Company in 2008. Prior to joining ImClone, Mr. O'Connor was PharmaNet's general counsel and instrumental in building the company from a start-up contract research organization to an established world leader in clinical research. Mr. O'Connor was also a criminal prosecutor in New Jersey and gained leadership experience as a Captain in the U.S. Marines, serving in the Persian Gulf in 1990. Most recently, from 2009 to 2013, Mr. O'Connor was the vice president and general counsel of Bracco Diagnostics, a large private pharmaceutical and medical device company. Mr. O'Connor's extensive background in the biopharmaceutical industry, as well as legal, executive and regulatory experience make him particularly qualified to serve as our director.

*Mark J. Rosenblum.* Effective as of January 5, 2010, Mr. Rosenblum joined our company as our Chief Financial Officer, Senior Vice President and Secretary. From August 1985 through June 2003, Mr. Rosenblum was employed by Wellman, Inc., a public chemical manufacturing company. Between 1996 and 2003, Mr. Rosenblum was the Chief Accounting Officer, Vice President and Controller at Wellman, Inc. Mr. Rosenblum was the Chief Financial Officer of HemobioTech, Inc., a public company primarily engaged in the commercialization of human blood substitute technology licensed from Texas Tech University, from April 1, 2005 until December 31, 2009. Mr. Rosenblum holds both a Masters in Accountancy and a B.S. degree from the University of South Carolina. Mr. Rosenblum is a certified public accountant.

Robert G. Petit, Ph.D. Dr. Petit joined our company in October 2010 and was appointed Chief Scientific Officer effective May 3, 2013 and named an Executive Vice President on August 19, 2013. Dr. Petit has 25 years of experience in all medical and scientific aspects of pharmaceutical development with a particular focus on immunotherapy for cancer. His diverse professional experience includes discovery, translational development, selection of candidate drugs, licensing due diligence, design and conduct of complete U.S. and international clinical development programs from preclinical through Phase 4. He has designed, planned, and executed U.S. and global clinical development programs for 13 drugs, three immunotherapies, two cellular immunotherapies, and five therapeutic vaccine programs. He has experience with five New Drug Application/Biologic License Application filings and significant regulatory interactions

with FDA/Health Ministries. He has held several INDs and has been awarded several U.S. and international patents. His industry experience has been gained within large pharma, mid-sized specialty pharma, and small biopharma. Dr. Petit joined Advaxis from Bristol-Myers Squibb, where he served from December 2005 to October 2010 as the U.S. Medical Lead for Yervoy (Ipilimumab), Director of Medical Strategy for New Oncology Products, and Director of Global Clinical Research. Before Bristol Myers-Squibb, Robert was the Vice President of Clinical Development at both MGI Pharma and Aesgen Inc., following several years within the Pharmacia organization. Dr. Petit co-founded the Cancer Immunotherapy Program at St. Luke's Hospital in Milwaukee and was Assistant Professor of Pathology and Laboratory Medicine at the University of Wisconsin Medical School. Dr. Petit received his doctorate from the Ohio State University College of Medicine in Immunology and Medical Microbiology with a focus on Viral Oncology.

Chris L. French, MBA. Ms. French joined our company in June 2011 and is our Executive Director of Medical Affairs and was named Vice President in August 2013. Ms. French joined us from Bristol Myers-Squibb where she was U.S. Director of Oncology Scientific Communications and medical strategy lead in U.S. Oncology Medical Affairs New Products from November 2007 to April 2011. Ms. French has over 20 years of basic science research and pharmaceutical experience in drug development in start-up, midsize and large pharmaceutical companies. She has held management positions in medical affairs, regulatory affairs, scientific communications, drug development, and business development. Prior to BMS, Ms. French was the Senior Director of Program Management at MGI Pharma; Vice President of Regulatory and Scientific Affairs at Aesgen and the Director of the Dermatology Business Unit at Atrix, Inc.

## **Non-Employee Directors**

Dr. James P. Patton. Dr. Patton has served as a member of our Board of Directors since our business combination with Great Expectations and Associates, Inc. in November 2004 and as Chairman of our Board of Directors from November 2004 until December 31, 2005 and again since August 19, 2013. Dr. Patton was the Chief Executive Officer of Great Expectations and Associates, Inc. from February 2002 to November 2002. Since February 1999, Dr. Patton has been the Vice President of Millennium Oncology Management, Inc., which provides management services for radiation oncology care to four sites. Dr. Patton has been a trustee of Dundee Wealth US, a mutual fund family, since October 2006. He is a founder and has been chairman of VAL Health, LLC, a health care consultancy, from 2011 to the present. In addition, he was President of Comprehensive Oncology Care, LLC since 1999, a company that owned and operated a cancer treatment facility in Exton, Pennsylvania until its sale in 2008. From February 1999 to September 2003, Dr. Patton also served as a consultant to LibertyView Equity Partners SBIC, LP, a venture capital fund based in Jersey City, New Jersey. From July 2000 to December 2002, Dr. Patton served as a director of Pinpoint Data Corp. From February 2000 to November 2000, Dr. Patton served as a director of Healthware Solutions. From June 2000 to June 2003, Dr. Patton served as a director of LifeStar Response. He earned his B.S. from the University of Michigan, his Medical Doctorate from Medical College of Pennsylvania, and his M.B.A. from the University of Pennsylvania's Wharton School. Dr. Patton was also a Robert Wood Johnson Foundation Clinical Scholar. He has published papers regarding scientific research in human genetics, diagnostic test performance and medical economic analysis. Dr. Patton's experience as a trustee and consultant to funds that invest in life science companies provide him with the perspective from which we benefit. Additionally, Dr. Patton's medical experience and service as a principal and director of other life science companies make Dr. Patton particularly qualified to serve as our director.

Roni A. Appel. Mr. Appel has served as a member of our Board of Directors since November 2004. He was our President and Chief Executive Officer from January 1, 2006 and Secretary and Chief Financial Officer from November 2004, until he resigned as our Chief Financial Officer on September 7, 2006 and as our President, Chief Executive Officer and Secretary on December 15, 2006. From December 15, 2006 to December 2007, Mr. Appel served as a consultant to us. Mr. Appel currently is a self-employed consultant. Previously, he served as Chief Executive Officer of Anima Cell Metrology Ltd., from 2008 through January 31, 2013. From 1999 to 2004, he was a partner and managing director of LV Equity Partners (f/k/a LibertyView Equity Partners). From 1998 until 1999, he was a director of business development at Americana Financial Services, Inc. From 1994 to 1998, he was an attorney and completed his MBA at Columbia University. Mr. Appel's longstanding service with us and his entrepreneurial investment career in early stage biotech businesses qualify him to serve as our director.

Richard J. Berman. Mr. Berman has served as a member of our Board of Directors since September 1, 2005. Richard Berman's business career spans over 35 years of venture capital, senior management and merger & acquisitions experience. In the past 5 years, Mr. Berman has served as a director and/or officer of over a dozen public and private companies. From 2006 to 2011, he was Chairman of National Investment Managers, a company with \$12 billion in pension administration assets. In 2012, he became vice chairman of Energy Smart Resources, Inc. From 1998 to 2012, Mr. Berman served as a Director of Easy Link Int'l. Mr. Berman is currently a director of three public companies: Advaxis, Inc., Neostem, Inc. (since 2005), and Lustros, Inc. (since 2012). From 1998 to 2000, he was employed by Internet Commerce Corporation (now Easylink Services) as Chairman and CEO. Previously, Mr. Berman worked at Goldman Sachs; was Senior Vice President of Bankers Trust Company, where he started the M&A and Leveraged Buyout Departments; created the largest battery company in the world in the 1980s by merging Prestolite, General Battery and Exide to form Exide Technologies (XIDE); helped to create what is now Soho (NYC) by developing five buildings; and advised on over \$4 billion of M&A transactions (completed over 300 deals). He is a past Director of the Stern School of Business of NYU where he obtained his B.S. and M.B.A. He also has US and foreign law degrees from Boston College and The Hague Academy of International Law, respectively. Mr. Berman's extensive knowledge of our industry, his role in the governance of publicly held companies and his directorships in other life science companies qualify him to serve as our director.

*Dr. Thomas J. McKearn.* Dr. McKearn has served as a member of our Board of Directors since our business combination with Great Expectations and Associates, Inc. in November 2004. Dr. McKearn served as a director of Great Expectations and Associates, Inc. between July 2002 and November 2004. He brings more than 30 years of experience in the translation of biotechnology science into oncology products. As one of the founders of Cytogen Corporation in 1981 and later its Chief Executive Officer, an Executive Director of Strategic Science and Medicine at Bristol-Myers Squibb, then for ten years, from April 2002 to August 2012, at Agennix, Inc. (formerly GPC-Biotech) as VP of Medical Affairs and later as the VP of Strategic Clinical Affairs, and now as the President, Research & Development at Onconova since September 2012, he has worked to bring the most innovative laboratory findings into the clinic and through the FDA regulatory process for the benefit of cancer patients who need better ways to cope with their afflictions. Prior to entering the biotechnology industry in 1981, Dr. McKearn received his medical, graduate and post-graduate training at the University of Chicago and served on the faculty of the Medical School at the University of Pennsylvania. Dr. McKearn's experience in managing life science companies, his knowledge of medicine and his commercialization of biotech products qualify him to serve as our director.

**Thomas A. Moore.** Mr. Moore was appointed to our Board of Directors as an independent director in September 2006 served as our Chief Executive Officer and Chairman of the Board from December 2006 through August 19, 2013. Previously, from June 2002 to June 2004, Mr. Moore was President and Chief Executive Officer of Biopure Corporation, a developer of oxygen therapeutics that are intravenously administered to deliver oxygen to the body's tissues. From 1996 to November 2000, he was President and Chief Executive Officer of Nelson Communications. Previously, Mr. Moore had a 23-year career with the Procter & Gamble Company in multiple managerial positions, including President of Health Care Products where he was responsible for prescription and over-the-counter medications worldwide, and group vice president of the Procter & Gamble Company. Mr. Moore's extensive business, managerial, executive and leadership experience in the healthcare industry make him particularly qualified to serve as our director.

On September 14, 2005, a civil action captioned Securities & Exchange Commission v. Biopure Corp. et al., No. 05-11853-PBS (D. Mass.) was filed alleging that Mr. Moore made and approved misleading public statements about the status of FDA regulatory proceedings concerning a product manufactured by his former employer, Biopure Corp. Mr. Moore vigorously defended the action. On December 11, 2006, the SEC and Mr. Moore jointly sought a continuance of all proceedings based upon a tentative agreement in principle to settle the SEC action. The SEC's Commissioners approved the terms of the settlement, and the court formally adopted the settlement. Under the terms of settlement, Mr. Moore paid a \$120,000 fine to the SEC.

**Dr. David Sidransky.** Dr. David Sidransky has served as a member of our Board of Directors since July 2013. Dr. Sidransky is also the Director of the Head and Neck Cancer Research Division at Johns Hopkins University School of Medicine and is a Professor of Oncology, Otolaryngology — Head and Neck Surgery, Cellular & Molecular Medicine, Urology, Genetics, and Pathology at Johns Hopkins University and Hospital.

In the field of oncology, Dr. Sidransky is one of the most highly-cited researchers in clinical and medical journals in the world, with over 400 peer-reviewed publications in the past decade. He has also contributed to more than 60 cancer reviews and chapters. Dr. Sidransky is a founder of a number of biotechnology companies and holds numerous biotechnology patents. He has served as Vice Chairman of the Board of Directors of ImClone Systems, Inc., a global biopharmaceutical company committed to advancing oncology care, and was a director, until its merger with Eli Lilly, Dr. Sidransky remains Chairman of Tamir Biotechnology, and Chairman of Champions Oncology, Inc., and serves on the Boards of Directors of KV Pharmaceutical Company and Rosetta Genomics. Dr. Sidransky is serving and has served on scientific advisory boards of MedImmune, Roche, Amgen and Veridex, LLC (a Johnson & Johnson diagnostic company), among others. From 2005 to 2008, Dr. Sidransky served as Director of the American Association for Cancer Research (AACR) and was the Chairperson of the first and second (September 2006 and 2007) AACR International Conferences on Molecular Diagnostics in Cancer Therapeutic Development: Maximizing Opportunities for Individualized Treatment. Dr. Sidransky is the recipient of many awards and honors, including the 1997 Sarstedt International Prize from the German Society of Clinical Chemistry, the 1998 Alton Ochsner Award Relating Smoking and Health by the American College of Chest Physicians, and the 2004 Hinda and Richard Rosenthal Award from the AACR. Dr. Sidransky is certified in Internal Medicine and Medical Oncology by the American Board of Medicine. Dr. Sidransky received his bachelor's degree from Brandeis University and his medical degree from the Baylor College of Medicine. Dr. Sidransky's extensive medical background and biotechnology experience, combined with his leadership role at a prominent academic institution and role as a director at other public companies make Dr. Sidransky particularly qualified to serve as our director.

## **Director Independence**

In accordance with the disclosure requirements of the SEC, and because the OTCQB Marketplace, does not have its own rules for director independence, we have adopted The NASDAQ Stock Market listing standards for independence effective April 2010. Although we are not presently listed on any national securities exchange, each of our directors, other than Messrs. O'Connor and Moore, is independent in accordance with the definition set forth in the rules of The NASDAQ Stock Market. Each current member of each of our Board committees (other than our Research and Development Committee) is an independent director under The NASDAQ Stock Market standards applicable to such committees. The Board considered the information included in transactions with related parties as outlined below along with other information the Board considered relevant, when considering the independence of each director.

### **Audit Committee**

The Audit Committee of our Board of Directors is currently composed of three directors, all of whom satisfy the independence and other standards for Audit Committee members under the rules of The NASDAQ Stock Market (although our securities are not listed on The NASDAQ Stock Market but are quoted on the OTCQB Marketplace). For fiscal 2012, the Audit Committee was composed of Mr. Berman and Dr. Patton, with Mr. Berman serving as the Audit Committee's financial expert as defined under Item 407 of Regulation S-K of the Securities Act of 1933, as amended, which we refer to as the Securities Act. Mr. Appel was appointed to the Audit Committee in August 2013.

The Audit Committee operates under a written Audit Committee Charter, which is available to stockholders on our website at <a href="http://www.advaxis.com/investors/corporate-governance/">http://www.advaxis.com/investors/corporate-governance/</a>.

## **Compensation Committee**

The Compensation Committee of our Board of Directors currently consists of Messrs. Appel and Berman and Dr. Sidransky. For fiscal 2012, the Compensation Committee was composed of Mr. Berman and Dr. McKearn. In August 2013, our Board appointed the current members.

The Compensation Committee operates under a written Compensation Committee Charter, which is available to stockholders on our website at <a href="http://www.advaxis.com/investors/corporate-governance/">http://www.advaxis.com/investors/corporate-governance/</a>.

## **Nominating and Corporate Governance Committee**

The Nominating and Corporate Governance Committee of our Board of Directors currently consists of Mr. Berman and Dr. Patton. For fiscal 2012, the Nominating and Corporate Governance Committee was composed of Mr. Berman and Mr. Moore. Dr. Patton was appointed to replace Mr. Moore on this Committee in April 2013.

The Nominating and Corporate Governance Committee operates under a written Nominating and Corporate Governance Committee Charter, which is available to stockholders on our website at <a href="http://www.advaxis.com/investors/corporate-governance/">http://www.advaxis.com/investors/corporate-governance/</a>.

## **Research and Development Committee**

The Research and Development Committee was established in August 2013 with the purpose of providing advice and guidance to the Board on scientific and medical matters and development. The Research and Development Committee currently consists of Dr. Sidransky (Chairman), Dr. McKearn and Mr. Moore. The Research and Development Committee operates under a written charter, which is available on our web-site at <a href="http://www.advaxis.com/investor/corporate-governance/">http://www.advaxis.com/investor/corporate-governance/</a>.

#### EXECUTIVE AND DIRECTOR COMPENSATION

### **Summary Compensation Table**

The following table sets forth the information as to compensation paid to or earned by our then Chief Executive Officer and our two other most highly compensated executive officers during the fiscal years ended October 31, 2012 and 2011. These individuals are referred to in this proxy statement as our named executive officers. As none of our named executive officers received nonequity incentive plan compensation or nonqualified deferred compensation earnings during the fiscal years ended October 31, 2012 and 2011, we have omitted those columns from the table.

Name and Principal Position	Fiscal Year	Salary	Bonus	Stock Award(s	s)	Option Award(s) <sup>(1)</sup>	c	All Other ompensation		Total
Thomas A. Moore,	2012	\$ 350,000	 _	_		592,000 <sup>(6)</sup>	\$	43,985 <sup>(2)</sup>	\$ 9	985,985
Former CEO and Chairman <sup>(a)</sup>	2011	\$ 350,000	_	_		_	\$	21,294 <sup>(2)</sup>	\$ 3	371,294
Dr. John Rothman,	2012	\$ 275,000	_	\$30,000	3) (	444,000 <sup>(7)</sup>	\$	33,516 <sup>(4)</sup>	\$	782,516
Former Executive VP of Science & Operations <sup>(b)</sup>	2011	\$ 275,000	\$ 83,000	\$30,000	3) (	· —	\$	34,665 <sup>(4)</sup>	\$ 4	422,665
Mark J. Rosenblum	2012	\$ 250,000	_	\$ —	9	310,800 <sup>(8)</sup>	\$	21,335 <sup>(5)</sup>	\$ !	582,135
Chief Financial Officer	2011	\$ 250,000	\$ 72,000	\$ —		_	\$	19,211 <sup>(5)</sup>	\$	341,211

- (a) Mr. Moore resigned as CEO and Chairman (but remains a Director) effective August 19, 2013. We have also entered into a consulting agreement with Mr. Moore effective August 19, 2013.
- (b) On March 6, 2013, we announced the departure of Dr. John Rothman effective March 1, 2013 Dr. Rothman will continue to assist us as a consultant for a period of one year.
- (1) The amounts shown in this column represent the fair value on grant date determined by multiplying the number of options granted by the closing price of our common stock on the date of grant in accordance with ASC 718. The grant date values have been determined based on the assumptions and methodologies set forth in the consolidated financial statements included in our Annual Report on Form 10-K for the fiscal year ended October 31, 2012 (Note 11, Stock Options).
- (2) Based on our cost of Mr. Moore's coverage for health care and interest received by Mr. Moore for the Moore Notes.
- (3) Represents \$30,000 of base salary paid in shares of our common stock in lieu of cash, based on the average monthly stock price.
- (4) Based on our cost of Dr. Rothman's coverage for health care and the 401K company match he received.
- (5) Based on our cost of Mr. Rosenblum's coverage for health care.
- (6) In the fiscal year ended October 31, 2012, we granted stock options to purchase 32,000 shares of our common stock to Mr. Moore in connection with services he performed. The material terms of this grant are described below under the heading "Discussion of Summary Compensation Table."
- (7) In the fiscal year ended October 31, 2012, we granted stock options to purchase 24,000 shares of our common stock to Dr. Rothman in connection with services he performed. The material terms of this grant are described below under the heading "Discussion of Summary Compensation Table."
- (8) In the fiscal year ended October 31, 2012, we granted stock options to purchase 16,800 shares of our common stock to Mr. Rosenblum in connection with services he performed. The material terms of this grant are described below under the heading "Discussion of Summary Compensation Table."

### **Discussion of Summary Compensation Table**

O'Connor Employment Agreement. On August 19, 2013, we entered into an employment agreement with Daniel J. O'Connor in connection with his appointment as our President and Chief Executive Officer, which took effect as of such date. The employment agreement provides for an initial term of three years, after which it will be automatically renewed for one year periods unless otherwise terminated by us or Mr. O'Connor upon 90 days written notice. Pursuant to the terms of the employment agreement, Mr. O'Connor is entitled to a base salary of \$295,000 per year (plus annual cost-of-living adjustments), which salary will be reviewed on an annual basis. As provided in the agreement, the Compensation Committee

elected to pay 75% of this salary in restricted stock units under the Plan so long as there is capacity under the Plan (prior to this appointment, Mr. O'Connor received approximately 75% of his compensation in the form of stock awards). Mr. O'Connor is also eligible to receive an annual bonus of 10-50% of his base salary, which amount, if any, will be determined by the Compensation Committee of the Board of Directors based on achievement of certain goals to be established by such committee and Mr. O'Connor at the beginning of each fiscal year. The employment agreement also contemplates payment of a one-time bonus in an amount to be determined by the Compensation Committee prior to September 30, 2013, if we close a financing greater than \$15,000,000 during the initial three-year term of the agreement (such as the offering contemplated hereby). We may elect to pay 50% of this one-time bonus in shares of its common stock. Mr. O'Connor remains eligible to participate in our benefit plans and receive grants of stock options and other awards under our 2011 Omnibus Incentive Plan, is entitled to 4 weeks of vacation and sick leave, as well as reimbursement of reasonable expenses incurred in fulfilling his duties under the agreement. The employment agreement grants Mr. O'Connor the right to participate in future capital raises at a 15% discount to the applicable offering price (or conversion price) of shares offered to investors during such capital raise or offering.

In the event Mr. O'Connor's employment is terminated without Just Cause, or if he voluntarily resigns with Good Reason, or if his employment is terminated due to disability (all as defined in the employment agreement), and so long as Mr. O'Connor executes a confidential separation and release agreement, in addition to the applicable base salary, plus any accrued but unused vacation time and unpaid expenses that have been earned as of the date of such termination, Mr. O'Connor is entitled to the following: 12-months of base salary and continued health and welfare benefits, full vesting of all stock options and extension of the exercise period for such stock options by two years, the issuance of all earned but unissued shares of common stock, and removal of all restrictive legends on shares that qualify for such treatment under Rule 144 of the Securities and Exchange Act of 1934 within 10 business days of the presentation of such shares to the transfer agent.

Mr. O'Connor's employment agreement also contains customary covenants regarding non-solicitation, non-compete, confidentiality and works for hire.

In September 2013, the Compensation Committee fixed the amount of Mr. O'Connor's one-time transaction bonus at \$88,500 and elected to pay 50% of this bonus in restricted stock units. Mr. O'Connor has indicated an intent to invest the cash portion of his transaction bonus into this offering. Additionally, the Compensation Committee determined not to pay any portion of Mr. O'Connor's salary in restricted stock units at this time.

*Moore Employment Agreement and Option Agreements*. We were party to an employment agreement with Mr. Moore, dated as of August 21, 2007 (memorializing an oral agreement dated December 15, 2006) through August 19, 2013, that provided that he would serve as our Chairman of the Board and Chief Executive Officer for an initial term of two years.

Under the terms of his former employment agreement, Mr. Moore was entitled to receive a base salary of \$350,000 per year, subject to annual review for increases by our Board of Directors in its sole discretion. The agreement also provided that Mr. Moore was entitled to receive family health insurance at no cost to him. Mr. Moore's former employment agreement did not provide for the payment of a bonus.

During fiscal 2012, on November 8, 2011, we granted Mr. Moore options to purchase 32,000 shares of our common stock. Each option is exercisable at \$18.50 per share. These options vest over a three year period beginning one year from the grant date.

Moore Consulting Agreement. In connection with Mr. Moore's resignation as Chairman of the Board and as CEO and President, we entered into a consulting agreement with Mr. Moore, which took effect as of August 19, 2013. Under the consulting agreement, Mr. Moore will assist the development of our veterinary program and perform the duties assigned by the CEO, the Chairman of the Board and/or Board of Directors related to strategic planning and business development, or any other matter so delegated. Mr. Moore is required to be able to commit at least 20 hours per week to his consulting duties under the agreement. The consulting agreement provides for an initial term of one year, after which it terminate unless we notify Mr. Moore of our intent to renew prior to the expiration of the initial

term, following which it will be renewed upon such terms and conditions as we may mutually agree. If we elect to continue beyond the initial term, either we or Mr. Moore may terminate at any time for any reason with or without cause upon 90 days written notice.

Pursuant to the terms of the consulting agreement, Mr. Moore is entitled to: (i) annualized compensation of \$350,000 (payable monthly, with the first payment due September 20, 2013), with 12% per annum interest accruing on payments not made in accordance with the agreed terms; (ii) reimbursement for any COBRA costs, (iii) a one-time \$100,000 payment if we close a financing greater than \$5,000,000 during the initial term of the agreement (which one-time payment may be increased to \$429,076.59 at our discretion if the financing exceeds \$15,000,000), which amounts are to be in repayment of the Moore Notes, (iv) be treated as non-employee Director for purposes of attendance fees under our Director compensation program (but not for purposes of the annual retainer), (v) receive a one-time grant of 30,000 options under the our 2011 Omnibus Incentive Plan (the "Plan") on or around November 1, 2013, and be considered in "Continuous Service" for purposes of his outstanding option awards under the Plan (as such term is defined in the Plan) and (v) reimbursement of reasonable documented travel expenses as contemplated by the consulting agreement.

The consulting agreement also provides that if we close any financing equal to or greater than \$15,000,000 but do not fully satisfy our cumulative outstanding financial obligations, if any, to Mr. Moore as described above, then we must pay the remaining balance of any such outstanding financial obligations on the earlier of: (i) six months from the date of closing; or (ii) upon the completion of an underwritten financing (not currently contemplated). However, in September 2013, Mr. Moore entered into a debt conversion and repayment agreement with our company whereby we agreed to a different repayment schedule. See "Certain Relationships and Related Transactions—Thomas Moore."

Following Mr. Moore's termination of his engagement as a consultant as provided in the agreement, Mr. Moore is entitled to payment of any earned or accrued but unpaid compensation and, provided that Mr. Moore executes a separation agreement and general release, a one-time lump sum \$350,000 disengagement payment, subject to all applicable withholdings and deductions.

The consulting agreement provides for the termination of Mr. Moore's employment agreement described above, and provides that upon termination of that employment agreement, Mr. Moore shall receive (i) accrued but unused vacation time, (ii) reimbursement of reasonable documented expenses incurred and (iii) accrued salary prior, all of which are payable in accordance with the schedule provided in the agreement.

Mr. Moore's consulting agreement also contains customary covenants regarding non-solicitation, non-compete, confidentiality, works for hire, non-disparagement, as well as a general release of liability of our company for claims, including any claims for a default on Mr. Moore's outstanding notes, that accrued prior to the date of execution of the consulting agreement.

Rothman Employment Agreement and Option Agreements. On March 6, 2013, we announced the departure of Dr. John Rothman effective March 1, 2013. Dr. Rothman will continue to assist us as a consultant for a period of one year. Dr. Rothman's 2011 and 2012 salary was \$305,000, consisting of \$275,000 in cash and \$30,000 in stock, payable in our common stock, based on the average closing stock price. We also granted Dr. Rothman options to purchase shares of our common stock pursuant to our equity compensation programs. During fiscal 2012, on November 8, 2011, we granted Dr. Rothman options to purchase 24,000 shares of our common stock. Each option is exercisable at \$18.50 per share. These options vest over a three year period beginning one year from the grant date. In connection with Mr. Rothman's departure, we agreed to vest all 62,480 options outstanding and that all such options would expire February 28, 2016.

Rothman Separation Agreement. On March 20, 2013, we entered into a Separation Agreement and General Release with Dr. Rothman, pursuant to which Dr. Rothman released us from all claims and agreed to continue to assist us as a consultant until February 28, 2014 in exchange for (i) being compensated on an hourly basis for certain project assignments as requested by us, (ii) receiving an aggregate of approximately \$275,000, paid in installments over the course of the one year consulting period, and (iii) all of the options to purchase shares of our common stock held by Dr. Rothman being fully vested with the exercise period of such options being extended until March 1, 2015.

Rosenblum Compensation. Mr. Rosenblum serves as our Chief Financial Officer, Senior Vice President and Secretary. In fiscal 2012, his salary was \$250,000 per annum, with a discretionary bonus of up to 30% of his base compensation awarded annually in March beginning in 2011. We also granted Mr. Rosenblum options to purchase shares of our common stock pursuant to our equity compensation programs. During fiscal 2012, on November 8, 2011, we granted Mr. Rosenblum options to purchase 16,800 shares of our common stock. Each option is exercisable at \$18.50 per share. These options vest over a three year period beginning one year from the grant date.

On September 4, 2013, we entered into an employment agreement with Mr. Rosenblum, which took effect as of such date. The employment agreement provides for an initial term of one year, after which it will be automatically renewed for one year periods unless otherwise terminated by us or Mr. Rosenblum upon 90 days written notice. Pursuant to the terms of the employment agreement, Mr. Rosenblum is entitled to a base salary of \$275,000 per year (plus annual cost-of-living adjustments), which salary will be reviewed on an annual basis. The Compensation Committee and Mr. Rosenblum agreed to have 7.5% of this salary paid in restricted stock units under the Plan for so long as there is capacity under the Plan. Mr. Rosenblum is also eligible to receive an annual bonus of 10-50% of his base salary, which amount, if any, will be determined by the Compensation Committee based on achievement of certain goals to be established by such committee and Mr. Rosenblum at the beginning of each fiscal year. The employment agreement also contemplates payment of a one-time bonus in an amount to be determined by September 30, 2013, in the sole discretion of the Compensation Committee if we close a financing greater than \$15,000,000 during the initial one-year term of the agreement. We may elect to pay 50% of this one-time bonus in shares of our common stock. Mr. Rosenblum remains eligible to participate in our benefit plans and receive grants of stock options and other awards under our 2011 Omnibus Incentive Plan, is entitled to four weeks of vacation and sick leave, as well as reimbursement of reasonable expenses incurred in fulfilling his duties under the agreement. The employment agreement grants Mr. Rosenblum the right to participate in future capital raises at a 15% discount to the applicable offering price (or conversion price) of shares offered to investors during such capital raise or offering.

In the event Mr. Rosenblum's employment is terminated without Just Cause, or if he voluntarily resigns with Good Reason, or if his employment is terminated due to disability (all as defined in the employment agreement), and so long as Mr. Rosenblum executes a confidential separation and release agreement, in addition to the applicable base salary, plus any accrued but unused vacation time and unpaid expenses that have been earned as of the date of such termination, Mr. Rosenblum is entitled to the following: 12-months of base salary and continued health and welfare benefits, full vesting of all stock options and extension of the exercise period for such stock options by two years, the issuance of all earned but unissued shares of common stock, and removal of all restrictive legends on shares that qualify for such treatment under Rule 144 of the Securities and Exchange Act of 1934 within 10 business days of the presentation of such shares to the transfer agent.

In September 2013, the Compensation Committee fixed the amount of Mr. Rosenblum's one-time transaction bonus at \$96,250 and elected to pay 50% of this bonus in restricted stock units. Mr. Rosenblum has indicated an intent to invest the cash portion of his transaction bonus into this offering. Additionally, the Compensation Committee determined not to pay any portion of Mr. Rosenblum's salary in restricted stock units at this time.

### **Outstanding Equity Awards at Fiscal Year-End**

The following table provides information about the number of outstanding equity awards held by our named executive officers at October 31, 2012. There are no outstanding stock awards, only outstanding option awards.

		Option Awards					
Name	Number of Securities Underlying Unexercised Options (#) Exercisable	Number of Securities Underlying Unexercised Options (#) Unexercisable	Equity Incentive Plan Awards: Number of Securities Underlying Unexercised Unearned Options (#)	Option Exercise Price (\$)	Option Expiration Date		
Thomas A. Moore	$20,000^{(1)}$	_	_	12.50	7/21/19		
	19,200	_	_	17.875	12/15/16		
	10,666	5,333 <sup>(2)</sup>	_	18.75	10/14/20		
	10,666	21,333 <sup>(3)</sup>	_	18.50	11/08/21		
Dr. John Rothman <sup>(4)</sup>	14,000	_	_	12.50	7/21/19		
	2,880	_	_	35.875	3/1/15		
	1,200	_	_	32.50	3/29/16		
	$2,400^{(5)}$	_	_	20.625	2/15/17		
	12,000	$6,000^{(6)}$	_	18.75	10/14/20		
	8,000	$16,000^{(7)}$		18.50	11/08/21		
Mark J. Rosenblum	8,000	_	_	16.1375	1/05/20		
	6,400	$3,200^{(8)}$	_	18.75	10/14/20		
	5,600	11,200		18.50	11/8/21		

- (1) Of these options, approximately 6,666 became exercisable on July 21, 2009, approximately 6,666 became exercisable on July 21, 2010 and approximately 6,666 became exercisable on July 21, 2011.
- (2) Of these options, approximately 5,333 became exercisable on October 14, 2011, approximately 5,333 became exercisable on October 14, 2012 and approximately 5,333 will become exercisable on October 14, 2013.
- (3) Of these options, approximately 10,666 became exercisable on November 8, 2012, approximately 10,666 will become exercisable on November 8, 2013 and approximately 10,666 will become exercisable on November 8, 2014.
- (4) Information for Dr. Rothman is at fiscal year-end. Subsequent to fiscal year end, in connection with Dr. Rothman's departure, we agreed to immediately vest all 62,480 outstanding options and agreed to a February 28, 2015 expiration date for all such options.
- (5) Of these options, 600 became exercisable on February 15, 2008, 150 became exercisable in each quarter from the quarter ended April 30, 2008 through the quarter ended October 31, 2010, and 150 became exercisable February 15, 2011. See Note (4) above.
- (6) Of these options, 6,000 became exercisable on October 14, 2011, 6,000 became exercisable on October 14, 2012 and 6,000 will become exercisable on October 14, 2013. See Note (4) above.
- (7) Of these options, 8,000 became exercisable on November 8, 2012, 8,000 will become exercisable on November 8, 2013 and 8,000 will become exercisable on November 8, 2014. See Note (4) above.
- (8) Of these options, 3,200 became exercisable on October 14, 2011, 3,200 became exercisable on October 14, 2012 and 3,200 will become exercisable on October 14, 2013.
- (9) Of these options, 5,600 became exercisable on November 8, 2012, 5,600 will become exercisable on November 8, 2013 and 5.600 will become exercisable on November 8, 2014.

### **Director Compensation**

All of our non-employee directors earn a combination of cash compensation and awards of shares of our common stock. For fiscal 2012, each non-employee director (other than Mr. Berman) earned 6,000 shares of our common stock per quarter. Mr. Berman, earned \$2,000 a month in shares of our common stock based on the average closing price of our common stock for the preceding month. Additionally, each non-employee director earned \$2,000 for each Board meeting attended in person and \$750 for each telephonic Board meeting. In addition, each member of a committee of the Board earned \$2,000 per meeting attended in person held on days other than Board meeting days and \$750 for each telephonic committee meeting.

On February 15, 2013 the Board of Directors elected to change its compensation policy. Beginning in fiscal 2013, non-employee directors will receive \$100,000 in compensation, of which at least 50% must be in shares of our common stock. Under his consulting agreement, Mr. Moore has agreed not to receive this retainer while his consulting agreement is in effect. Each director will elect the dollar value of stock based compensation at the beginning of each fiscal year. For each year beginning in fiscal 2014 the share price used in determining the number of shares to be issued will be the average of the 30 preceding trading days prior to November 1 of each fiscal year beginning November 1, 2013. For the fiscal year ended October 31, 2013 all non-employee directors chose to receive all \$100,000 in the form of our common stock priced at \$9.375 (the average closing price of our common stock in the 30 days prior to the February 15, 2013 decision date). Accordingly, each non-employee director will earn 10,666 shares of common stock during 2013. Additionally, for both fiscal 2012 and 2013, each non-employee director will receive 800 non-qualified stock options under our 2011 Omnibus Incentive Plan for Board or committee meetings attended in person and 400 non-qualified stock options under our 2011 Omnibus Incentive Plan for meetings attended by telephone. Stock options awarded for attendance.

The non-employee director cash compensation that was earned for the twelve months ended October 31, 2011 and 2012 was not paid. In March 2012, we issued to our non-employee directors, all earned but unissued shares earned through December 31, 2011. Non-employee director share compensation that was earned for the period from January 1, 2012 through October 31, 2012 remains unissued and unpaid.

Our employee director does not receive any compensation for his services as a director. Our consultant director receives only the attendance fees (paid in stock options) described above.

The table below summarizes the compensation that was earned by our non-employee directors for fiscal 2012. As none of our non-employee directors received option awards, non-equity incentive plan compensation, nonqualified deferred compensation earnings or other compensation during fiscal 2012, we have omitted those columns from the table.

Name	Fees Earned or Paid in Cash (\$)	Stock Awards (\$)		Total (\$)
Roni A. Appel	\$ 29,750	\$ 2,412 <sup>(1)</sup>	\$ 3	32,162
Dr. James Patton	34,000	2,412 <sup>(1)</sup>	3	36,412
Dr. Thomas McKearn	30,250	$2,412^{(1)}$	3	32,662
Richard Berman	8,750	$24,000^{(2)}$	3	32,750

- (1) Represents the grant date fair value of 48 shares of our common stock per quarter earned (but not paid or issued) multiplied by the closing price of our common stock on the last day of each quarter if the member attends at least 75% of the meetings annually.
- (2) Based on \$24,000 of compensation in the form of shares of our common stock earned but not issued to date.

## **Employee Benefit Plans**

We believe that our ability to grant equity-based awards is a valuable and necessary compensation tool that aligns the long-term financial interests of our employees, consultants and directors with the financial interests of our stockholders. In addition, we believe that our ability to grant options and other equity-based

awards helps us to attract, retain and motivate qualified personnel and service providers, and encourages them to devote their best efforts to our business and financial success. The material terms of our equity incentive plans are described below.

### 2004 Stock Option Plan

In November 2004, our Board of Directors adopted and our stockholders approved the 2004 Stock Option Plan, which we refer to as the 2004 plan. The 2004 plan provides for the grant of options to purchase up to 19,052 shares of our common stock to employees, officers, directors and consultants. Options may be either "incentive stock options" or non-qualified options under the Federal tax laws. Incentive stock options may be granted only to our employees, while non-qualified options may be issued, in addition to employees, to non-employee directors and consultants. As of February 25, 2013, all options to purchase shares of our common stock have been granted under the 2004 plan.

The 2004 plan is administered by "disinterested members" of our Board of Directors or the Compensation Committee, who determine, among other things, the individuals who will receive options, the time period during which the options may be partially or fully exercised, the number of shares of common stock issuable upon the exercise of each option and the option exercise price.

Subject to a number of exceptions, the exercise price per share of common stock subject to an incentive option may not be less than the fair market value per share of common stock on the date the option is granted. The per share exercise price of our common stock subject to a non-qualified option may be established by our Board of Directors, but will not, however, be less than 85% of the fair market value per share of common stock on the date the option is granted. The aggregate fair market value of common stock for which any person may be granted incentive stock options which first become exercisable in any calendar year may not exceed \$100,000 on the date of grant.

No stock option may be transferred by an optionee other than by will or the laws of descent and distribution, and, during the lifetime of an optionee, the option will be exercisable only by the optionee. In the event of termination of employment or engagement other than by death or disability, the optionee will have no more than three months after such termination during which the optionee will be entitled to exercise the option to the extent vested at termination, unless otherwise determined by our Board of Directors. Upon termination of employment or engagement of an optionee by reason of death or permanent and total disability, the optionee's options remain exercisable for one year to the extent the options were exercisable on the date of such termination. No similar limitation applies to non-qualified options.

All options under the 2004 plan were required to be granted within ten years from the effective date of the 2004 plan. The effective date of the 2004 plan was November 12, 2004. Subject to a number of exceptions, holders of incentive stock options granted under the 2004 plan cannot exercise these options more than ten years from the date of grant. Options granted under the 2004 plan generally provide for the payment of the exercise price in cash and may provide for the payment of the exercise price by delivery to us of shares of common stock already owned by the optionee having a fair market value equal to the exercise price of the options being exercised, or by a combination of these methods. Therefore, if it is provided in an optionee's options, the optionee may be able to tender shares of common stock to purchase additional shares of common stock and may theoretically exercise all of his stock options with no additional investment other than the purchase of his original shares. Any unexercised options that expire or that terminate upon an employee's ceasing to be employed by us become available again for issuance under the 2004 plan.

As of September 27, 2011, the date on which the Advaxis, Inc. 2011 Omnibus Incentive Plan was approved by our stockholders, no further awards may be made under the 2004 plan.

## 2005 Stock Option Plan

In June 2006 our Board of Directors adopted, and on June 6, 2006, our stockholders approved, the 2005 Stock Option Plan, which we refer to as the 2005 plan.

The 2005 plan provides for the grant of options to purchase up to 44,800 shares of our common stock to employees, officers, directors and consultants. Options may be either "incentive stock options" or non-qualified options under the Federal tax laws. Incentive stock options may be granted only to our

employees, while non-qualified options may be issued to non-employee directors, consultants and others, as well as to our employees. As of February 25, 2013, all options to purchase shares of our common stock have been granted under the 2005 plan.

The 2005 plan is administered by "disinterested members" of our Board of Directors or the Compensation Committee, who determine, among other things, the individuals who will receive options, the time period during which the options may be partially or fully exercised, the number of shares of common stock issuable upon the exercise of each option and the option exercise price.

Subject to a number of exceptions, the exercise price per share of common stock subject to an incentive option may not be less than the fair market value per share of common stock on the date the option is granted. The per share exercise price of our common stock subject to a non-qualified option may be established by our Board of Directors, but will not, however, be less than 85% of the fair market value per share of common stock on the date the option is granted. The aggregate fair market value of common stock for which any person may be granted incentive stock options which first become exercisable in any calendar year may not exceed \$100,000 on the date of grant.

Except when agreed to by our Board of Directors or the administrator of the 2005 plan, no stock option may be transferred by an optionee other than by will or the laws of descent and distribution, and, during the lifetime of an optionee, the option will be exercisable only by the optionee. In the event of termination of employment or engagement other than by death or disability, the optionee will have no more than three months after such termination during which the optionee will be entitled to exercise the option, unless otherwise determined by our Board of Directors. Upon termination of employment or engagement of an optionee by reason of death or permanent and total disability, the optionee's options remain exercisable for one year to the extent the options were exercisable on the date of such termination. No similar limitation applies to non-qualified options.

All options under the 2005 plan were required to be granted within ten years from the effective date of the 2005 plan. The effective date of the 2005 plan was January 1, 2005. Subject to a number of exceptions, holders of incentive stock options granted under the 2005 plan cannot exercise these options more than ten years from the date of grant. Options granted under the 2005 plan generally provide for the payment of the exercise price in cash and may provide for the payment of the exercise price by delivery to us of shares of common stock already owned by the optionee having a fair market value equal to the exercise price of the options being exercised, or by a combination of these methods. Therefore, if it is provided in an optionee's options, the optionee may be able to tender shares of common stock to purchase additional shares of common stock and may theoretically exercise all of his stock options with no additional investment other than the purchase of his original shares.

Any unexercised options that expire or that terminate upon an employee's ceasing to be employed by us become available again for issuance under the 2005 plan.

As of September 27, 2011, the date on which the Advaxis, Inc. 2011 Omnibus Incentive Plan was approved by our stockholders, no further awards may be made under the 2005 plan.

## 2009 Stock Option Plan

Our Board of Directors adopted the 2009 Stock Option Plan effective July 21, 2009, and recommended that it be submitted to our stockholders for their approval at the next annual meeting. On April 23, 2010, our Board of Directors approved and adopted, and on June 1, 2010 our stockholders approved, the amended and restated 2009 Stock Option Plan, which we refer to as the 2009 plan. An aggregate of 160,000 shares of our common stock (subject to adjustment by the Compensation Committee) are reserved for issuance upon the exercise of options granted under the 2009 plan. As of February 25, 2013, options to purchase 4,064 shares of our common stock are available for grant under the 2009 plan. However, due to the approval of the Advaxis, Inc. 2011 Omnibus Incentive Plan by our stockholders, on September 27, 2011, no further awards may be made under the 2009 plan (see below for details on the Advaxis Inc. 2011 Omnibus Incentive Plan).

The 2009 plan is to be administered by the Compensation Committee of our Board of Directors; provided, however, that except as otherwise expressly provided in the 2009 plan, our Board of Directors may exercise any power or authority granted to the Compensation Committee under the 2009 plan. Subject to the

terms of the 2009 plan, the Compensation Committee is authorized to select eligible persons to receive options, determine the type, number and other terms and conditions of, and all other matters relating to, options, prescribe option agreements (which need not be identical for each participant), and the rules and regulations for the administration of the 2009 plan, construe and interpret the 2009 plan and option agreements, correct defects, supply omissions or reconcile inconsistencies therein, and make all other decisions and determinations as the Compensation Committee may deem necessary or advisable for the administration of the 2009 plan.

The maximum number of shares of common stock to which options may be granted to any one individual under the 2009 plan is 48,000 (subject to adjustment by the Compensation Committee). The shares acquired upon exercise of options granted under the 2009 plan will be authorized and issued shares of our common stock. Our stockholders will not have any preemptive rights to purchase or subscribe for any common stock by reason of the reservation and issuance of common stock under the 2009 plan. If any option granted under the 2009 plan should expire or terminate for any reason other than having been exercised in full, the unpurchased shares subject to that option will again be available for purposes of the 2009 plan.

The persons eligible to receive awards under the 2009 plan are the officers, directors, employees, consultants and other persons who provide services to us or any related entity. An employee on leave of absence may be considered as still in our or a related entity's employ for purposes of eligibility for participation in the 2009 plan. All options granted under the 2009 plan must be evidenced by a written agreement. The agreement will contain such terms and conditions as the Compensation Committee shall prescribe, consistent with the 2009 plan, including, without limitation, the exercise price, term and any restrictions on the exercisability of the options granted. For any option granted under the 2009 plan, the exercise price per share of common stock may be any price determined by the Compensation Committee; however, the exercise price per share of any incentive stock option may not be less than the fair market value of the common stock on the date such incentive stock option is granted.

The Compensation Committee may permit the exercise price of an option to be paid for in cash, by certified or official bank check or personal check, by money order, with already owned shares of common stock that have been held by the optionee for at least six (6) months (or such other shares as we determine will not cause us to recognize for financial accounting purposes a charge for compensation expense), the withholding of shares of common stock issuable upon exercise of the option, by delivery of a properly executed exercise notice together with such documentation as shall be required by the Compensation Committee (or, if applicable, the broker) to effect a cashless exercise, or a combination of the above. If paid in whole or in part with shares of already owned common stock, the value of the shares surrendered is deemed to be their fair market value on the date the option is exercised.

No incentive stock option, and unless the prior written consent of our Compensation Committee is obtained (which consent may be withheld for any reason) and the transaction does not violate the requirements of Rule 16b-3 of the Exchange Act, no non-qualified stock option granted under the 2009 plan is assignable or transferable, other than by will or by the laws of descent and distribution. During the lifetime of an optionee, an option is exercisable only by him or her, or in the case of a non-qualified stock option, by his or her permitted assignee.

The expiration date of an option under the 2009 plan will be determined by Compensation Committee at the time of grant, but in no event may such an option be exercisable after 10 years from the date of grant. An option may be exercised at any time or from time to time or only after a period of time in installments, as determined by our Compensation Committee. Our Compensation Committee may in its sole discretion accelerate the date on which any option may be exercised. Each outstanding option granted under the 2009 plan may become immediately fully exercisable in the event of certain transactions, including certain changes in control of us, certain mergers and reorganizations, and certain dispositions of substantially all our assets.

Unless otherwise provided in the option agreement, the unexercised portion of any option granted under the 2009 plan shall automatically be terminated (a) three months after the date on which the optionee's employment is terminated for any reason other than (i) cause (as defined in the 2009 plan), (ii) mental or physical disability, or (iii) death; (b) immediately upon the termination of the optionee's employment for cause; (c) one year after the date on which the optionee's employment is terminated by reason of mental or

physical disability; or (d) one year after the date on which the optionee's employment is terminated by reason of optionee's death, or if later, three months after the date of optionee's death if death occurs during the one year period following the termination of the optionee's employment by reason of mental or physical disability.

Unless earlier terminated by our board, the 2009 plan will terminate at the earliest of (a) such time as no shares of common stock remain available for issuance under the 2009 plan, (b) termination of the 2009 plan by our board, or (c) the tenth anniversary of the effective date of the 2009 plan. Options outstanding upon expiration of the 2009 plan shall remain in effect until they have been exercised or terminated, or have expired.

As of September 27, 2011, the date on which the Advaxis, Inc. 2011 Omnibus Incentive Plan was approved by our stockholders, no further awards may be made under the 2009 plan.

#### 2011 Omnibus Incentive Plan

During any 12-month period, no participant in the 2011 Omnibus Incentive Plan may be granted (i) stock options or stock appreciation rights with respect to more than 32,000 shares of our common stock, or (ii) shares of restricted stock, restricted stock units, performance shares and other stock based-awards with respect to more than 32,000 shares of our common stock. The maximum amount that may be paid out as performance units with respect to any 12-month performance period is \$2,500,000 (prorated for any 12-month performance period that is less than 12 months), and with respect to any performance period that is more than 12 months, \$2,000,000 multiplied by the number of full 12 month periods that are in the performance period.

The Committee, as defined below, is authorized to adjust the limitations described above and is authorized to adjust outstanding awards (including adjustments to exercise prices of options and other affected terms of awards) in the event that a dividend or other distribution, recapitalization, forward or reverse split, reorganization, merger, consolidation, spin-off, combination, repurchase, share exchange or other similar corporate transaction or event affects our common stock so that an adjustment is appropriate. The Committee is also authorized to adjust performance conditions and other terms of awards in response to these kinds of events or in response to changes in applicable laws, regulations or accounting principles.

The persons eligible to receive awards under the 2011 Omnibus Incentive Plan are the officers, directors, employees, consultants and other persons who provide services to us on a full-time basis. The foregoing notwithstanding, only our full-time employees, or any of our parent corporations or subsidiary corporations, shall be eligible for purposes of receiving any incentive stock options.

The 2011 Omnibus Incentive Plan is to be administered by a committee designated by our Board of Directors consisting of not less than two directors (the "Committee"), provided, however, that except as otherwise expressly provided in the 2011 Omnibus Incentive Plan, our Board of Directors may exercise any power or authority granted to the Committee under the 2011 Incentive Plan. Subject to the terms of the 2011 Omnibus Incentive Plan, the Committee is authorized to select eligible persons to receive awards, determine the type, number and other terms and conditions of, and all other matters relating to, awards, prescribe award agreements, and the rules and regulations for the administration of the 2011 Omnibus Incentive Plan, construe and interpret the 2011 Omnibus Incentive Plan and award agreements, correct defects, supply omissions or reconcile inconsistencies therein, and make all other decisions and determinations as the Committee may deem necessary or advisable for the administration of the 2011 Omnibus Incentive Plan.

The Committee is authorized to grant stock options, including both incentive stock options and non-qualified stock options, and stock appreciation rights entitling the participant to receive the amount by which the fair market value of a share of our common stock on the date of exercise exceeds the grant price of the stock appreciation right. The exercise price of stock options and the grant price for stock appreciation rights are determined by the Committee, provided that such exercise or grant price may not be less than 100% of the fair market value on the grant date. The maximum term of each option or stock appreciation right, the times at which each option or stock appreciation right will be exercisable, and provisions requiring forfeiture of unexercised options or stock appreciation rights at or following termination of employment generally are fixed by the Committee, except that no option or stock appreciation right may have a term exceeding ten years. Methods of exercise and settlement and other terms of the options and stock appreciation right are

determined by the Committee. The Committee, thus, may permit the exercise price of options awarded under the 2011 Omnibus Incentive Plan to be paid in cash, shares, other awards or other property (including loans to participants).

The Committee is authorized to grant restricted stock and restricted stock units. Restricted stock is a grant of shares of our common stock which may not be sold or disposed of, and which shall be subject to such risks of forfeiture and other restrictions as the Committee may impose. An award of restricted stock units confers upon a participant the right to receive shares of our common stock or cash equal to the fair market value of the specified number of shares of our common stock covered by the restricted stock units at the end of a specified deferral period, subject to such risks of forfeiture and other restrictions as the Committee may impose. Prior to settlement, an award of restricted stock units carries no voting or dividend rights or other rights associated with share ownership, although dividend equivalents may be granted, as discussed below.

The Committee is authorized to grant dividend equivalents conferring on participants the right to receive, currently or on a deferred basis, cash, shares of our common stock, other awards or other property equal in value to dividends paid on a specific number of shares of our common stock or other periodic payments. Dividend equivalents may be granted alone or in connection with another award, may be paid currently or on a deferred basis and, if deferred, may be deemed to have been reinvested in additional shares of our common stock, awards or otherwise as specified by the Committee.

The Committee is authorized to grant shares of our common stock as a bonus free of restrictions, or to grant shares of our common stock or other awards in lieu of our obligations to pay cash under the 2011 Omnibus Incentive Plan or other plans or compensatory arrangements, subject to such terms as the Committee may specify.

The Committee or our Board of Directors is authorized to grant awards that are denominated or payable in, valued by reference to, or otherwise based on or related to shares of our common stock. The Committee determines the terms and conditions of such awards.

The Committee is authorized to grant performance awards to participants on terms and conditions established by the Committee. The performance criteria to be achieved during any performance period and the length of the performance period are determined by the Committee upon the grant of the performance award. Performance awards may be settled by delivery of cash, shares or other property, or any combination thereof, as determined by the Committee. The Committee may, in its discretion, determine that the amount payable as a performance award will be reduced from the amount of any potential award.

Awards may be settled in the form of cash, shares of our common stock, other awards or other property, in the discretion of the Committee. The Committee may require or permit participants to defer the settlement of all or part of an award in accordance with such terms and conditions as the Committee may establish, including payment or crediting of interest or dividend equivalents on deferred amounts, and the crediting of earnings, gains and losses based on deemed investment of deferred amounts in specified investment vehicles. The Committee may condition any payment relating to an award on the withholding of taxes and may provide that a portion of any shares of our common stock or other property to be distributed will be withheld (or previously acquired shares of our common stock or other property be surrendered by the participant) to satisfy withholding and other tax obligations.

The Committee may, in its discretion, accelerate the exercisability, the lapsing of restrictions or the expiration of deferral or vesting periods of any award, and such accelerated exercisability, lapse, expiration and if so provided in the award agreement or otherwise determined by the Committee, vesting shall occur automatically in the case of a "change in control" of the company, as defined in the 2011 Omnibus Incentive Plan (including the cash settlement of stock appreciation rights which may be exercisable in the event of a change in control).

Our Board of Directors may amend, alter, suspend, discontinue or terminate the 2011 Omnibus Incentive Plan or the Committee's authority to grant awards without further stockholder approval, except that stockholder approval must be obtained for any amendment or alteration if such approval is required by law or regulation or under the rules of any stock exchange or quotation system on which shares of our common stock are then listed or quoted. Thus, stockholder approval may not necessarily be required for every amendment to

the 2011 Omnibus Incentive Plan which might increase the cost of the 2011 Omnibus Incentive Plan or alter the eligibility of persons to receive awards. Stockholder approval will not be deemed to be required under laws or regulations, such as those relating to incentive stock options, that condition favorable treatment of participants on such approval, although our Board of Directors may, in its discretion, seek stockholder approval in any circumstance in which it deems such approval advisable. Unless earlier terminated by our board of directors, the 2011 Omnibus Incentive Plan will terminate at the earliest of (a) such time as no shares of our common stock remain available for issuance under the 2011 Omnibus Incentive Plan, (b) termination of the 2011 Omnibus Incentive Plan by our Board of Directors, or (c) the tenth anniversary of the effective date of the 2011 Omnibus Incentive Plan. Awards outstanding upon expiration of the 2011 Omnibus Incentive Plan shall remain in effect until they have been exercised or terminated, or have expired.

## 2011 Employee Stock Purchase Plan

Our Board of Directors adopted the Advaxis, Inc. 2011 Employee Stock Purchase Plan, which we refer to as the ESPP, on August 22, 2011, and our stockholders approved the ESPP on September 27, 2011. The ESPP initially became effective November 1, 2011. There are 40,000 shares of our common stock reserved for issuance under the ESPP. On December 14, 2011, our Board of Directors approved an amendment to the ESPP effective as of October 31, 2011. The ESPP was amended to change the first offering date that our employees were eligible to participate in the ESPP from November 1, 2011 to December 30, 2011. As of October 16, 2013, approximately 32,000 shares of our common stock are available for grant under the ESPP.

The Compensation Committee of our Board of Directors administers the ESPP. The ESPP vests the Compensation Committee with the authority to interpret the ESPP, to prescribe, amend and rescind rules and regulations relating to the ESPP, and to make all other determinations necessary or advisable for the administration of the ESPP; however, our Board of Directors may exercise that authority in lieu of the Compensation Committee. The ESPP is required to be administered in a manner consistent with Rule 16b-3 of the Exchange Act and subject to the provisions of Section 423 of the Internal Revenue Code (the "Code").

Our employees that have been designated by our Board of Directors as eligible to participate in the ESPP are eligible to become participants if they have been employed by us or any of our subsidiaries for six months and are scheduled to work at least 20 hours per week and more than five months per calendar year. Individuals who satisfy these requirements after November 1, 2011, would be eligible to become participants on the February 1, May 1, August 1, or November 1, as the case may be, immediately following their completion of these eligibility requirements. These eligible employees may become participants in the ESPP by completing an enrollment agreement and filing it with us.

The ESPP generally is implemented through a series of 24-month-long offering periods, beginning on November 1 and ending on the October 31 that is 24 months later. Shares of our common stock are available for purchase under the ESPP on periodic exercise dates within each offering period. Exercise dates are the last business days in January, April, July and October during each offering period. On the first business day of each offering period (or if later, the first day within the offering period on which a participant becomes eligible to participate), a participant is granted the option to purchase shares of our common stock on the exercise dates within that offering period.

If the share price is ever lower on an exercise date than it was on the first business day of the offering period in which that exercise date falls, then the offering period in progress ends immediately after the close of trading on that exercise date, and a new offering period begins on the next February 1, May 1, August 1 or November 1, as the case may be, and extends for a new 24-month-long period ending on January 31, April 30, July 31 or October 31, as the case may be.

No participant is eligible for the grant of any option under the ESPP if, immediately after the grant, the participant would own, directly or indirectly, stock possessing 5% or more of the total combined voting power or value of all classes of our stock or of any of our subsidiaries. Additionally, no participant may be granted any option that would permit the participant to buy our common stock that accrues at a rate that exceeds \$25,000 (based on the fair market value of our common stock on the date the option is granted) for each calendar year in which such option is outstanding at any time. Finally, no participant may purchase more than 1,333 shares of our common stock on any one exercise date.

The enrollment agreement that each participant must submit authorizes after-tax payroll deductions from the participant's compensation during each payroll period. Participants may elect a payroll deduction amount of at least 1%, and up to 15%, of their compensation. A participant may change or terminate his or her payroll deductions at any time during an offering period, but may only begin payroll deductions on specified dates.

The exercise price per share at which shares are sold in an offering under the ESPP is the lower of (i) 85% of the fair market value of a share of our common stock on the first day of the offering period or, (ii) 85% of the fair market value of a share of our common stock on the exercise date. Unless otherwise determined by the Compensation Committee, the term fair market value is defined to mean the ratio of the value traded (the price of a share of our common stock multiplied by number of shares of common stock traded) to total volume traded over the 10-day period ending on the valuation date.

A participant may withdraw from participation in the ESPP at any time by completing a withdrawal form and delivering it to us. If a participant's employment terminates for any reason, he or she is treated as having withdrawn from the ESPP. All options granted to the participant under the ESPP, but not yet exercised, automatically terminate, and no further purchases of common stock are made for the participant's account following the effectiveness of the participant's withdrawal. After a participant withdraws, or is treated as having withdrawn, the participant is not permitted to participate again in the ESPP until the next entry date that is at least six months after his or her date of withdrawal. In order to rejoin the ESPP, a former participant must submit a new enrollment agreement.

The ESPP will terminate following the last exercise date before 10<sup>th</sup> anniversary of its effective date, or if sooner, on the date on which all shares reserved for issuance under the ESPP have been sold. Additionally, our Board of Directors may terminate the ESPP earlier. Our Board of Directors or the Compensation Committee may amend the ESPP at any time, provided that no amendment may change any option in a way that adversely affects the rights of the holder of the option, no amendment may in any way cause rights issued under the ESPP to fail to meet the requirements for employee stock purchase plans under Section 423 of the Code, and no amendment may cause the ESPP to fail to comply with Rule 16b-3 under the Exchange Act. To the extent necessary to comply with Rule 16b-3 under the Exchange Act, Section 423 of the Code, or any other applicable law or regulation, we will obtain stockholder approval of any such amendment.

40,000 shares of our common stock are reserved for issuance under the ESPP. That amount will be increased each year by the lowest of (i) 4,000 shares, (ii) one percent of all shares of common stock outstanding at the end of the previous year, or (iii) an amount determined by the board. If any option granted under the ESPP expires or terminates for any reason without having been exercised in full, the unpurchased shares subject to that option will again be available for issuance under the ESPP.

The ESPP provides for appropriate adjustment of the number of shares of common stock for which options may be granted, the number of shares subject to outstanding options and the exercise price of outstanding options in the event of any increase or decrease in the number of issued and outstanding shares of our common stock as a result of one or more reorganizations, restructurings, recapitalizations, reclassifications, stock splits, reverse stock splits, or stock dividends.

### SECURITY OWNERSHIP OF CERTAIN BENEFICIAL OWNERS AND MANAGEMENT

The following table sets forth certain information with respect to the beneficial ownership of our common stock as of October 16, 2013 of:

- each person who is known by us to be the beneficial owner of more than 5% of our outstanding common stock;
- each of our directors:
- each of our named executive officers and current executive officers; and
- all of our current directors and executive officers as a group.

As used in the table below and elsewhere in this prospectus, the term beneficial ownership with respect to our common stock consists of sole or shared voting power (which includes the power to vote, or to direct the voting of shares of our common stock) or sole or shared investment power (which includes the power to dispose, or direct the disposition of, shares of our common stock) through any contract, arrangement, understanding, relationship or otherwise, including a right to acquire such power(s) during the 60 days following October 16, 2013.

Unless otherwise indicated in the footnotes to this table, and subject to community property laws where applicable, we believe each of the stockholders named in this table has sole voting and investment power with respect to the shares indicated as beneficially owned. Applicable percentages are based on 6,036,045 shares of common stock outstanding as of October 16, 2013, plus 5,750,000 shares being offered hereby and 783,333 shares we agreed to issue to JMJ Financial, and adjusted as required by the rules promulgated by the SEC. Unless otherwise indicated, the address for each of the individuals and entities listed in this table is 305 College Road East, Princeton, New Jersey 08540.

Name and Address of Beneficial Owner	Number of Shares of Common Stock Beneficially Owned	Percentage of Class Beneficially Owned
Thomas A. Moore	332,408 <sup>(1)</sup>	2.6%
Roni A. Appel	76,023 <sup>(2)</sup>	*
Richard Berman	$20,400^{(3)}$	*
Dr. James Patton	79,887 <sup>(4)</sup>	*
Dr. Thomas McKearn	28,820 <sup>(5)</sup>	*
Dr. John Rothman	80,761 <sup>(6)</sup>	*
Dr. David Sidransky	0	*
Daniel J. O'Connor	55,961 <sup>(7)</sup>	*
Chris L. French	27,335 <sup>(8)</sup>	*
Dr. Robert G. Petit	27,087 <sup>(9)</sup>	*
Mark J. Rosenblum	43,396 <sup>(10)</sup>	*
All Current Directors and Executive Officers as a Group (10 people)	691,317 <sup>(11)</sup>	5.3%

- \* Less than 1%.
- (1) Represents 165,368 issued shares of our common stock, options to purchase 87,200 shares of our common stock exercisable within 60 days and warrants to purchase 79,840 shares of our common stock exercisable within 60 days (assuming conversion of \$162,659 of principal amount of Moore Notes into shares and warrants upon the closing of this offering at the public offer price of \$4.00 per share and \$0.001 per warrant).
- (2) Represents 44,523 issued shares of our common stock and options to purchase 31,500 shares of our common stock exercisable within 60 days.
- (3) Represents options to purchase 20,400 shares of our common stock exercisable within 60 days.
- (4) Represents 62,909 issued shares of our common stock, options to purchase 15,200 shares of our common stock exercisable within 60 days, and warrants to purchase 1,778 shares of our common stock exercisable within 60 days.

- (5) Represents 13,220 issued shares of our common stock and options to purchase 15,600 shares of our common stock exercisable within 60 days.
- (6) Represents 18,281 issued shares of our common stock and options to purchase 62,480 shares of our common stock exercisable within 60 days. On March 6, 2013, we announced the departure of Dr. John Rothman effective March 1, 2013. Dr. Rothman will continue to assist us as a consultant for a period of one year.
- (7) Represents 21,091 issued shares of our common stock, options to purchase 6,667 shares of our common stock exercisable within 60 days, 26,425 shares earned but not yet issued and warrants to purchase 1,778 shares of our common stock exercisable within 60 days. Does not include shares or warrants (or shares issuable upon exercise thereof) that the individual has indicated an intent to purchase in this offering.
- (8) Represents 6,005 issued shares of our common stock, options to purchase 19,067 shares of our common stock exercisable within 60 days and warrants to purchase 2,263 shares of our common stock exercisable within 60 days.
- (9) Represents 3,487 issued shares of our common stock and options to purchase 23,600 shares of our common stock exercisable within 60 days. Does not include shares or warrants (or shares issuable upon exercise thereof) that the individual has indicated an intent to purchase in this offering.
- (10)Represents 8,196 issued shares of our common stock and options to purchase 35,200 shares of our common stock exercisable within 60 days. Does not include shares or warrants (or shares issuable upon exercise thereof) that the individual has indicated an intent to purchase in this offering.
- (11)Represents an aggregate of 324,799 shares of our common stock, options to purchase 254,434 shares of our common stock exercisable within 60 days, warrants to purchase 85,659 shares of our common stock exercisable within 60 days and 26,425 shares of our common stock earned but not yet issued.

#### CERTAIN RELATIONSHIPS AND RELATED TRANSACTIONS

Our policy is to enter into transactions with related parties on terms that, on the whole, are no more favorable, or no less favorable, than those available from unaffiliated third parties. Based on our experience in the business sectors in which we operate and the terms of our transactions with unaffiliated third parties, we believe that all of the transactions described below met this policy standard at the time they occurred.

#### **Thomas Moore**

From time to time, Mr. Moore, our Director, and former Chairman and Chief Executive Officer, has loaned our company operating funds, either pursuant to the Moore Notes (as defined below) or as an investor in other offerings by our company. The following summarizes any related party transactions with Mr. Moore since November 1, 2010 (the first day of our fiscal 2011 year).

On September 22, 2008, we entered into agreement to provide for the sale, from time to time, of senior promissory notes (the "Moore Notes") to Mr. Moore, which promissory notes and agreement have subsequently been amended. Under the current terms of the Moore Notes (most recently amended and restated on March 17, 2011): (i) the promissory notes bear interest at the rate of 12% per annum and (ii) the maturity date is the earlier of the date of consummation of an equity financing in an amount of \$6.0 million or more or the occurrence of any event of default as defined in the Moore Notes. As of October 31, 2011, we owed Mr. Moore approximately \$408,000 in principal and interest under the Moore Notes.

On August 29, 2011, we entered into an exchange agreement with Mr. Moore, pursuant to which warrants to purchase up to an aggregate of 21,333 shares of our common stock, issued to Mr. Moore on or about October 17, 2007, and certain rights of Mr. Moore to receive additional warrants in the future under the September 22, 2008 purchase agreement for the Moore Notes, were exchanged for a warrant to purchase up to an aggregate of 61,396 shares of our common stock at an exercise price of \$18.75 per share, which warrant expires on August 29, 2014.

On October 28, 2011, we entered into a note purchase agreement with Mr. Moore (and Mr. Rosenblum, as described below) and other accredited investors in connection with the private placement of an aggregate \$2.3 million convertible promissory notes and warrants. We refer to this offering as the October 2011 offering. Accordingly, on October 31, 2011 we issued \$470,588 of convertible promissory notes to Mr. Moore for a purchase price of \$400,000, representing an original issue discount of 15%, which was paid for in exchange for the cancellation of \$400,000 of outstanding indebtedness owed by us under the Moore Notes. We also issued Mr. Moore a warrant to purchase that number of shares of our common stock equal to 50% of the number of shares of our common stock issuable upon conversion of the \$470,588 of convertible promissory notes, at an exercise price of \$18.75 per share, which warrant expires on October 31, 2014.

As of October 31, 2011, we owed Mr. Moore an aggregate amount of approximately \$879,000 in principal and interest under the Moore Notes and the convertible promissory notes issued in the October 2011 offering.

Effective May 14, 2012, we entered into a note purchase agreement with Mr. Moore (and Mr. O'Connor, as described below) and other accredited investors in connection with the private placement of an aggregate \$953,333 convertible promissory notes and warrants. We refer to this offering as the May 2012 offering. Accordingly, on May 18, 2012, we issued \$120,000 of convertible promissory notes to Mr. Moore for a purchase price of \$90,000 in cash, representing an original issue discount of 25%. Mr. Moore converted these notes in full for 37,964 shares of our common stock in May 2013. We also issued Mr. Moore a warrant to purchase that number of shares of our common stock equal to 50% of such number of shares of our common stock issuable upon conversion of the \$120,000 convertible promissory notes, based on the original conversion price of \$18.75 per share, which warrant expires on May 18, 2017. The warrant had an original exercise price of \$18.75 per share but was adjusted, pursuant to its terms, on December 1, 2012 to \$10.625 per share. The warrant includes a limitation on conversion or exercise, as applicable, which provides that at no time will Mr. Moore be entitled to exercise any portion of the warrant, to the extent that after such exercise, Mr. Moore (together with his affiliates) would beneficially own more than 4.99% of our outstanding shares of common stock as of such date. In June 2012, Mr. Moore exchanged the warrants received in this transaction for new warrants with different terms.

Effective May 14, 2012, we also entered into an exchange agreement with Mr. Moore, pursuant to which Mr. Moore received approximately 43,200 shares of our common stock in exchange for (i) surrendering the convertible promissory notes (with a principal amount of \$470,588) and warrants to purchase an aggregate of approximately 12,549 shares of our common stock that Mr. Moore acquired in the October 2011 offering, and (ii) amending the October 2011 note purchase agreement to terminate (x) Mr. Moore's right to liquidated damages if we fail for any reason to satisfy the current public information requirement under Rule 144(c) promulgated under the Securities Act, (y) Mr. Moore's right to participate in any proposed or intended issuance or sale or exchange of the our securities, and (z) the prohibition on our ability to effect, or enter into an agreement to effect, any issuance of our securities for cash consideration involving a variable rate transaction.

Effective June 8, 2012, we entered into an exchange agreement with Mr. Moore, pursuant to which warrants to purchase an aggregate of 88,516 shares of our common stock, issued to Mr. Moore between August 2007 and May 2012, were exchanged for new warrants to purchase the same amount of shares of our common stock. These new warrants have an exercise price of \$18.75 and expire in August 2014. These new warrants were not able to be exercised by Mr. Moore until we amended our certificate of incorporation to increase the authorized number of shares of our common stock to permit exercise in full of the new warrants (which amendment was effected August 16, 2012). In connection with the warrant exchange, Mr. Moore also waived our obligation to keep reserved from our authorized and available shares of common stock, such number of shares of common stock necessary to effect the exercise or conversion, in full, of (i) the original warrants exchanged for these new warrants, and (ii) the convertible promissory note in the aggregate principal amount of \$120,000 issued to Mr. Moore in the May 2012 offering.

Additionally, for the twelve months ended October 31, 2012, Mr. Moore loaned us \$74,500 under the Moore Notes. We paid Mr. Moore \$35,000 in principal on the Moore Notes. As of October 31, 2012 and October 31, 2011, respectively, we were not in default under the terms of the agreement relating to the Moore Notes. As of October 31, 2012, we owed Mr. Moore an aggregate amount of approximately \$597,000 in principal and interest under the Moore Notes and the convertible promissory notes acquired in the May 2012 offering.

For the period from November 1, 2012 through September 27, 2013, Mr. Moore loaned us \$11,200 under the Moore Notes. In that same period, we repaid Mr. Moore \$85,700 in principal on the Moore Notes.

As of September 27, 2013, we owed Mr. Moore an aggregate amount of approximately \$431,000 in principal and interest under the Moore Notes.

Under the terms of the Moore Notes, the principal amount of the Moore Notes, with interest, is due and payable by us upon the date of consummation of an equity financing in an amount of \$6,000,000 or more. However, in August 2013, in connection with Mr. Moore's resignation as our Chairman and Chief Executive Officer, we entered into a consulting agreement with Mr. Moore, which provides that we will repay at least \$100,000 of the Moore Notes if we close a financing greater than \$5 million (or up to approximately \$429,076 at our discretion, if the financing exceeds \$15 million). If we do not repay the Moore Notes in full upon closing of a financing in excess of \$15 million, we agreed to pay the Moore Notes in full upon the earlier of (i) six months from the closing or (ii) the next subsequent underwritten financing (not currently contemplated). The terms of that consulting agreement are described under "Management — Summary Compensation Table — Discussion of Summary Compensation Table."

Subsequent to the entry into the consulting agreement, on September 26, 2013 we entered into a debt conversion and repayment agreement with Mr. Moore with respect to the repayment and partial conversion of amounts owed to Mr. Moore under the Moore Notes. Under this agreement, after the closing of this offering, we will pay Mr. Moore \$100,000 in partial payment of the Moore Notes, and approximately \$162,659 (one half of the remaining balance after taking into the \$100,000 payment) will automatically convert upon the closing of this offering into restricted shares of our common stock and warrants to acquire our common stock at a conversion price equal to the public offer price in this offering. We agreed to repay the remaining outstanding balance on the Moore Notes after the payment and conversion within three months of the closing of this offering.

#### Mark Rosenblum

In connection with the October 2011 offering, we issued \$58,823.53 of convertible promissory notes to an IRA account in the name of our Chief Financial Officer, Mark J. Rosenblum, for a purchase price of \$50,000.00. Additionally, Mr. Rosenblum received a warrant to purchase that number of shares of our common stock equal to 50% of such number of shares of our common stock issuable upon conversion of the \$58,823.53 convertible promissory notes, at an exercise price of \$18.75 per share, which expire on October 31, 2014. On May 18, 2012, Mr. Rosenblum exchanged his convertible promissory notes and warrant for 5,490 shares of our common stock.

#### **James Patton**

On August 2, 2012, in a private placement pursuant to a note purchase agreement, we issued Dr. James Patton, Chairman of our Board of Directors, a convertible promissory note in the principal amount of \$66,667 for a purchase price of \$50,000, representing an original issue discount of 25%. On June 25, 2013, Dr. Patton converted his note into 21,092 shares of our common stock. Additionally, Dr. Patton received a warrant to purchase that number of shares of our common stock equal to 50% of the number of shares of our common stock issuable upon conversion of his note, at an exercise price of \$10.62 per share. This warrant expires on August 2, 2017 and may be exercised on a cashless basis in certain circumstances. The warrants issued to Dr. Patton limit his ability to exercise to the extent that after such exercise Dr. Patton (together with his affiliates) would beneficially own more than 4.99% of our outstanding shares of common stock as of such date.

#### **Daniel O'Connor**

In connection with the May 2012 offering, on May 18, 2012 we issued Mr. O'Connor, an executive of our company as of January 1, 2013, a convertible promissory note in the principal amount of \$66,667 for a purchase price of \$50,000, which represents an original issue discount of 25%. On May 20, 2013, Mr. O'Connor converted his note into 21,091 shares of our common stock. Additionally, Mr. O'Connor received a warrant to purchase that number of shares of our common stock equal to 50% of such number of shares of our common stock issuable upon conversion of his note, based on the original conversion price of \$18.75 per share. The warrant had an original exercise price of \$18.75 per share but was adjusted, pursuant to its terms, on December 1, 2012 to \$10.625 per share. This warrant expires on May 18, 2017 and may be exercised on a cashless basis in certain circumstances. In addition, the warrants issued to Mr. O'Connor limit his ability to exercise to the extent that after such exercise Mr. O'Connor (together with his affiliates) would beneficially own more than 4.99% of our outstanding shares of common stock as of such date.

#### Chris French

On September 27, 2012 in a private placement pursuant to a note purchase agreement, we issued Chris French, an executive officer of our company as of August 19, 2013, a convertible promissory note in the principal amount of \$25,000 for a purchase price of \$25,000. On December 19, 2012, Ms. French converted her note into 4,526 shares of our common stock. Upon conversion of the note, Ms. French received a warrant to purchase 2,263 shares of our common stock at an exercise price of \$5.625 per share, which expires on October 26, 2015 and may be exercised on a cashless basis in certain circumstances. In addition, the warrants issued to Ms. French limit her ability to exercise to the extent that after such exercise Ms. French (together with her affiliates) would beneficially own more than 4.99% of our outstanding shares of common stock as of such date.

### **Management Participation in this Offering**

Our executive officers, Daniel J. O'Connor, Mark J. Rosenblum and Robert G. Petit, Ph.D., have each indicated an intent to participate in this offering by using the 50% cash portion of their contemplated transaction bonus (approximately \$127,000) to purchase shares of common stock and warrants to purchase additional shares of common stock, to be purchased at the public offer price in this offering.

#### DESCRIPTION OF SECURITIES

#### General

At the date hereof, we are authorized by our certificate of incorporation to issue an aggregate of 25,000,000 shares of common stock, par value \$0.001 per share, and 5,000,000 shares of "blank check" preferred stock, par value \$0.001 per share. As of October 16, 2013, there were 6,036,045 shares of common stock, no shares of Series A preferred stock and no shares of Series B preferred stock outstanding. On July 12, 2013, we effected a reverse stock split at a ratio of 1-for-125 of all the issued and outstanding shares of our common stock. We also reduced our authorized shares of common stock from 1,000,000,000 to 25,000,000.

#### Common Stock

Holders of our common stock are entitled to one vote for each share held of record on each matter submitted to a vote of stockholders. Holders of our common stock do not have cumulative voting rights, which means that the holders of more than one half of the outstanding shares of common stock, subject to the rights of the holders of the preferred stock, if any, can elect all of our directors, if they choose to do so. In this event, the holders of the remaining shares of common stock would not be able to elect any directors. Except as otherwise required by Delaware law, and subject to the rights of the holders of preferred stock, if any, all stockholder action is taken by the vote of a majority of the outstanding shares of common stock voting as a single class present at a meeting of stockholders at which a quorum consisting of one-third of the outstanding shares of common stock is present in person or proxy.

Subject to the prior rights of any class or series of preferred stock which may from time to time be outstanding, if any, holders of our common stock are entitled to receive ratably, dividends when, as, and if declared by our board of directors out of funds legally available for that purpose and, upon our liquidation, dissolution, or winding up, are entitled to share ratably in all assets remaining after payment of liabilities and payment of accrued dividends and liquidation preferences on the preferred stock, if any. Holders of our common stock have no preemptive rights and have no rights to convert their common stock into any other securities. The outstanding common stock is validly authorized and issued, fully-paid and nonassessable.

### Warrants

The following summary of certain terms and provisions of the warrants offered hereby is not complete and is subject to, and qualified in its entirety by the provisions of the form of the warrant, which is filed as an exhibit to the registration statement of which this prospectus is a part of. Prospective investors should carefully review the terms and provisions set forth in the form of warrant

*Exercisability.* The warrants are exercisable immediately upon issuance and at any time up to the date that is five years from the date of issuance. The warrants will be exercisable, at the option of each holder, in whole or in part by delivering to us a duly executed exercise notice accompanied by payment in full for the number of shares of our common stock purchased upon such exercise (except in the case of a cashless exercise as discussed below). Unless otherwise specified in the warrant, the holder will not have the right to exercise any portion of the warrant if the holder (together with its affiliates) would beneficially own in excess of 4.99% of the number of shares of our common stock outstanding immediately after giving effect to the exercise, as such percentage ownership is determined in accordance with the terms of the warrants.

Cashless Exercise. In the event that a registration statement covering shares of common stock underlying the warrants, or an exemption from registration, is not available for the resale of such shares of common stock underlying the warrants, the holder may, in its sole discretion, exercise the warrant in whole or in part and, in lieu of making the cash payment otherwise contemplated to be made to us upon such exercise in payment of the aggregate exercise price, elect instead to receive upon such exercise the net number of shares of common stock determined according to the formula set forth in the warrant. In no event shall we be required to make any cash payments or net cash settlement to the registered holder in lieu of issuance of common stock underlying the warrants.

*Exercise Price.* The initial exercise price per share of common stock purchasable upon exercise of the warrants is \$5.00 per share, 125% of the public offering price of the common stock. The exercise price is subject to appropriate adjustment in the event of certain stock dividends and distributions, stock splits, stock

combinations, reclassifications or similar events affecting our common stock and also upon any distributions of assets, including cash, stock or other property to our stockholders.

*Certain Adjustments.* The exercise price and the number of shares of common stock purchasable upon the exercise of the warrants are subject to adjustment upon the occurrence of specific events, including stock dividends, stock splits, combinations and reclassifications of our common stock.

*Transferability.* Subject to applicable laws, the warrants may be transferred at the option of the holders upon surrender of the warrants to us together with the appropriate instruments of transfer.

Warrant Agent and Exchange Listing. The warrants will be issued in registered form under a warrant agency agreement between Securities Transfer Corporation, as warrant agent and us.

Fundamental Transaction. If, at any time while the warrants are outstanding, (1) we consolidate or merge with or into another corporation and we are not the surviving corporation, (2) we sell, lease, license, assign, transfer, convey or otherwise dispose of all or substantially all of our assets, (3) any purchase offer, tender offer or exchange offer (whether by us or another individual or entity) is completed pursuant to which holders of our shares of common stock are permitted to sell, tender or exchange their shares of common stock for other securities, cash or property and has been accepted by the holders of 50% or more of our outstanding shares of common stock, (4) we effect any reclassification or recapitalization of our shares of common stock or any compulsory share exchange pursuant to which our shares of common stock are converted into or exchanged for other securities, cash or property, or (5) we consummate a stock or share purchase agreement or other business combination with another person or entity whereby such other person or entity acquires more than 50% of our outstanding shares of common stock, each, a `Fundamental Transaction,' then upon any subsequent exercise of the warrants, the holders thereof will have the right to receive the same amount and kind of securities, cash or property as it would have been entitled to receive upon the occurrence of such Fundamental Transaction if it had been, immediately prior to such Fundamental Transaction, the holder of the number of warrant shares then issuable upon exercise of the warrant, and any additional consideration payable as part of the Fundamental Transaction.

*Rights as a Stockholder*. Except as otherwise provided in the warrants or by virtue of such holder's ownership of shares of our common stock, the holder of a warrant does not have the rights or privileges of a holder of our common stock, including any voting rights, until the holder exercises the warrant.

# Representative's Warrants

Please see "Underwriting — Representative's Warrants" for a description of the warrants we have agreed to issue to the representative of the underwriters in this offering, subject to the completion of the offering. We expect to enter into a warrant agreement in respect of the Representative's Warrants prior to the closing of this offering.

# **Preferred Stock**

# General

We are authorized to issue up to 5,000,000 shares of "blank check" preferred stock. Preferred stock may be issued in one or more series and having the rights, privileges and limitations, including voting rights, conversion privileges and redemption rights, as may, from time to time, be determined by our board of directors. Preferred stock may be issued in the future in connection with acquisitions, financings, or other matters as our board of directors deems appropriate. In the event that any shares of preferred stock are to be issued, a certificate of designation containing the rights, privileges and limitations of such series of preferred stock will be filed with the Secretary of State of the State of Delaware. The effect of such preferred stock is that, subject to Federal securities laws and Delaware law, our board of directors alone, may be able to authorize the issuance of preferred stock which could have the effect of delaying, deferring, or preventing a change in control of us without further action by the stockholders, and may adversely affect the voting and other rights of the holders of our common stock. The issuance of preferred stock with voting and conversion rights may also adversely affect the voting power of holders of our common stock, including the loss of voting control to others.

Our board of directors has designated 1,000 shares as Series A Preferred Stock, \$0.001 par value per share and 2,500 shares as Series B Preferred Stock, \$0.001 par value per share.

As of October 16, 2013, there were no shares of Series A Preferred Stock or shares of Series B Preferred Stock issued and outstanding.

# Series B Preferred Stock

Ranking. Our Series B Preferred Stock, with respect to dividend rights and rights upon liquidation, winding-up or dissolution, ranks senior to our common stock and any other class or series of our Preferred Stock other than our Series A Preferred Stock or a class or series of our Preferred Stock of that we intend to cause to be listed for trading or quoted on any one of the NASDAQ Capital Market, the NASDAQ Global Market, the NASDAQ Global Select Market, the NYSE Amex, or the New York Stock Exchange; pari passu to our Series A Preferred Stock; and junior to all existing and future indebtedness and any class or series of our Preferred Stock that we intend to cause to be listed for trading or quoted on any one of the NASDAQ Capital Market, the NASDAQ Global Market, the NASDAQ Global Select Market, the NYSE Amex, or the New York Stock Exchange.

*Dividends*. Generally, holders of our Series B Preferred Stock are entitled to receive dividends on each outstanding share of Series B Preferred Stock, which dividends accrue in shares of our Series B Preferred Stock at a rate equal to 10.0% per annum. In addition, so long as any shares of our Series B Preferred Stock are outstanding, no dividends or other distributions will be paid, declared or set apart with respect to any junior shares (such as our common stock). Our Series B Preferred Stock prohibits us from redeeming our common stock while it is outstanding.

Protective Provisions. So long as any shares of our Series B Preferred Stock are outstanding, we may not, without the affirmative approval of the holders of a majority of the shares of our Series B Preferred Stock then outstanding, (a) alter or change adversely the powers, preferences or rights given to the Series B Preferred Stock or alter or amend the Certificate of Designations for the Series B Preferred Stock, (b) authorize or create any class of stock ranking as to distribution of assets upon a liquidation senior to or otherwise pari passu with the Series B Preferred Stock (other than Senior Shares (as defined in the Certificate of Designations)), (c) amend our certificate or articles of incorporation or other charter documents in breach of any of the provisions of the Certificate of Designations, (d) increase the authorized number of shares of Series B Preferred Stock, (e) liquidate, dissolve or wind-up our business and affairs, or effect any Deemed Liquidation Event (as defined in the Certificate of Designations), or (f) enter into any agreement with respect to the foregoing.

Liquidation Preference. Generally, holders of shares of our Series B Preferred Stock are entitled to \$10,000.00 per share, plus any accrued but unpaid dividends in the event of any liquidation, dissolution or winding up, whether voluntary or involuntary, after payment or provision for payment of our debts and other liabilities As of July 31, 2013, the Series B Preferred Stock had a liquidation preference of \$10,277,570 comprised of \$10,000 per share plus the total of the cumulative accrued dividends in the amount of \$2,877,570. All of our outstanding shares of Series B Preferred Stock which issued pursuant to the terms the Series B Preferred Stock Purchase Agreement dated July 19, 2010 with Optimus (which expired in accordance with its terms in July 2013). In connection with each sale of Series B Preferred Stock to Optimus under that agreement, Optimus exercised a portion a 3-year warrant for shares of our common stock and issued us a promissory note as payment of the exercise price. The value of the promissory note and interest receivable was \$10,633,584 as of July 31, 2013. The promissory note bears interest at 2% per annum which is credited directly to capital. For additional information relating to the arrangement with Optimus, see Note 14 to our audited financial statements included elsewhere in this prospectus.

*Redemption Rights.* Upon or after the fourth anniversary of the applicable issuance date, we have the right, at our option, to redeem all or a portion of the shares of Series B Preferred Stock at a price per share equal to the Series B Liquidation Value (as defined in the Certificate of Designations), or approximately \$10,000 per share plus any accrued but unpaid dividends. In addition, prior to such time, we have the right, at our option, to redeem all or a portion of the shares of Series B Preferred Stock, at a price per share equal to: (i) 136% of the Series B Liquidation Value if redeemed in the first year following issuance, (ii) 127% of the

Series B Liquidation Value if redeemed on or after the first anniversary but prior to the second anniversary of the applicable issuance date, (iii) 118% of the Series B Liquidation Value if redeemed on or after the second anniversary but prior to the third anniversary of the applicable issuance date, and (iv) 109% of the Series B Liquidation Value if redeemed on or after the third anniversary but prior to the fourth anniversary of the applicable issuance date.

On September 26, 2013, we entered into a Notice of Redemption and Settlement Agreement with Optimus Capital Partners, LLC, a Delaware limited liability company, dba Optimus Life Sciences Capital Partners, LLC, Optimus CG II, Ltd., a Cayman Islands exempted Company and Socius CG II, Ltd., a Bermuda exempted Company, pursuant to which we agreed to redeem our outstanding shares of Series B Preferred Stock. Pursuant to the agreement, we agreed to cancel an outstanding receivable in the amount of \$10,633,584 as of the date of the agreement as payment in full of the redemption payment due under the terms of the Series B Preferred Stock and agreed to issue 33,750 shares of our common stock to settle a disagreement regarding the calculation of the settlement amount under a July 2012 Order and Stipulation. In connection with the redemption, we agreed to cancel the outstanding warrant held by Optimus. Accordingly, following such redemption, there are no longer any shares of our Series B Preferred Stock issued and outstanding.

#### Warrants

As of October 16, 2013, we had outstanding warrants to purchase an aggregate of 661,546 shares of common stock.

# **Registration Rights**

Certain of our outstanding shares of common stock, shares of common stock issuable upon conversion of our convertible notes and shares of common stock issuable upon exercise of outstanding warrants are subject to demand or piggyback registration rights.

#### **Anti-Takeover Provisions**

#### Delaware Law

We are subject to Section 203 of the Delaware General Corporation Law. This provision generally prohibits a Delaware corporation from engaging in any business combination with any interested stockholder for a period of three years following the date the stockholder became an interested stockholder, unless:

- prior to such date, the board of directors approved either the business combination or the transaction that resulted in the stockholder becoming an interested stockholder;
- upon consummation of the transaction that resulted in the stockholder becoming an interested stockholder, the interested stockholder owned at least 85% of the voting stock of the corporation outstanding at the time the transaction commenced, excluding for purposes of determining the number of shares outstanding those shares owned by persons who are directors and also officers and by employee stock plans in which employee participants do not have the right to determine confidentially whether shares held subject to the plan will be tendered in a tender or exchange offer; or
- on or subsequent to such date, the business combination is approved by the board of directors and authorized at an annual meeting or special meeting of stockholders and not by written consent, by the affirmative vote of at least 66 2/3% of the outstanding voting stock that is not owned by the interested stockholder.

Section 203 defines a business combination to include:

- any merger or consolidation involving the corporation and the interested stockholder;
- any sale, transfer, pledge or other disposition of 10% or more of the assets of the corporation involving the interested stockholder;
- subject to certain exceptions, any transaction that results in the issuance or transfer by the corporation of any stock of the corporation to the interested stockholder;

- any transaction involving the corporation that has the effect of increasing the proportionate share of the stock of any class or series of the corporation beneficially owned by the interested stockholder; or
- the receipt by the interested stockholder of the benefit of any loans, advances, guarantees, pledges or other financial benefits provided by or through the corporation.

In general, Section 203 defines an "interested stockholder" as any entity or person beneficially owning 15% or more of the outstanding voting stock of a corporation, or an affiliate or associate of the corporation and was the owner of 15% or more of the outstanding voting stock of a corporation at any time within three years prior to the time of determination of interested stockholder status; and any entity or person affiliated with or controlling or controlled by such entity or person.

These statutory provisions could delay or frustrate the removal of incumbent directors or a change in control of our company. They could also discourage, impede, or prevent a merger, tender offer, or proxy contest, even if such event would be favorable to the interests of stockholders.

# Amended and Restated Certificate of Incorporation and Bylaw Provisions

Our amended and restated certificate of incorporation and bylaws contain provisions that could have the effect of discouraging potential acquisition proposals or making a tender offer or delaying or preventing a change in control, including changes a stockholder might consider favorable. In particular, the certificate of incorporation and bylaws, as applicable, among other things:

- · provide our board of directors with the ability to alter its bylaws without stockholder approval; and
- provide that vacancies on our board of directors may be filled by a majority of directors in office, although less than a
  quorum.

Such provisions may have the effect of discouraging a third-party from acquiring us, even if doing so would be beneficial to our stockholders. These provisions are intended to enhance the likelihood of continuity and stability in the composition of our board of directors and in the policies formulated by them, and to discourage some types of transactions that may involve an actual or threatened change in control of our company. These provisions are designed to reduce our vulnerability to an unsolicited acquisition proposal and to discourage some tactics that may be used in proxy fights. We believe that the benefits of increased protection of our potential ability to negotiate with the proponent of an unfriendly or unsolicited proposal to acquire or restructure our company outweigh the disadvantages of discouraging such proposals because, among other things, negotiation of such proposals could result in an improvement of their terms.

However, these provisions could have the effect of discouraging others from making tender offers for our shares that could result from actual or rumored takeover attempts. These provisions also may have the effect of preventing changes in our management.

# **Transfer Agent and Registrar**

The transfer agent and registrar for our common stock is Securities Transfer Corporation, 2591 Dallas Parkway, Suite 102, Frisco, TX 75034.

# Listing

The shares of our common stock are quoted on the OTCQB Marketplace under the symbol ADXS. We have received approval to list our common stock and warrants on The NASDAQ Capital Market under the symbols "ADXS" and "ADXSW," respectively. We expect the common stock and warrants will begin trading on The NASDAQ Capital Market on October 17, 2013. On October 16, 2013, the last reported sale price per share for our common stock as reported by the OTCQB Marketplace was \$4.99.

#### UNDERWRITING

Aegis Capital Corp. is acting as the representative of the underwriters of the offering. We have entered into an underwriting agreement dated October 16, 2013 with the representative. Subject to the terms and conditions of the underwriting agreement, we have agreed to sell to each underwriter named below and each underwriter named below has severally agreed to purchase, at the public offering price less the underwriting discounts and commissions set forth on the cover page of this prospectus, the number of shares of common stock and warrants listed next to its name in the following table:

Underwriter	Number of Shares	Number of Warrants
Aegis Capital Corp.	5,750,000	2,875,000
Total	5,750,000	2,875,000

The underwriters are committed to purchase all the shares of common stock and warrants offered by us other than those covered by the option to purchase additional shares and warrants described below, if they purchase any shares and warrants. The obligations of the underwriters may be terminated upon the occurrence of certain events specified in the underwriting agreement. Furthermore, pursuant to the underwriting agreement, the underwriters' obligations are subject to customary conditions, representations and warranties contained in the underwriting agreement, such as receipt by the underwriters of officers' certificates and legal opinions.

We have agreed to indemnify the underwriters against specified liabilities, including liabilities under the Securities Act, and to contribute to payments the underwriters may be required to make in respect thereof.

The underwriters propose to offer the shares and warrants offered by us to the public at the public offering price set forth on the cover of this prospectus. In addition, the underwriters may offer some of the shares and warrants to other securities dealers at such price less a concession of \$0.16 per share. If all of the shares and warrants offered by us are not sold at the public offering price, the underwriters may change the offering price and other selling terms by means of a further supplement to this prospectus supplement.

*Discounts and Commissions.* The following table shows the public offering price, underwriting discount and proceeds, before expenses, to us. The information assumes either no exercise or full exercise by the underwriters of their over-allotment option

	Total					
	Per Share	Per Warrant	V	Vithout Over- Allotment		With Over- Allotment
Public offering price	\$ 4.00	\$ 0.001	\$	23,002,875	\$	26,453,306
Underwriting discount (7%)	\$ 0.28	\$0.00007	\$	1,610,201	\$	1,851,731
Non-accountable expense allowance (1%)	\$ 0.04	\$0.00001	\$	230,029	\$	230,029
Proceeds, before other expenses, to us	\$ 3.72	\$0.00093	\$	21,392,674	\$	24,371,546

We have paid an expense deposit of \$15,000 to the representative for out-of-pocket-accountable expenses, which will be applied against the non- accountable expense allowance that will be paid by us to the underwriters in connection with this offering. The underwriting agreement, however, provides that in the event the offering is terminated, the \$15,000 expense deposit paid to the representative will be returned to the extent such out-of-pocket accountable expenses are not actually incurred in accordance with FINRA Rule 5110(f)(2)(C).

We have also agreed to pay the underwriters' expenses relating to the offering, including (a) all fees, expenses and disbursements relating to background checks of our officers and directors in an amount not to exceed \$5,000 per individual, but no more than \$15,000 in the aggregate; (b) all fees, expenses and disbursements relating to the registration, qualification or exemption of securities offered under the securities laws of foreign jurisdictions designated by the underwriters; (c) upon successfully completing this offering, \$21,775 for the underwriters' use of Ipreo's book-building, prospectus tracking and compliance software for this offering; and (d) upon successfully completing this offering, up to \$20,000 of the representative's actual accountable road show expenses for the offering (less the \$15,000 deposit).

We estimate that the total expenses of the offering payable by us, excluding the total underwriting discount, will be approximately \$683,000.

Overallotment Option. We have granted the underwriters an over-allotment option. This option, which is exercisable for up to 45 days after the date of this prospectus, permits the underwriters to purchase a maximum of 862,500 additional shares and warrants to purchase an additional 431,250 shares (15% of the shares and warrants sold in this offering) from us to cover overallotments, if any. If the underwriters exercise all or part of this option, they will purchase shares and warrants covered by the option at the public offering price that appears on the cover page of this prospectus, less the underwriting discount. If this option is exercised in full, the total price to the public will be \$26,453,306 and the total net proceeds, before expenses (other than the 1% non-accountable expense allowance), to us will be \$24,371,546.

*Discretionary Accounts.* The underwriters do not intend to confirm sales of the securities offered hereby to any accounts over which they have discretionary authority.

Lock-Up Agreements. We, our directors and executive officers and certain of our stockholders expect to enter into lock up agreements with the representative prior to the commencement of this offering pursuant to which each of these persons or entities, for a period of three months from the effective date of the registration statement of which this prospectus is a part without the prior written consent of the representative, agree not to (1) offer, pledge, sell, contract to sell, sell any option or contract to purchase, purchase any option or contract to sell, grant any option, right or warrant to purchase, lend, or otherwise transfer or dispose of, directly or indirectly, any shares of our securities or any securities convertible into or exercisable or exchangeable for shares of our common stock owned or acquired on or prior to the closing date of this offering (including any shares of common stock acquired after the closing date of this offering upon the conversion, exercise or exchange of such securities); (2) file or caused to be filed any registration statement relating to the offering of any shares of our capital stock; or (3) enter into any swap or other arrangement that transfers to another, in whole or in part, any of the economic consequences of ownership of the common stock, whether any such transaction described in clause (1), (2) or (3) above is to be settled by delivery of common stock or such other securities, in cash or otherwise, except for certain exceptions and limitations.

The lock-up period described in the preceding paragraphs will be automatically extended if: (1) during the last 17 days of the restricted period, we issue an earnings release or announce material news or a material event; or (2) prior to the expiration of the lock-up period, we announce that we will release earnings results during the 16-day period beginning on the last day of the lock-up period, in which case the restrictions described in the preceding paragraph will continue to apply until the expiration of the 18-day period beginning on the date of the earnings release.

Representative's Warrants. We have agreed to issue to the representative warrants to purchase up to a total of shares of common stock (3% of the shares of common stock sold in this offering, excluding the over-allotment). The warrants will be exercisable at any time, and from time to time, in whole or in part, during the four-year period commencing one year from the effective date of the offering, which period shall not extend further than five years from the effective date of the offering in compliance with FINRA Rule 5110(f)(2)(H)(i). The warrants are exercisable at a per share price equal to 125% of the public offering price per share in the offering. The warrants have been deemed compensation by FINRA and are therefore subject to a 180 day lock-up pursuant to Rule 5110(g)(1) of FINRA. Accordingly, the representative (or permitted assignees under Rule 5110(g)(1)) will not sell, transfer, assign, pledge, or hypothecate these warrants or the securities underlying these warrants, for a period of 180 days from the effective date of the offering. In addition, the warrants provide for registration rights upon request, in certain cases. The demand registration right provided will not be greater than five years from the effective date of the offering in compliance with FINRA Rule 5110(f)(2)(H)(iv). The piggyback registration right provided will not be greater than seven years from the effective date of the offering in compliance with FINRA Rule 5110(f)(2)(H)(v). We will bear all fees and expenses attendant to registering the securities issuable on exercise of the warrants other than underwriting commissions incurred and payable by the holders. The exercise price and number of shares issuable upon exercise of the warrants may be adjusted in certain circumstances including in the event of a stock dividend, extraordinary cash dividend or our recapitalization, reorganization, merger or consolidation.

However, the warrant exercise price or underlying shares will not be adjusted for issuances of shares of common stock at a price below the warrant exercise price.

*Right of First Refusal.* Until eighteen months from the effective date of this offering the representative, or any subsidiary or successor, shall have a right of first refusal to act as sole book runner for any public or private equity and public debt offerings greater than \$5,000,000 during such period.

Electronic Offer, Sale and Distribution of Securities. A prospectus in electronic format may be made available on the websites maintained by one or more of the underwriters or selling group members, if any, participating in this offering and one or more of the underwriters participating in this offering may distribute prospectuses electronically. The representative may agree to allocate a number of shares and warrants to underwriters and selling group members for sale to their online brokerage account holders. Internet distributions will be allocated by the underwriters and selling group members that will make internet distributions on the same basis as other allocations. Other than the prospectus in electronic format, the information on these websites is not part of, nor incorporated by reference into, this prospectus or the registration statement of which this prospectus forms a part, has not been approved or endorsed by us or any underwriter in its capacity as underwriter, and should not be relied upon by investors.

*Stabilization.* In connection with this offering, the underwriters may engage in stabilizing transactions, over-allotment transactions, syndicate-covering transactions, penalty bids and purchases to cover positions created by short sales.

- Stabilizing transactions permit bids to purchase securities so long as the stabilizing bids do not exceed a specified maximum, and are engaged in for the purpose of preventing or retarding a decline in the market price of the securities while the offering is in progress.
- Over-allotment transactions involve sales by the underwriters of securities in excess of the number of securities the
  underwriters are obligated to purchase. This creates a syndicate short position which may be either a covered short position
  or a naked short position. In a covered short position, the number of securities over-allotted by the underwriters is not
  greater than the number of securities that they may purchase in the over-allotment option. In a naked short position, the
  number of securities involved is greater than the number of securities in the over-allotment option. The underwriters may
  close out any short position by exercising their over-allotment option and/or purchasing securities in the open market.
- Syndicate covering transactions involve purchases of securities in the open market after the distribution has been completed in order to cover syndicate short positions. In determining the source of securities to close out the short position, the underwriters will consider, among other things, the price of securities available for purchase in the open market as compared with the price at which they may purchase securities through exercise of the over-allotment option. If the underwriters sell more securities than could be covered by exercise of the over-allotment option and, therefore, have a naked short position, the position can be closed out only by buying securities in the open market. A naked short position is more likely to be created if the underwriters are concerned that after pricing there could be downward pressure on the price of the securities in the open market that could adversely affect investors who purchase in the offering.
- Penalty bids permit the representative to reclaim a selling concession from a syndicate member when the s securities
  originally sold by that syndicate member are purchased in stabilizing or syndicate covering transactions to cover syndicate
  short positions.

These stabilizing transactions, syndicate covering transactions and penalty bids may have the effect of raising or maintaining the market price of our securities or preventing or retarding a decline in the market price of our securities. As a result, the price of our securities in the open market may be higher than it would otherwise be in the absence of these transactions. Neither we nor the underwriters make any representation or prediction as to the effect that the transactions described above may have on the price of our securities. These transactions may be effected on The NASDAQ Capital Market, in the over-the-counter market or otherwise and, if commenced, may be discontinued at any time.

Passive market making. In connection with this offering, underwriters and selling group members may engage in passive market making transactions in our common stock on The NASDAQ Capital Market or on the OTC QB in accordance with Rule 103 of Regulation M under the Exchange Act, during a period before the commencement of offers or sales of the shares and extending through the completion of the distribution. A passive market maker must display its bid at a price not in excess of the highest independent bid of that security. However, if all independent bids are lowered below the passive market maker's bid, then that bid must then be lowered when specified purchase limits are exceeded.

Potential Conflicts of Interest. The underwriters and their affiliates have provided, or may in the future provide, various investment banking, commercial banking, financial advisory, brokerage and other services to us and our affiliates for which services they have received, and may in the future receive, customary fees and expense reimbursement. Aegis Capital Corp. served as the placement agent in connection with our bridge financing with Redwood of 5% convertible debentures, which was consummated on June 21, 2013. We received gross proceeds of \$250,000 in the bridge financing and paid to Aegis a commission of \$20,000.

The underwriters and their affiliates may, from time to time, engage in transactions with and perform services for us in the ordinary course of their business for which they may receive customary fees and reimbursement of expenses. In the ordinary course of their various business activities, the underwriters and their affiliates may make or hold a broad array of investments and actively trade debt and equity securities (or related derivative securities) and financial instruments (including bank loans) for their own accounts and for the accounts of their customers and such investment and securities activities may involve securities and/or instruments of our company. The underwriters and their affiliates may also make investment recommendations and/or publish or express independent research views in respect of such securities or instruments and may at any time hold, or recommend to clients that they acquire, long and/or short positions in such securities and instruments.

The principal business address of Aegis Capital Corp. is 810 Seventh Avenue, 18th Floor, New York, New York 10019.

#### Offer Restrictions Outside the United States

Other than in the United States, no action has been taken by us or the underwriters that would permit a public offering of the securities offered by this prospectus in any jurisdiction where action for that purpose is required. The securities offered by this prospectus may not be offered or sold, directly or indirectly, nor may this prospectus or any other offering material or advertisements in connection with the offer and sale of any such securities be distributed or published in any jurisdiction, except under circumstances that will result in compliance with the applicable rules and regulations of that jurisdiction. Persons into whose possession this prospectus comes are advised to inform themselves about and to observe any restrictions relating to the offering and the distribution of this prospectus. This prospectus does not constitute an offer to sell or a solicitation of an offer to buy any securities offered by this prospectus in any jurisdiction in which such an offer or a solicitation is unlawful.

# Australia

This prospectus is not a disclosure document under Chapter 6D of the Australian Corporations Act, has not been lodged with the Australian Securities and Investments Commission and does not purport to include the information required of a disclosure document under Chapter 6D of the Australian Corporations Act. Accordingly, (i) the offer of the securities under this prospectus is only made to persons to whom it is lawful to offer the securities without disclosure under Chapter 6D of the Australian Corporations Act under one or more exemptions set out in section 708 of the Australian Corporations Act, (ii) this prospectus is made available in Australia only to those persons as set forth in clause (i) above, and (iii) the offeree must be sent a notice stating in substance that by accepting this offer, the offeree represents that the offeree is such a person as set forth in clause (i) above, and, unless permitted under the Australian Corporations Act, agrees not to sell or offer for sale within Australia any of the securities sold to the offeree within 12 months after its transfer for the offeree under this prospectus.

#### China

The information in this document does not constitute a public offer of the securities, whether by way of sale or subscription, in the People's Republic of China (excluding, for purposes of this paragraph, Hong Kong Special Administrative Region, Macau Special Administrative Region and Taiwan). The securities may not be offered or sold directly or indirectly in the PRC to legal or natural persons other than directly to "qualified domestic institutional investors."

# European Economic Area — Belgium, Germany, Luxembourg and Netherlands

The information in this document has been prepared on the basis that all offers of common stock and warrants will be made pursuant to an exemption under the Directive 2003/71/EC ("Prospectus Directive"), as implemented in Member States of the European Economic Area (each, a "Relevant Member State"), from the requirement to produce a prospectus for offers of securities.

An offer to the public of common stock and warrants has not been made, and may not be made, in a Relevant Member State except pursuant to one of the following exemptions under the Prospectus Directive as implemented in that Relevant Member State:

- (a) to legal entities that are authorized or regulated to operate in the financial markets or, if not so authorized or regulated, whose corporate purpose is solely to invest in securities;
- (b) to any legal entity that has two or more of (i) an average of at least 250 employees during its last fiscal year; (ii) a total balance sheet of more than €43,000,000 (as shown on its last annual unconsolidated or consolidated financial statements) and (iii) an annual net turnover of more than €50,000,000 (as shown on its last annual unconsolidated or consolidated financial statement);
- (c) to fewer than 100 natural or legal persons (other than qualified investors within the meaning of Article 2(1)I of the Prospectus Directive) subject to obtaining the prior consent of the company or any underwriter for any such offer; or
- (d) in any other circumstances falling within Article 3(2) of the Prospectus Directive, provided that no such offer of common stock shall result in a requirement for the publication by the company of a prospectus pursuant to Article 3 of the Prospectus Directive.

# France

This document is not being distributed in the context of a public offering of financial securities (offre au public de titres financiers) in France within the meaning of Article L.411-1 of the French Monetary and Financial Code (Code monétaire et financier) and Articles 211-1 et seq. of the General Regulation of the French Autorité des marchés financiers ("AMF"). The common stock and warrants have not been offered or sold and will not be offered or sold, directly or indirectly, to the public in France

This document and any other offering material relating to the common stock and warrants have not been, and will not be, submitted to the AMF for approval in France and, accordingly, may not be distributed or caused to distributed, directly or indirectly, to the public in France.

Such offers, sales and distributions have been and shall only be made in France to (i) qualified investors (*investisseurs qualifiés*) acting for their own account, as defined in and in accordance with Articles L.411-2-II-2° and D.411-1 to D.411-3, D. 744-1, D.754-1 and D.764-1 of the French Monetary and Financial Code and any implementing regulation and/or (ii) a restricted number of non-qualified investors (*cercle restreint d'investisseurs non-qualifiés*) acting for their own account, as defined in and in accordance with Articles L.411-2-II-2° and D.411-4, D.744-1, D.754-1 and D.764-1 of the French Monetary and Financial Code and any implementing regulation.

Pursuant to Article 211-3 of the General Regulation of the AMF, investors in France are informed that the common stock and warrants cannot be distributed (directly or indirectly) to the public by the investors otherwise than in accordance with Articles L.411-1, L.411-2, L.412-1 and L.621-8 to L.621-8-3 of the French Monetary and Financial Code.

#### **Ireland**

The information in this document does not constitute a prospectus under any Irish laws or regulations and this document has not been filed with or approved by any Irish regulatory authority as the information has not been prepared in the context of a public offering of securities in Ireland within the meaning of the Irish Prospectus (Directive 2003/71/EC) Regulations 2005 (the "Prospectus Regulations"). The common stock and warrants have not been offered or sold, and will not be offered, sold or delivered directly or indirectly in Ireland by way of a public offering, except to (i) qualified investors as defined in Regulation 2(l) of the Prospectus Regulations and (ii) fewer than 100 natural or legal persons who are not qualified investors.

#### Icrael

The common stock and warrants offered by this prospectus have not been approved or disapproved by the Israeli Securities Authority (the ISA), or ISA, nor have such common stock been registered for sale in Israel. The shares and warrants may not be offered or sold, directly or indirectly, to the public in Israel, absent the publication of a prospectus. The ISA has not issued permits, approvals or licenses in connection with the offering or publishing the prospectus; nor has it authenticated the details included herein, confirmed their reliability or completeness, or rendered an opinion as to the quality of the common stock and warrants being offered. Any resale in Israel, directly or indirectly, to the public of the common stock and warrants offered by this prospectus is subject to restrictions on transferability and must be effected only in compliance with the Israeli securities laws and regulations.

# Italy

The offering of the common stock and warrants in the Republic of Italy has not been authorized by the Italian Securities and Exchange Commission (*Commissione Nazionale per le Società e la Borsa*, "*CONSOB*") pursuant to the Italian securities legislation and, accordingly, no offering material relating to the common stock and warrants may be distributed in Italy and such securities may not be offered or sold in Italy in a public offer within the meaning of Article 1.1(t) of Legislative Decree No. 58 of 24 February 1998 ("Decree No. 58"), other than:

- to Italian qualified investors, as defined in Article 100 of Decree no. 58 by reference to Article 34-ter of CONSOB Regulation no. 11971 of 14 May 1999 ("Regulation no. 11971") as amended ("Qualified Investors"); and
- in other circumstances that are exempt from the rules on public offer pursuant to Article 100 of Decree No. 58 and Article 34-ter of Regulation No. 11971 as amended.

Any offer, sale or delivery of the common stock and warrants or distribution of any offer document relating to the common stock and warrants in Italy (excluding placements where a Qualified Investor solicits an offer from the issuer) under the paragraphs above must be:

- made by investment firms, banks or financial intermediaries permitted to conduct such activities in Italy in accordance with Legislative Decree No. 385 of 1 September 1993 (as amended), Decree No. 58, CONSOB Regulation No. 16190 of 29 October 2007 and any other applicable laws; and
- in compliance with all relevant Italian securities, tax and exchange controls and any other applicable laws.

Any subsequent distribution of the common stock and warrants in Italy must be made in compliance with the public offer and prospectus requirement rules provided under Decree No. 58 and the Regulation No. 11971 as amended, unless an exception from those rules applies. Failure to comply with such rules may result in the sale of such common stock and warrants being declared null and void and in the liability of the entity transferring the common stock and warrants for any damages suffered by the investors.

# Japan

The common stock and warrants have not been and will not be registered under Article 4, paragraph 1 of the Financial Instruments and Exchange Law of Japan (Law No. 25 of 1948), as amended (the "FIEL") pursuant to an exemption from the registration requirements applicable to a private placement of securities to Qualified Institutional Investors (as defined in and in accordance with Article 2, paragraph 3 of the FIEL and

the regulations promulgated thereunder). Accordingly, the common stock and warrants may not be offered or sold, directly or indirectly, in Japan or to, or for the benefit of, any resident of Japan other than Qualified Institutional Investors. Any Qualified Institutional Investor who acquires common stock and warrants may not resell them to any person in Japan that is not a Qualified Institutional Investor, and acquisition by any such person of common stock and warrants is conditional upon the execution of an agreement to that effect.

# **Portugal**

This document is not being distributed in the context of a public offer of financial securities (*oferta pública de valores mobiliários*) in Portugal, within the meaning of Article 109 of the Portuguese Securities Code (*Código dos Valores Mobiliários*). The common stock and warrants have not been offered or sold and will not be offered or sold, directly or indirectly, to the public in Portugal. This document and any other offering material relating to the common stock and warrants have not been, and will not be, submitted to the Portuguese Securities Market Commission (*Comissão do Mercado de Valores Mobiliários*) for approval in Portugal and, accordingly, may not be distributed or caused to distributed, directly or indirectly, to the public in Portugal, other than under circumstances that are deemed not to qualify as a public offer under the Portuguese Securities Code. Such offers, sales and distributions of common stock and warrants in Portugal are limited to persons who are "qualified investors" (as defined in the Portuguese Securities Code). Only such investors may receive this document and they may not distribute it or the information contained in it to any other person.

# Sweden

This document has not been, and will not be, registered with or approved by *Finansinspektionen* (the Swedish Financial Supervisory Authority). Accordingly, this document may not be made available, nor may the common stock and warrants be offered for sale in Sweden, other than under circumstances that are deemed not to require a prospectus under the Swedish Financial Instruments Trading Act (1991:980) (Sw. *lag* (1991:980) om handel med finansiella instrument). Any offering of common stock in Sweden is limited to persons who are "qualified investors" (as defined in the Financial Instruments Trading Act). Only such investors may receive this document and they may not distribute it or the information contained in it to any other person.

# **Switzerland**

The common stock and warrants may not be publicly offered in Switzerland and will not be listed on the SIX Swiss Exchange ("SIX") or on any other stock exchange or regulated trading facility in Switzerland. This document has been prepared without regard to the disclosure standards for issuance prospectuses under art. 652a or art. 1156 of the Swiss Code of Obligations or the disclosure standards for listing prospectuses under art. 27 ff. of the SIX Listing Rules or the listing rules of any other stock exchange or regulated trading facility in Switzerland. Neither this document nor any other offering material relating to the common stock and warrants may be publicly distributed or otherwise made publicly available in Switzerland.

Neither this document nor any other offering material relating to the common stock and warrants have been or will be filed with or approved by any Swiss regulatory authority. In particular, this document will not be filed with, and the offer of common stock and warrants will not be supervised by, the Swiss Financial Market Supervisory Authority (FINMA).

This document is personal to the recipient only and not for general circulation in Switzerland.

# United Arab Emirates

Neither this document nor the common stock and warrants have been approved, disapproved or passed on in any way by the Central Bank of the United Arab Emirates or any other governmental authority in the United Arab Emirates, nor have we received authorization or licensing from the Central Bank of the United Arab Emirates or any other governmental authority in the United Arab Emirates to market or sell the common stock and warrants within the United Arab Emirates. This document does not constitute and may not be used for the purpose of an offer or invitation. No services relating to the common stock and warrants, including the receipt of applications and/or the allotment or redemption of such shares, may be rendered within the United Arab Emirates by us.

No offer or invitation to subscribe for common stock and warrants is valid or permitted in the Dubai International Financial Centre.

# **United Kingdom**

Neither the information in this document nor any other document relating to the offer has been delivered for approval to the Financial Services Authority in the United Kingdom and no prospectus (within the meaning of section 85 of the Financial Services and Markets Act 2000, as amended ("FSMA")) has been published or is intended to be published in respect of the common stock. This document is issued on a confidential basis to "qualified investors" (within the meaning of section 86(7) of FSMA) in the United Kingdom, and the common stock and warrants may not be offered or sold in the United Kingdom by means of this document, any accompanying letter or any other document, except in circumstances which do not require the publication of a prospectus pursuant to section 86(1) FSMA. This document should not be distributed, published or reproduced, in whole or in part, nor may its contents be disclosed by recipients to any other person in the United Kingdom.

Any invitation or inducement to engage in investment activity (within the meaning of section 21 of FSMA) received in connection with the issue or sale of the common stock and warrants has only been communicated or caused to be communicated and will only be communicated or caused to be communicated in the United Kingdom in circumstances in which section 21(1) of FSMA does not apply to us.

In the United Kingdom, this document is being distributed only to, and is directed at, persons (i) who have professional experience in matters relating to investments falling within Article 19(5) (investment professionals) of the Financial Services and Markets Act 2000 (Financial Promotions) Order 2005 ("FPO"), (ii) who fall within the categories of persons referred to in Article 49(2)(a) to (d) (high net worth companies, unincorporated associations, etc.) of the FPO or (iii) to whom it may otherwise be lawfully communicated (together "relevant persons"). The investments to which this document relates are available only to, and any invitation, offer or agreement to purchase will be engaged in only with, relevant persons. Any person who is not a relevant person should not act or rely on this document or any of its contents.

#### **LEGAL MATTERS**

The validity of the securities being offered by this prospectus has been passed upon for us by Reed Smith LLP, New York, New York. Certain legal matters in connection with this offering will be passed upon for the underwriters by Blank Rome LLP, New York, New York.

#### **EXPERTS**

Our financial statements included in this prospectus and registration statement as of and for the fiscal year ended October 31, 2012 (as indicated in its report) have been audited by Marcum LLP, an independent registered public accounting firm (the report on the financial statements contains an explanatory paragraph regarding the Company's ability to continue as a going concern) and is included herein in reliance upon the authority as experts in giving said report. The financial statements as of and for the fiscal year ended October 31, 2011 and for the cumulative period from March 1, 2002 (inception) to October 31, 2011 appearing in this prospectus and registration statement have been audited by McGladrey LLP (formerly McGladrey & Pullen, LLP), an independent registered public accounting firm, as stated in their report appearing elsewhere herein and are included in reliance upon such report and upon the authority of such firm as experts in accounting and auditing.

# Change in Our Public Accounting Firm

On December 19, 2012, which we refer to as the Dismissal Date, we advised McGladrey LLP, that it was dismissed as our independent registered public accounting firm. Effective December 14, 2012, we engaged Marcum LLP, as our independent registered public accounting firm to audit our financial statements for the year ended October 31, 2012. The decision to dismiss McGladrey as our independent registered public accounting firm was approved by the Audit Committee of our Board of Directors.

The reports of McGladrey on our financial statements for the fiscal years of 2011 and 2010 contained no adverse opinion or disclaimer of opinion and were not qualified or modified as to uncertainty, audit scope or accounting principle. In connection with its audits for the fiscal years of 2011 and 2010, there have been no disagreements with McGladrey on any matter of accounting principles or practices, financial statement disclosure, or auditing scope or procedure, which disagreements, if not resolved to the satisfaction McGladrey, would have caused them to make reference thereto in their reports on the financial statements for such years.

# WHERE YOU CAN FIND ADDITIONAL INFORMATION

We are a reporting company and file annual, quarterly and special reports, and other information with the Securities and Exchange Commission, or the SEC. Copies of the reports and other information may be read and copied at the SEC's Public Reference Room at 100 F Street NE, Washington, D.C. 20549. You can request copies of such documents by writing to the SEC and paying a fee for the copying cost. You may obtain information on the operation of the Public Reference Room by calling the SEC at 1-800-SEC-0330. The SEC maintains a web site at <a href="http://www.sec.gov">http://www.sec.gov</a> that contains reports, proxy and information statements and other information regarding registrants that file electronically with the SEC.

This prospectus is part of a registration statement on Form S-1 that we filed with the SEC. Certain information in the registration statement has been omitted from this prospectus in accordance with the rules and regulations of the SEC. We have also filed exhibits and schedules with the registration statement that are excluded from this prospectus. For further information you may:

- read a copy of the registration statement, including the exhibits and schedules, without charge at the SEC's Public Reference Room; or
- obtain a copy from the SEC upon payment of the fees prescribed by the SEC.

# FINANCIAL STATEMENTS

# **INDEX**

Unaudited Interim Financial Statements	
Balance Sheets as of July 31, 2013 (unaudited) and October 31, 2012	<u>F-2</u>
Statements of Operations for the three and nine month periods ended July 31, 2013 and 2012 and the	<u>F-3</u>
period March 1, 2002 (inception) to July 31, 2013 (unaudited)	
Statements of Cash Flow for the nine month periods ended July 31, 2013 and 2012 and the period	<u>F-4</u>
March 1, 2002 (inception) to July 31, 2013 (unaudited)	
Supplemental Disclosures of Cash Flow Information	<u>F-5</u>
Supplemental Disclosures of Noncash Investing and Financing Schedules	<u>F-6</u>
Notes to Unaudited Financial Statements	<u>F-7</u>
Audited Financial Statements	
Reports of Independent Registered Public Accounting Firms	<u>F-39</u>
Balance Sheets as of October 31, 2012 and 2011	<u>F-41</u>
Statements of Operations for the years ended October 31, 2012 and 2011 and the cumulative period	<u>F-42</u>
from March 1, 2002 (Inception) to October 31, 2011	
Statements of Shareholders' Equity (Deficiency) for the Period from March 1, 2002 (Inception) to	<u>F-43</u>
October 31, 2012	
Statements of Cash Flows for the years ended October 31, 2012 and 2011 and the cumulative period	<u>F-46</u>
from March 1, 2002 (Inception) to October 31, 2012	
Notes to the Financial Statements	F-48

# ADVAXIS, INC. (A Development Stage Company) BALANCE SHEETS

DALANCE SHEETS				
		July 31, 2013 (unaudited)		October 31, 2012
ASSETS		(		
Current Assets:				
Cash	\$	40	\$	232
Prepaid expenses		55,111		25,798
Other current assets		33,182		8,182
Deferred expenses – current		1,323,511		860,293
Total Current Assets		1,411,844		894,505
Deferred expenses – long term		289,834		342,007
Property and equipment (net of accumulated depreciation)		61,442		78,068
Intangible assets (net of accumulated amortization)		2,499,791		2,413,755
Deferred financing cost (net of accumulated amortization)		62,034		49,024
Other assets		38,438		38,438
TOTAL ASSETS	\$	4,363,383	\$	3,815,797
LIABILITIES AND SHAREHOLDERS' DEFICIENCY	_		_	
Current Liabilities:				
Accounts payable	\$	5,541,431	\$	5,155,797
Accrued expenses	Ť	1,242,464	Ť	1,367,412
Short term convertible notes and fair value of embedded derivative		2,037,962		2,089,099
Notes payable – former officer		427,606		477,274
Notes payable – other		, <u> </u>		250,000
Total Current Liabilities		9,249,463		9,339,582
Deferred rent				4,803
Long-term convertible note		1,104,680		· —
Common stock warrant liability		736,059		434,136
Total Liabilities		11,090,202		9,778,521
Commitments and Contingencies				, ,
Shareholders' Deficiency:				
Preferred stock, \$0.001 par value; 5,000,000 shares authorized; Series B Preferred		_		_
Stock; issued and outstanding 740 at July 31, 2013 and at October 31, 2012.				
Liquidation preference of \$10,277,570				
Common stock – \$0.001 par value; authorized 25,000,000 shares, issued and		4,898		3,158
outstanding 4,898,248 at July 31, 2013 and 3,158,433 at				
October 31, 2012.				
Additional paid-in capital		64,083,331		52,119,567
Promissory note receivable	(	(10,633,584)	(	10,484,022)
Deficit accumulated during the development stage	(	(60,181,464)	(	47,601,427)
Total Shareholders' Deficiency		(6,726,819)		(5,962,724)
TOTAL LIABILITIES AND SHAREHOLDERS' DEFICIENCY	\$	4,363,383	\$	3,815,797
	=		=	

# ADVAXIS, INC. (A Development Stage Company) STATEMENTS OF OPERATIONS (unaudited) Three Months Ended Nine Months

		nths Ended y 31,	Nine Mor Jul	Period from March 1, 2002 (Inception) to	
	2013	2012	2013	2012	July 31, 2013
Revenue	\$ —	\$ —	\$ —	\$ —	\$ 1,863,343
Research & development expenses	1,319,936	1,331,415	4,411,793	5,760,158	34,214,629
General & administrative expenses	1,733,677	2,251,725	6,299,670	4,297,110	33,168,179
Total Operating Expenses	3,053,613	3,583,140	10,711,463	10,057,268	67,382,808
Loss from Operations	(3,053,613)	(3,583,140)	(10,711,463)	(10,057,268)	(65,519,465)
Other income (expense):					
Interest expense	(142,842)	(1,045,297)	(600,004)	(4,241,805)	(15,585,869)
Other income (expense)	(17,372)	25,375	(15,926)	25,715	243,783
Gain (Loss) on note retirement	1,723	(932,421)	349,009	(2,173,491)	(643,933)
Net changes in fair value of derivative liabilities	1,616,919	2,430,914	(2,326,843)	6,020,434	18,715,454
Net Loss before benefit for income taxes	(1,595,185)	(3,104,569)	(13,305,227)	(10,426,415)	(62,790,030)
Income tax benefit	_	_	725,190	346,787	2,652,450
Net Loss	(1,595,185)	(3,104,569)	(12,580,037)	(10,079,628)	(60,137,580)
Dividends attributable to preferred shares	185,000	185,000	555,000	555,000	2,877,570
Net Loss applicable to common stock	\$(1,780,185)	\$(3,289,569)	\$(13,135,037)	\$(10,634,628)	\$(63,015,150)
Net Loss per share, basic and diluted	\$ (0.37)	\$ (1.19)	\$ (3.13)	\$ (4.45)	
Weighted average number of shares outstanding, basic and diluted	4,775,772	2,774,814	4,190,062	2,387,443	

# ADVAXIS, INC. (A Development Stage Company) STATEMENTS OF CASH FLOWS (unaudited) Nine Months Ended

		Nine Months Ended July 31,			
	2013	2012	(Inception) to July 31, 2013		
OPERATING ACTIVITIES			7013		
Net loss	\$(12,580,037)	\$(10,079,628)	\$ (60,137,580)		
Adjustments to reconcile net loss to net cash used in operating activities:					
Non-cash charges to consultants and employees for options and stock	3,103,122	877,251	8,083,168		
Amortization of deferred financing costs	28,909	_	367,733		
Amortization of discount on convertible promissory notes	18,392	1,331,368	2,728,769		
Impairment of intangible assets	_	_	26,087		
Non-cash interest expense	528,023	2,885,053	12,022,035		
(Gain) Loss on change in fair value of derivative liabilities	2,326,843	(6,020,434)	(18,715,454)		
Warrant expense	30,887	_	795,247		
Settlement expense	364,335		629,335		
Employee Stock Purchase Plan	21,029	9,727	39,330		
Value of penalty shares issued	_	_	149,276		
Depreciation expense	13,626	9,184	223,074		
Amortization expense of intangibles	117,920	109,859	860,562		
Write off of intangible assets	_	_	33,211		
Interest income	_	_	267		
Loss (Gain) on note retirement	(349,009)	2,173,491	643,933		
<u>Changes in operating assets and liabilities:</u>					
Decrease (increase) in prepaid expenses	(42,243)	(2,452)	(68,040)		
(Increase) in other current assets	(25,000)	(30,961)	(33,182)		
(Increase) in other assets	_	_	(132,271)		
(Increase) decrease in deferred expenses	(411,045)	365,925	(1,105,617)		
Increase (decrease) in accounts payable and accrued	1,914,577	4,445,333	14,418,838		
expenses					
(Decrease) in deferred rent	(4,803)	(43,228)	_		
Increase in interest payable	24,840	24,759	17,542		
Net cash used in operating activities	(4,919,634)	(3,944,753)	(39,153,737)		
INVESTING ACTIVITIES					
Cash paid on acquisition of Great Expectations	_	_	(44,940)		
Proceeds from sale of equipment	3,000	_	3,000		
Purchase of property and equipment	_	(91,844)	(241,937)		
Cost of intangible assets	(203,955)	(258,940)	(3,424,600)		
Net cash used in investing activities	(200,955)	(350,784)	(3,708,477)		

		Nine Months Ended July 31,			
	2013	2012	(Inception) to July 31, 2013		
FINANCING ACTIVITIES					
Proceeds from convertible notes	2,110,500	500,000	19,969,900		
Repayment of convertible notes	_	(87,941)	(1,649,030)		
Payment of deferred offering expenses	(21,919)	(58,500)	(135,919)		
Cash paid for deferred financing costs	_	_	(584,493)		
Proceeds from notes payable	_	2,388,963	250,000		
Proceeds from former officer loan	11,200	_	1,455,685		
Repayment of former officer loan	(85,700)	_	(1,215,700)		
Deferred investment funds	_	50,000	_		
Net proceeds from issuance of Preferred Stock	_	_	8,610,499		
Payment on cancellation of warrants	_	_	(600,000)		
Proceeds from exercise of warrants	94,444	411,765	1,761,210		
Net proceeds of issuance of common stock	3,011,872		15,000,102		
Net cash provided by financing activities	5,120,397	3,204,287	42,862,254		
Net increase (decrease) in cash	(192)	(1,091,250)	40		
Cash at beginning of period	232	1,096,538	_		
Cash at end of period	\$ 40	\$ 5,288	\$ 40		

# **Supplemental Disclosures of Cash Flow Information**

	Nine mor Jul	nths e ly 31,	nded	Period from March 1, 2002 (Inception) to	
	 2013		2012	(2.2	July 31, 2013
Cash paid for Interest	\$ 188	\$	53,027	\$	788,205
Cash paid for Taxes			2,080		16,453

# Supplemental Schedule of Non-cash Investing and Financing Activities

	Nine months ended July 31,				Period from March 1, 2002 (Inception) to		
		2013	2012			July 31, 2013	
Equipment acquired under notes payable	\$		\$		\$	45,580	
Common stock issued to Founders	\$		\$		\$	40	
Notes payable and accrued interest converted to preferred stock	\$	_	\$	_	\$	15,969	
Stock dividend on preferred stock	\$	_	\$	_	\$	43,884	
Accounts payable from consultants settled with common stock	\$	12,307	\$	62,275	\$	126,560	
Notes payable and embedded derivative liabilities converted to	\$ 1	,962,599	\$ 4	4,636,255	\$1	0,604,969	
common stock							
Intangible assets acquired with notes payable	\$		\$		\$	360,000	
Intangible assets acquired with common stock	\$	_	\$	_	\$	70,000	
Debt discount in connection with recording the original value of the	\$		\$	306,568	\$	6,473,385	
embedded derivative liability							
Allocation of the original secured convertible debentures to warrants	\$		\$		\$	214,950	
Allocation of the warrants on convertible notes as debt discount	\$		\$	279,807	\$	2,710,406	
Cancellation of note receivable in connection with preferred stock	\$	_	\$	_	\$ (	3,051,000)	
redemption							
Note receivable in connection with exercise of warrants	\$		\$		\$	9,998,210	
Common stock issued in exchange for warrants	\$	_		134,796		134,796	
Warrants Issued in connection with issuance of common stock	\$		\$		\$	1,505,550	
Warrants Issued in connection with issuance of preferred stock	\$		\$		\$	3,587,625	

# NOTES TO THE FINANCIAL STATEMENTS (unaudited)

# 1. NATURE OF OPERATIONS AND BASIS OF PRESENTATION

Advaxis Inc. (the "Company") is a clinical development stage biotechnology company with the intent to develop safe and effective immunotherapies for cancer and infectious diseases. These immunotherapies are based on a platform technology under exclusive license from the University of Pennsylvania ("Penn") that utilizes live attenuated Lm bioengineered to secrete antigen/adjuvant fusion proteins. These Lm strains use a fragment of the protein listeriolysin ("LLO"), fused to a tumor associated antigen ("TAA"), or other antigen of interest. The Company refers to these as Lm-LLO immunotherapies. The Company believes these Lm-LLO agents redirect the potent immune response to Lm that is inherent in humans, to the TAA or antigen of interest. Lm-LLO based immunotherapies stimulate the immune system to induce antigen-specific anti-tumor immune responses involving both innate and adaptive arms of the immune system. In addition, this technology facilitates the immune response by altering the microenvironment of tumors to make them more susceptible to immune attack.

The Company's lead construct, ADXS-HPV, is being evaluated in four ongoing clinical trials for human papilloma virus ("HPV")-associated diseases as follows: recurrent/refractory cervical cancer (India), locally advanced cervical cancer (with the Gynecologic Oncology Group ("GOG"), largely underwritten by the National Cancer Institute ("NCI"); head and neck cancer (with the Cancer Research, United Kingdom ("CRUK"), (U.K) and anal cancer (Brown University, Oncology Group ("BrUOG"), U.S.). In addition, the Company has developed immunotherapies for prostate cancer and HER2 overexpressing cancers (such as breast, gastric and other cancers in humans and osteosarcoma in canines). Over fifteen distinct constructs are in various stages of development, developed directly by the Company and through strategic collaborations with recognized centers of excellence.

Since inception in 2002, the Company has focused its development efforts on understanding its technology and establishing a drug development pipeline that incorporates this technology into therapeutic immunotherapies, currently those targeting HPV-associated diseases (cervical cancer, head and neck cancer and anal cancer), prostate cancer, and HER2 overexpressing cancers. Although no immunotherapies have been commercialized to date, research and development and investment continues to be placed behind the pipeline and the advancement of this technology. Pipeline development and the further exploration of the technology for advancement entail risk and expense. The Company anticipates that its ongoing operational costs will increase significantly as it continues conducting its clinical development program.

# Liquidity and Financial Condition

The Company's products are being developed and have not generated significant revenues. As a result, the Company has suffered recurring losses and its liabilities exceed its assets. These losses are expected to continue for an extended period of time. The accompanying financial statements have been prepared assuming that the Company will continue as a going concern. There is a working capital deficiency, a shareholders' deficiency and recurring losses from operations that raise substantial doubt about its ability to continue as a going concern. The financial statements do not include any adjustments to the carrying amount and classification of recorded assets and liabilities should the Company be unable to continue operations. Management's plans are to continue to raise additional funds through the sales of debt or equity securities. Subsequent to July 31, 2013, the Company raised an aggregate of approximately \$800,000 in additional capital through the sale of equity securities and convertible promissory notes.

If the Company fails to raise a significant amount of capital, the Company may need to significantly curtail or cease operations in the near future. Any sale of common stock below \$3.16 per share (as may be further adjusted) with respect to certain of the Company's outstanding debt instruments, or \$15.11 per share (as may be further adjusted) with respect to certain of its outstanding warrants, will trigger significant dilution due to the anti-dilution protection provisions contained therein.

The Company recognizes it will need to raise additional capital over and above the amount raised subsequent to July 31, 2013 in order to execute its business plan. There is no assurance that additional

# NOTES TO THE FINANCIAL STATEMENTS (unaudited)

# 1. NATURE OF OPERATIONS AND BASIS OF PRESENTATION - (continued)

financing will be available when needed or that management will be able to obtain financing on terms acceptable to the Company or whether the Company will become profitable and generate positive operating cash flow. If the Company is unable to raise sufficient additional funds, it will have to develop and implement a plan to further extend payables and reduce overhead until sufficient additional capital is raised to support further operations. There can be no assurance that such a plan will be successful.

Accordingly, the accompanying consolidated financial statements have been prepared in conformity with accounting principles generally accepted in the United States of America, which contemplate continuation of the Company as a going concern and the realization of assets and the satisfaction of liabilities in the normal course of business. The carrying amounts of assets and liabilities presented in the financial statements do not necessarily represent realizable or settlement values. The financial statements do not include any adjustments that might result from the outcome of this uncertainty.

# Basis of Presentation

The accompanying unaudited interim financial statements include all adjustments (consisting only of those of a normal recurring nature) necessary for a fair statement of the results of the interim period. The October 31, 2012 balance sheet is derived from the audited balance sheet included in the Company's Annual Report on Form 10-K for the fiscal year ended October 31, 2012 (the "Form 10-K"). These interim financial statements should be read in conjunction with the Company's financial statements and notes for the fiscal year ended October 31, 2012 included in the Form 10-K. The Company believes these financial statements reflect all adjustments and reclassifications that are necessary for a fair presentation of its financial position and results of operations for the periods presented.

#### Estimates

The preparation of financial statements in accordance with U.S. Generally Accepted Accounting Principles (GAAP) involves the use of estimates and assumptions that affect the recorded amounts of assets and liabilities as of the date of the financial statements and the reported amounts of revenue and expenses during the reporting period. Actual results may differ substantially from these estimates. Significant estimates include the fair value and recoverability of the carrying value of intangible assets (patents and licenses), the fair value of options, the fair value of embedded conversion features, warrants and related disclosure of contingent assets and liabilities. On an on-going basis, the Company evaluates its estimates, based on historical experience and on various other assumptions that it believes to be reasonable under the circumstances. Actual results may differ from estimates.

# Reverse Stock Split

At the Annual Meeting of Stockholders held on June 14, 2013, the Company's stockholders approved the filing of a Certificate of Amendment to effect a reverse stock split of its issued and outstanding common stock, and the filing of a Certificate of Amendment to decrease the total number of its authorized shares of common stock. On July 11, 2013, the Company's Board of Directors authorized a reverse stock split at a ratio of 1-for-125 and approved the implementation of the authorized share capital decrease after the effectiveness of the reverse stock split. Accordingly, the Company amended its Amended and Restated Certificate of Incorporation by the filing of two Certificates of Amendment with the Delaware Secretary of State as follows: (a) on July 11, 2013, to effect a 1-for-125 reverse stock split of its outstanding common stock, par value \$0.001 per share, to take effect on July 12, 2013 at 4:30 p.m. EDT, and (b) on July 12, 2013, to decrease the total number of authorized shares of common stock on a post-reverse stock split basis, so that the total number of shares that the Company has the authority to issue is 30,000,000 shares, of which 25,000,000 shares are common stock and 5,000,000 shares are "blank check" preferred stock. The reverse stock split was effective at approximately 4:30 p.m. EDT on July 12, 2013, and the share capital decrease took effect thereafter upon filing with the Delaware Secretary of State. All references in this Report to number of shares,

# NOTES TO THE FINANCIAL STATEMENTS (unaudited)

# 1. NATURE OF OPERATIONS AND BASIS OF PRESENTATION - (continued)

price per share and weighted average number of shares of common stock outstanding prior to this reverse stock split have been adjusted to reflect the reverse stock split on a retroactive basis, unless otherwise noted.

# 2. SUMMARY OF SIGNIFICANT ACCOUNTING POLICIES

# Revenue Recognition

Revenue from license fees and grants is recognized when the following criteria are met: (i) persuasive evidence of an arrangement exists, (ii) services have been rendered, (iii) the contract price is fixed or determinable, and (iv) collection is reasonably assured. In licensing arrangements, delivery does not occur for revenue recognition purposes until the license term begins. Nonrefundable upfront fees received in exchange for products delivered or services performed that do not represent the culmination of a separate earnings process will be deferred and recognized over the term of the agreement using the straight line method or another method if it better represents the timing and pattern of performance. Since its inception, all of the Company's revenues have been from multiple research grants. For the three and nine months ended July 31, 2013 and 2012, the Company did not receive any revenue from such grants.

For revenue contracts that contain multiple elements, revenue arrangements with multiple deliverables are divided into separate units of accounting if the delivered item has value to the customer on a standalone basis and there is objective and reliable evidence of the fair value of the undelivered item.

#### Cash

The Company considers all highly liquid investments with an original maturity of three months or less when purchased to be cash equivalents. As of July 31, 2013 and October 31, 2012, the Company did not have any cash equivalents.

# Concentration of Credit Risk

The Company maintains its cash in bank deposit accounts (checking) that at times exceed federally insured limits.

# Net Loss per Share

Basic net income or loss per common share is computed by dividing net income or loss available to common stockholders by the weighted average number of common shares outstanding during the periods. Diluted earnings per share give effect to dilutive options, warrants, convertible debt and other potential common stock outstanding during the period. Therefore, in the case of a net loss the impact of the potential common stock resulting from warrants, outstanding stock options and convertible debt are not included in the computation of diluted loss per share, as the effect would be anti-dilutive. In the case of net income the impact of the potential common stock resulting from these instruments that have intrinsic value are included in the diluted earnings per share. The table sets forth the number of potential shares of common stock that have been excluded from diluted net loss per share.

Ac of Tule: 21

	AS 01 3	July 31,
	2013	2012
Warrants	899,494	917,910
Stock Options	467,923	358,459
Convertible Debt (using the if-converted method)	478,695	92,759
Total	1,846,112	1,369,128

# Stock Based Compensation

The Company has an equity plan which allows for the granting of stock options to its employees, directors and consultants for a fixed number of shares with an exercise price equal to the fair value of the shares at date of grant. The Company measures the cost of services received in exchange for an award of

# NOTES TO THE FINANCIAL STATEMENTS (unaudited)

# 2. SUMMARY OF SIGNIFICANT ACCOUNTING POLICIES - (continued)

equity instruments based on the fair value of the award. For employees and directors, the fair value of the award is measured on the grant date and for non-employees, the fair value of the award is generally re-measured on interim financial reporting dates until the service period is complete. The fair value amount is then recognized over the period during which services are required to be provided in exchange for the award, usually the vesting period.

Stock-based compensation for directors is reflected in general and administrative expenses in the statements of operations. Stock-based compensation for employees and consultants could be reflected in research and development expenses or general and administrative expenses in the statements of operations depending on the nature of the services provided by the employees or consultants.

#### Fair Value of Financial Instruments

The carrying amounts of financial instruments, including cash, accounts payable and accrued expenses approximated fair value as of the balance sheet date presented, because of the relatively short maturity dates on these instruments. The carrying amounts of the financing arrangements issued approximate fair value as of the balance sheet date presented, because interest rates on these instruments approximate market interest rates after consideration of stated interest rates, anti-dilution protection and associated warrants.

# Derivative Financial Instruments

The Company does not use derivative instruments to hedge exposures to cash flow, market or foreign currency risks. The Company evaluates all of its financial instruments to determine if such instruments are derivatives or contain features that qualify as embedded derivatives. For derivative financial instruments that are accounted for as liabilities, the derivative instrument is initially recorded at its fair value and is then re-valued at each reporting date, with changes in the fair value reported in the statements of operations. For stock-based derivative financial instruments, the Company used the Black Scholes valuation model which approximated the binomial lattice options pricing model to value the derivative instruments at inception and on subsequent valuation dates. The classification of derivative instruments, including whether such instruments should be recorded as liabilities or as equity, is evaluated at the end of each reporting period. Derivative liabilities are classified in the balance sheet as current or non-current based on whether or not net-cash settlement of the instrument could be required within 12 months of the balance sheet date.

# Hybrid Financial Instruments

For certain hybrid financial instruments, the Company elected to apply the fair value option to account for these instruments. The Company made an irrevocable election to measure such hybrid financial instruments at fair value in their entirety, with changes in fair value recognized in earnings at each balance sheet date. The election may be made on an instrument by instrument basis.

# Debt Discount and Amortization of Debt Discount

Debt discount represents the fair value of embedded conversion options of various convertible debt instruments and attached convertible equity instruments issued in connection with debt instruments. The debt discount is amortized over the earlier of (i) the term of the debt or (ii) conversion of the debt, using the straight-line method which approximates the interest method. The amortization of debt discount is included as a component of other expenses in the accompanying statements of operations.

# Recent Accounting Pronouncements

In July 2012, the FASB issued ASU 2012-02, "Intangibles-Goodwill and Other (Topic 350): Testing Indefinite-Lived Intangible Assets for Impairment." This ASU simplifies how entities test indefinite-lived intangible assets for impairment which improve consistency in impairment testing requirements among long-lived asset categories. These amended standards permit an assessment of qualitative factors to determine whether it is more likely than not that the fair value of an indefinite-lived intangible asset is less than its

# NOTES TO THE FINANCIAL STATEMENTS (unaudited)

# 2. SUMMARY OF SIGNIFICANT ACCOUNTING POLICIES - (continued)

carrying value. For assets in which this assessment concludes it is more likely than not that the fair value is more than its carrying value, these amended standards eliminate the requirement to perform quantitative impairment testing as outlined in the previously issued standards. The guidance is effective for annual and interim impairment tests performed for fiscal years beginning after September 15, 2012, early adoption is permitted. The adoption of this standard did not have a material impact on the Company's financial position, results of operations or cash flows.

In February 2013, the FASB issued ASU No. 2013-02, "Reporting of Amounts Reclassified Out of Other Comprehensive Income." ASU 2013-02 finalized the reporting for reclassifications out of accumulated other comprehensive income, which was previously deferred, as discussed below. The amendments do not change the current requirements for reporting net income or other comprehensive income in financial statements. However, they do require an entity to provide information about the amounts reclassified out of accumulated other comprehensive income by component. An entity is also required to present on the face of the financials where net income is reported or in the footnotes, significant amounts reclassified out of accumulated other comprehensive income by the respective line items of net income, but only if the amount reclassified is required under U.S. GAAP to be reclassified to net income in its entirety in the same reporting period. Other amounts need only be cross-referenced to other disclosures required that provide additional detail of these amounts. The amendments in this update are effective for reporting periods beginning after December 15, 2012. Early adoption is permitted. The adoption of this standard did not have a material impact on the Company's financial position, results of operations or cash flows.

In March 2013, the FASB issued ASU No. 2013-05, "Foreign Currency Matters (Topic 830): Parent's Accounting for the Cumulative Translation Adjustment upon Derecognition of Certain Subsidiaries or Groups of Assets within a Foreign Entity or of an Investment in a Foreign Entity." This ASU addresses the accounting for the cumulative translation adjustment when a parent either sells a part or all of its investment in a foreign entity or no longer holds a controlling financial interest in a subsidiary or group of assets that is a nonprofit activity or a business within a foreign entity. The guidance outlines the events when cumulative translation adjustments should be released into net income and is intended by the FASB to eliminate some disparity in current accounting practice. This ASU is effective prospectively for fiscal years, and interim periods within those years, beginning after December 15, 2013. The adoption of this standard did not have a material impact on the Company's financial position, results of operations or cash flows.

In March 2013, the FASB issued ASU 2013-07, "Presentation of Financial Statements (Topic 205): Liquidation Basis of Accounting." The amendments require an entity to prepare its financial statements using the liquidation basis of accounting when liquidation is imminent. Liquidation is imminent when the likelihood is remote that the entity will return from liquidation and either (a) a plan for liquidation is approved by the person or persons with the authority to make such a plan effective and the likelihood is remote that the execution of the plan will be blocked by other parties or (b) a plan for liquidation is being imposed by other forces (for example, involuntary bankruptcy). If a plan for liquidation was specified in the entity's governing documents from the entity's inception (for example, limited-life entities), the entity should apply the liquidation basis of accounting only if the approved plan for liquidation differs from the plan for liquidation that was specified at the entity's inception. The amendments require financial statements prepared using the liquidation basis of accounting to present relevant information about an entity's expected resources in liquidation by measuring and presenting assets at the amount of the expected cash proceeds from liquidation. The entity should include in its presentation of assets any items it had not previously recognized under U.S. GAAP but that it expects to either sell in liquidation or use in settling liabilities (for example, trademarks). The amendments are effective for entities that determine liquidation is imminent during annual reporting periods beginning after December 15, 2013, and interim reporting periods therein. Entities should

# NOTES TO THE FINANCIAL STATEMENTS (unaudited)

# 2. SUMMARY OF SIGNIFICANT ACCOUNTING POLICIES - (continued)

apply the requirements prospectively from the day that liquidation becomes imminent. Early adoption is permitted. The adoption of this standard did not have a material impact on the Company's financial position, results of operations or cash flows.

In July 2013, the FASB issued ASU 2013-11, "Income Taxes (Topic 740): Presentation of an Unrecognized Tax Benefit When a Net Operating Loss Carryforward, a Similar Tax Loss, or a Tax Credit Carryforward Exists." Under this new guidance, companies must present this unrecognized tax benefit in the financial statements as a reduction to deferred tax assets created by net operating losses or other tax credits from prior periods that occur in the same taxing jurisdiction. If the unrecognized tax benefit exceeds such credits it should be presented in the financial statements as a liability. This update is effective for annual and interim reporting periods for fiscal years beginning after December 15, 2013. The adoption of this standard did not have a material impact on the Company's financial position, results of operations or cash flows.

Management does not believe that any other recently issued, but not yet effective accounting pronouncements, if adopted, would have a material impact on the accompanying consolidated financial statements.

#### Income Taxes

The Company uses the asset and liability method of accounting for income taxes in accordance with ASC Topic 740, "Income Taxes." Under this method, income tax expense is recognized for the amount of: (i) taxes payable or refundable for the current year and (ii) deferred tax consequences of temporary differences resulting from matters that have been recognized in an entity's financial statements or tax returns. Deferred tax assets and liabilities are measured using enacted tax rates expected to apply to taxable income in the years in which those temporary differences are expected to be recovered or settled. The effect on deferred tax assets and liabilities of a change in tax rates is recognized in the results of operations in the period that includes the enactment date. A valuation allowance is provided to reduce the deferred tax assets reported if based on the weight of the available positive and negative evidence, it is more likely than not some portion or all of the deferred tax assets will not be realized.

ASC Topic 740-10-30 clarifies the accounting for uncertainty in income taxes recognized in an enterprise's financial statements and prescribes a recognition threshold and measurement attribute for the financial statement recognition and measurement of a tax position taken or expected to be taken in a tax return. ASC Topic 740-10-40 provides guidance on de-recognition, classification, interest and penalties, accounting in interim periods, disclosure, and transition. The Company will classify as income tax expense any interest and penalties. The Company has no material uncertain tax positions for any of the reporting periods presented. The Company files tax returns in U.S. federal and state jurisdictions, including New Jersey, and is subject to audit by tax authorities beginning with the year ended October 31, 2009.

# 3. PROPERTY AND EQUIPMENT

Property and equipment consists of the following:

	July 31, 2013 <u>(Unaudited)</u>	October 31, 2012
Laboratory equipment	\$ 284,516	\$ 287,516
Accumulated depreciation	(223,074)	(209,448)
Net Property and Equipment	\$ 61,442	\$ 78,068

Depreciation expense for the three and nine months ended July 31, 2013 and 2012 and the period from March 1, 2002 (inception) to July 31, 2013 was \$4,442, \$13,626, \$4,592, \$9,184, and \$223,074, respectively.

# NOTES TO THE FINANCIAL STATEMENTS (unaudited)

# 4. INTANGIBLE ASSETS

Under the Penn license agreements, the Company is billed actual patent expenses as they are passed through from Penn and are billed directly from the Company's patent attorney. The following is a summary of intangible assets as of the end of the following fiscal periods:

July 31, 2013 (Unaudited)	October 31, 2012
\$ 651,992	\$ 651,992
2,626,365	2,422,409
3,278,357	3,074,401
(778,566)	(660,646)
\$2,499,791	\$ 2,413,755
	2013 (Unaudited) \$ 651,992 2,626,365 3,278,357 (778,566)

The expirations of the existing patents range from 2014 to 2023 but the expirations can be extended based on market approval if granted and/or based on existing laws and regulations. Capitalized costs associated with patent applications that are abandoned without future value are charged to expense when the determination is made not to pursue the application. No patent applications with future value were abandoned or expired and charged to expense in the three and nine months ended July 31, 2013 or 2012. Amortization expense for licensed technology and capitalized patent cost is included in general and administrative expenses and aggregated \$40,109, \$117,920 and \$37,435, \$109,858 for the three and nine months ended July 31, 2013 and 2012 and \$860,562 for the period from March 1, 2002 (inception) to July 31, 2013, respectively.

Estimated amortization expense for the next five years is as follows:

Year ended October 31,	
2013, remainder	\$ 35,000
2014	140,000
2015	140,000
2016	140,000
2017	140,000

# 5. SHORT-TERM CONVERTIBLE NOTES & FAIR VALUE OF EMBEDDED DERIVATIVE

	July 31, 2013 (Unaudited)	October 31, 2012
October 2011 Note Financing	\$ —	\$ 58,824
December 2011 Note Financing	_	131,928
May 2012 Note Financing	83,333	588,313
Bridge Notes	62,882	185,758
JMJ Financial	995,166	73,590
Hanover Holdings Note	_	362,791
Magna	_	333,086
Chris French	_	25,950
Asher	507,830	150,687
Yvonne Paterson	_	103,804
James Patton	_	78,909
Redwood Management LLC	388,751	
Total Convertible Notes	2,037,962	2,093,640
Unamortized discount – Original Issue Discount (OID)	_	(4,541)
Current Portion of Convertible Notes	\$2,037,962	\$ 2,089,099

# NOTES TO THE FINANCIAL STATEMENTS (unaudited)

# 5. SHORT-TERM CONVERTIBLE NOTES & FAIR VALUE OF EMBEDDED DERIVATIVE - (continued)

Convertible Notes payable consist of the following:

# October 2011 Note Financing

The notes issued by the Company in the offering completed in October 2011, which it refers to as the October 2011 Notes, matured on October 31, 2012. At October 31, 2012, there was one remaining October 2011 Note with an outstanding principal balance of \$58,824.

During the nine months ended July 31, 2013, pursuant to the terms of an Assignment Agreement, the Company delivered a convertible note, which we refer to as the Second Magna Exchange Note, to Magna Group, LLC, an affiliate of Hanover, which it refers to as Magna, in an aggregate principal amount of \$58,824, convertible into shares of common stock, which bears interest at a rate of 6% per annum, which interest accrues, but does not become payable until maturity.

During the nine months ended July 31, 2013, the Company converted the \$58,824 in principal into 18,224 shares of common stock at conversion prices ranging from \$3.16 to \$3.25, recording non-cash expense of approximately \$70,000 to the loss on retirement account, on the statement of operations, for the difference between the amount of the principal converted and the fair value of the shares issued as a result of the conversion.

As of July 31, 2013, there were no outstanding October 2011 Notes.

# **December 2011 Note Financing**

At October 31, 2012, there was one remaining note that was issued by the Company in the offering completed in December 2011, which it refers to as the December 2011 Note, with an outstanding principal balance of \$158,824, having an unamortized debt discount of \$26,896.

During the nine months ended July 31, 2013, pursuant to the terms of an Assignment Agreement, the Company delivered a convertible note to Magna in an aggregate principal amount of \$170,589 (including the above \$158,824 and a junior subordinated convertible promissory note in the amount of \$11,765), convertible into shares of common stock, which bears interest at a rate of 6% per annum, which interest accrues, but does not become payable until maturity.

Accretion of the discount was \$26,896 for the three months ended January 31, 2013, resulting in the December 2011 Note being recorded at its principal value of \$158,824, on the balance sheet, prior to its assignment. During the nine months ended July 31, 2013, the Company converted the \$170,589 in principal into 48,888 shares of its common stock at a conversion price of \$3.49, recording non-cash expense of approximately \$104,000 to the loss on retirement account, on the statement of operations, for the difference between the amount of principal converted and the fair value of the shares issued as a result of the conversion.

As of July 31, 2013, there were no outstanding December 2011 Notes.

# May 2012 Note Financings

Effective May 14, 2012, the Company entered into a Note Purchase Agreement, which it refers to as the May 2012 Notes, in which investors acquired \$953,333 of convertible promissory notes for an aggregate purchase price of approximately \$715,000 in cash, representing an original issue discount of 25%. The May 2012 Notes are convertible into shares of common stock at \$18.75 per share. Additionally, investors received warrants, which the Company refers to as the May 2012 Warrants, to purchase such number of shares of common stock equal to 50% of the number of shares of our common stock that would be issuable upon conversion of their May 2012 Notes at an exercise price of \$18.75 per share. The May 2012 Notes matured on May 18, 2013. The Company may redeem the May 2012 Notes under certain circumstances. The May 2012 Warrants are exercisable at any time on or before May 18, 2017. The May 2012 Warrants may be

# NOTES TO THE FINANCIAL STATEMENTS (unaudited)

# 5. SHORT-TERM CONVERTIBLE NOTES & FAIR VALUE OF EMBEDDED DERIVATIVE - (continued)

exercised on a cashless basis under certain circumstances. As of July 31, 2013 the conversion price of the May 2012 Notes was \$3.16 due to the anti-dilution provisions contained therein and the exercise price of the May 2012 Warrants was \$10.625 as a result of the price reset provisions contained therein.

The Company elected to apply the fair-value option to account for the May 2012 Notes and has recorded the May 2012 Notes at a fair value of \$454,680 upon issuance. Unrealized losses on the mark-to-market of the May 2012 Notes which amounted to \$266,332 for the period from the date of issuance or May, 14, 2012 through July 31, 2013 were recognized as a non-cash expense in the changes in fair value account on the statement of operations. Accretion of the discount, related to the original fair value of the associated warrants, was recognized through interest expense, amounting to \$291,400 for the period from the date of issuance or May 14, 2012 through July 31, 2013.

In addition, as a result of the reset provisions discussed above, the May 2012 Warrants, which have been recorded at a fair value of \$291,400 on May 14, 2012, are being reflected as a warrant liability as of the date of issuance. At October 31, 2012, the warrant liability amounted to \$112,487. As of July 31, 2013, the warrant liability amounted to \$18,426, which resulted in a non-cash income of \$65,294 for the three months ended July 31, 2013 and non-cash expense of \$7,717 for the nine months ended July 31, 2013, being recorded in the changes in fair value account on the statement of operations.

During the nine months ended July 31, 2013, the Company converted \$870,000 in principal into 275,240 shares of its common stock at a conversion price of \$3.16, recording non-cash expense of approximately \$25,200 to the loss on retirement account, on the statements of operations, for the difference between the amount of the principal converted and the fair value of the shares issued as a result of the conversion.

As of July 31, 2013, approximately \$83,000 in principal remained outstanding on one May 2012 Note. As of July 31, 2013, this May 2012 Note, which matured on May 18, 2012, was recorded on the balance sheet, as a current liability, at its remaining principal value of \$83,333.

On August 8, 2013, the remaining May 2012 Note holder converted \$83,333 in principal into 26,371 shares of common stock at a conversion rate of \$3.16.

Currently, there are no remaining May 2012 Notes. (See Note 14: *Subsequent Events* for more information on these conversions after the balance sheet date).

# Junior Subordinated Convertible Promissory Notes

The Company refers to all Junior Subordinated Convertible Promissory Notes as "Bridge Notes".

The Bridge Notes are convertible into shares of the Company's common stock at a fixed exercise price. For every dollar invested in the Company's Bridge Notes, each investor received warrant coverage ranging from approximately 23% to 75%, subject to adjustments upon the occurrence of certain events as more particularly described below and in the form of warrant. As of October 31, 2012, substantially all of the Bridge Warrants had an exercise price of \$18.75 per share. The Bridge Notes may be prepaid in whole or in part at the option of the Company without penalty at any time prior to the maturity date. The warrants may be exercised on a cashless basis under certain circumstances.

As of October 31, 2012, the Company had approximately \$186,000 in principal outstanding on its junior subordinated convertible promissory notes with maturity dates ranging to May 12, 2012.

During the three and nine months ended July 31, 2013, pursuant to the terms of various Assignment Agreements, the Company delivered convertible notes to Magna in aggregate principal amounts of \$170,589 (including \$11,765 of junior subordinated convertible promissory notes plus the above December 2011 Note in the principal amount of \$158,824) and \$111,111 (consisting of one junior subordinated convertible promissory

# NOTES TO THE FINANCIAL STATEMENTS (unaudited)

# 5. SHORT-TERM CONVERTIBLE NOTES & FAIR VALUE OF EMBEDDED DERIVATIVE - (continued)

note), convertible into shares of common stock, which bears interest at a rate of 6% per annum, which interest accrues, but does not become payable until maturity. The Company converted the exchange note, which it refers to as the Third Magna Exchange Note, in the principal amount of \$111,111 into 34,241 shares of its common stock at a conversion price of \$3.25 per share, recording non-cash expense of approximately \$106,000 to the loss on retirement account, on the statement of operations, for the difference between the amount of the principal converted and the fair value of the shares issued as a result of the conversion.

As of July 31, 2013, approximately \$63,000 in principal remained outstanding on the junior unsubordinated convertible promissory notes, with maturity dates ranging to October 22, 2011. These notes are currently in default and are recorded as current liabilities on the balance sheet at July 31, 2013.

#### JMJ Financial

On August 27, 2012, in a private placement pursuant to a Note Purchase Agreement, the Company issued JMJ Financial a convertible promissory note in the aggregate principal amount of \$100,000 for a purchase price of \$100,000, which it refers to as the JMJ August 2012 Note. As of October 31, 2012, the JMJ August 2012 Note remained outstanding. Due to the conversion feature into a variable number of shares, the JMJ August 2012 Note is valued at fair value at each reporting period. As of October 31, 2012, the fair value of the JMJ August 2012 Note was \$73,590.

During the nine months ended July 31, 2013, the Company converted the JMJ August 2012 Note totaling \$100,000 into 24,744 shares of its common stock. The Company recorded non-cash income of approximately \$96,000 upon conversion. This non-cash income was recorded to the gain on retirement account, on the statement of operations, representing the difference between the fair value of the JMJ August 2012 Note, as reported on the balance sheet, and the fair value of the shares issued as a result of the conversion.

On December 28, 2012, in a private placement pursuant to a note purchase agreement, the Company issued JMJ Financial a one month convertible promissory note, which it refers to as the JMJ December 2012 Note, in the aggregate principal amount of \$100,000 for a purchase price of \$100,000. If repaid before January 31, 2013, the principal amount of the JMJ December 2012 Note would be \$125,000. If the JMJ December 2012 Note was to be rolled into a future financing, the principal amount would be \$115,000.

On April 26, 2013, in a private placement, the Company issued JMJ Financial a convertible promissory note ("JMJ April 2013 Note"). The face amount of the note reflects an aggregate principal amount of \$800,000 for total consideration of \$720,000 (or a 10% original issue discount). As of April 26, 2013, the Company had only borrowed \$425,000 from JMJ Financial under this convertible promissory note. JMJ Financial paid \$300,000 in cash and exchanged the JMJ December 2012 Note with an aggregate principal amount of \$125,000 as consideration for the note. The exchange was analyzed and management concluded that the exchange qualifies for modification accounting. On June 27, 2013, the Company borrowed an additional \$100,000 under the convertible promissory note. JMJ Financial has no obligation to lend the Company the remaining \$195,000 of available principal amount under the note and may never do so. The Company has no obligation to pay JMJ Financial any amounts on the unfunded portion of the note. The Company may not prepay any portion of the note without JMJ Financial's consent.

The convertible promissory note matures April 26, 2014 and, in addition to the 10% original issue discount, provides for payment of a one-time interest charge of 5% on funded amounts. The convertible promissory note is convertible at any time, in whole or in part, at JMJ Financial's option into shares of the Company's common stock at the lesser of \$8.75 or 70% of the average of the lowest two closing prices in the 20-day pricing period preceding a conversion. However, at no time will JMJ Financial be entitled to convert any portion of the note to the extent that after such conversion, JMJ Financial (together with its affiliates) would beneficially own more than 4.99% of the Company's outstanding shares of common stock as of such date. The Company agreed to reserve at least 160,000 shares of its common stock for conversion of the note.

# NOTES TO THE FINANCIAL STATEMENTS (unaudited)

# 5. SHORT-TERM CONVERTIBLE NOTES & FAIR VALUE OF EMBEDDED DERIVATIVE - (continued)

The note also provides for penalties and rescission rights if the Company does not deliver shares of its common stock upon conversion within the required timeframes.

The convertible promissory note includes customary event of default provisions, and provides for a default rate of the lesser of 18% or the maximum permitted by law. Upon the occurrence of an event of default, the lender may require the Company to pay in cash the "Mandatory Default Amount" which is defined in the note to mean the greater of (i) the outstanding principal amount of the note plus all interest, liquidated damages and other amounts owing under the note, divided by the conversion price on the date payment of such amount is demanded or paid in full, whichever is lower, multiplied by the volume-weighted-average price, or VWAP, on the date payment of such amount is demanded or paid in full, whichever has a higher VWAP, or (ii) 150% of the outstanding principal amount of the note plus 100% of all interest, liquidated damages and other amounts owing under the note.

The Company also granted JMJ Financial the right, at its election, to participate in the next public offering of its securities by exchanging, in whole or in part, the funded portion of this note for a subscription to such public offering in an amount equal to 125% of the sum of the funded portion of the principal amount of being exchanged plus all accrued and unpaid interest, liquidated damages, fees, and other amounts due on such exchanged principal amount. However, the note was subsequently amended in September 2013 to remove this right. See Note 14 — *Subsequent Events*. If the Company completes a public offering of \$10,000,000 or more, JMJ Financial has the right, at its election, to require repayment of the note, in whole or in part, in amount equal to 125% of the sum of the funded principal amount being repaid plus all accrued and unpaid interest liquidated damages, fees, and other amounts due on such principal amount. In September 2013, this note was amended to lower this threshold to \$5,000,000. See Note 14 — *Subsequent Events*.

At July 31, 2013, the outstanding JMJ April 2013 Note was recorded on the balance sheet at its fair value of \$995,166.

# **Hanover Holdings Notes**

On September 19, 2012, in a private placement pursuant to a Note Purchase Agreement, the Company issued Hanover Holdings I, LLC, which the Company refers to as Hanover, a convertible promissory note in the aggregate principal amount of \$132,500, for a purchase price of \$132,500, which the Company refers to as the Initial Hanover PIPE Note. On October 19, 2012, in a private placement pursuant to a note purchase agreement, the Company issued Hanover a convertible promissory note in the aggregate principal amount of \$132,500, for a purchase price of \$132,500, which the Company refers to as the Second Hanover PIPE Note, which, together with the Initial Hanover PIPE Note the Company refers to as the Hanover PIPE Notes.

On December 6, 2012, in a private placement pursuant to a note purchase agreement, the Company issued Hanover a convertible promissory note in the aggregate principal amount of \$100,000 for a purchase price of \$100,000, which the Company refers to as the Hanover December 2012 Note. The Hanover December 2012 Note bears interest at a rate of 12% per annum, which interest accrues, but does not become payable until maturity or acceleration of the principal of such Hanover December 2012 Note. The Hanover December 2012 Note is convertible into shares of the Company's common stock at a conversion price of \$3.75 per share. On December 5, Hanover exchanged the Initial Hanover PIPE Notes for convertible notes in the form of the Hanover December 2012 Note in all material respects (other than date of issuance, exchange date, the maturity date of May 19, 2013 solely with respect to the exchanged Hanover PIPE Note issued in exchange for the Initial Hanover PIPE Note and the maturity date of June 19, 2013 solely with respect to the exchanged Hanover PIPE Note issued in exchange for the Second Hanover PIPE Note) that also are convertible into shares of its common stock at a conversion price of \$3.75 per share, which the Company refers to as the Exchanged Hanover PIPE Notes. In addition, on December 6, 2012, the Company issued Hanover a convertible promissory note in the aggregate principal amount of \$100,000, which the Company

# NOTES TO THE FINANCIAL STATEMENTS (unaudited)

# 5. SHORT-TERM CONVERTIBLE NOTES & FAIR VALUE OF EMBEDDED DERIVATIVE - (continued)

refers to as the Hanover December 2012 Note. Each of the Hanover December 2012 Note and the Exchanged Hanover PIPE Notes are subject to limitations on conversion if after giving effect to such conversion Hanover would beneficially own more than 4.99% of the Company's common stock.

Due to the fixed conversion price of \$3.75, the Company reversed fair value adjustments taken in the period ended October 31, 2012 resulting in the Hanover PIPE Notes being recorded on the balance sheet at principal value. Then, the Company recorded beneficial conversion features in the aggregate principal amount of \$122,092 as a discount to these notes. Accretion of the discounts amounted to \$10,055 and \$122,092 for the three and nine months ended July 31, 2013, respectively.

During the nine months ended July 31, 2013, the note-holder converted principal of \$365,000 into 97,333 shares of the Company's common stock at a conversion rate of \$3.75 per share. During the nine months ended July 31 2013, the Company recognized interest expense of approximately \$72,000 in order to accrete the unamortized debt discount back to the notes' principal through the dates of conversion.

As of July 31, 2013, there were no remaining Hanover Notes.

# Magna Note

As of October 31, 2012, the Magna Exchange Note was recorded at a fair value of \$333,086 on the balance sheet.

During the nine months ended July 31, 2013, Magna converted the remaining approximately \$300,000 in principal into 80,992 shares of the Company's common stock at prices ranging from \$3.21 to \$4.14, resulting in non-cash expense for the period of approximately \$44,000 resulting from the difference between the amount of principal converted and the fair value of the shares issued as a result of the conversion.

As of July 31, 2013, the Magna Exchange Note had been converted in full.

# Chris French

During the nine months ended July 31, 2013, the Company converted principal of \$25,000 of a note issued to Chris French plus accrued interest of approximately \$633, into 4,527 shares of its common stock at a conversion price of \$5.625 per share. In addition, the Company issued a warrant to acquire 2,263 shares, which expires on October 26, 2015 and revalued the warrant liability, at July 31, 2013, with an exercise price of \$5.625, resulting in non-cash expense of approximately \$21,000 resulting from the difference between the fair value of the note as shown on the balance sheet plus accrued interest to-date and the fair value of the shares issued as a result of the conversion.

As of July 31, 2013, this note no longer remained outstanding.

# <u>Asher</u>

On September 11, 2012, in a private placement pursuant to a Note Purchase Agreement, the Company issued Asher Enterprises, Inc, which it refers to as Asher, a convertible promissory note in the aggregate principal amount of \$103,500, for a purchase price of \$100,000, which it refers to as the Asher Note. The Asher Note bears interest at a rate of 8%, which interest accrues, but does not become payable until maturity or acceleration of the principal of the Asher Note. The Asher Note is convertible into shares of the Company's common stock at a conversion price equal to 61% of the arithmetic average of the five lowest closing trading prices for the common stock during the 10 trading day period ending on the latest complete trading day prior to the applicable conversion date. The Asher Note matured on June 13, 2013, nine months from its issuance date. The Asher Note was able to be converted by Asher, at its option, in whole or in part and included a limitation on conversion, which provided that at no time would Asher be entitled to convert any portion of the Asher Note, to the extent that after such conversion, Asher (together with its affiliates) would beneficially own more than 4.99% of the outstanding shares of the common stock of the Company as of such date.

# NOTES TO THE FINANCIAL STATEMENTS (unaudited)

# 5. SHORT-TERM CONVERTIBLE NOTES & FAIR VALUE OF EMBEDDED DERIVATIVE - (continued)

Unrealized losses on the mark-to-market of the Asher Note which amounted to \$47,187, for the period from the date of issuance were recorded as non-cash expense for the period ended October 31, 2012. During the nine months ended July 31, 2013, Asher converted principal of \$103,500 and accrued interest into approximately 16,439 shares of the Company's common stock at a conversion rate of approximately \$6.50/share.

On November 12, 2012, in a private placement pursuant to a note purchase agreement, the Company issued Asher a convertible promissory note in the aggregate principal amount of \$153,500, for a purchase price of \$150,000, which it refers to as the Second Asher Note. The Second Asher Note bears interest at a rate of 8%, which interest accrues, but does not become payable until maturity or acceleration of the principal of the Second Asher Note. The Second Asher Note is convertible into shares of the Company's common stock at a conversion price equal to 65% of the arithmetic average of the five lowest closing trading prices for the common stock during the 10 trading day period ending on the latest complete trading day prior to the applicable conversion date. The Second Asher Note matured on August 14, 2013, nine months from its issuance date. The Second Asher Note may be converted by Asher, at its option, in whole or in part and included a limitation on conversion, which provides that at no time would Asher be entitled to convert any portion of the Second Asher Note, to the extent that after such conversion, Asher (together with its affiliates) would beneficially own more than 4.99% of the outstanding shares of the common stock of the Company as of such date.

Unrealized gains on the mark-to-market of the Second Asher Note which amounted to \$63,980, for the period from the date of issuance were recorded as non-cash income for the period ended July 31, 2013. During the three months ended July 31, 2013, Asher converted principal of \$153,500 and accrued interest into approximately 44,161 shares of the Company's common stock at a conversion prices ranging from \$3.43/share to \$3.90/share.

On May 1, 2013, in a private placement pursuant to a note purchase agreement, the Company issued Asher a convertible promissory note in the aggregate principal amount of \$203,500, for a purchase price of \$200,000, which it refers to as the Third Asher Note. The Third Asher Note bears interest at a rate of 8%, which interest accrues, but does not become payable until maturity or acceleration of the principal of the Third Asher Note. The Third Asher Note is convertible into shares of the Company's common stock at a conversion price equal to 65% of the arithmetic average of the five lowest closing trading prices for the common stock during the 10 trading day period ending on the latest complete trading day prior to the applicable conversion date. The Third Asher Note matures on February 3, 2014, nine months from its issuance date. The Third Asher Note may be converted by Asher, at its option, in whole or in part and included a limitation on conversion, which provides that at no time would Asher be entitled to convert any portion of the Third Asher Note, to the extent that after such conversion, Asher (together with its affiliates) would beneficially own more than 4.99% of the outstanding shares of the common stock of the Company as of such date.

Unrealized losses on the mark-to-market of the Third Asher Note which amounted to \$131,462 for the period from the date of issuance were recorded as non-cash expense for the period ended July 31, 2013. As of July 31, 2013, the Third Asher Note was recorded on the balance sheet at its fair value of \$334.962.

On July 12, 2013, in a private placement pursuant to a note purchase agreement, the Company issued Asher a convertible promissory note in the aggregate principal amount of \$103,500, for a purchase price of \$100,000, which it refers to as the Fourth Asher Note. The Fourth Asher Note bears interest at a rate of 8%, which interest accrues, but does not become payable until maturity or accelerations of the principal of the Fourth Asher Note. The Fourth Asher Note is convertible into shares of the Company's common stock at a conversion price equal to 65% of the arithmetic average of the five lowest closing trading prices for the

# NOTES TO THE FINANCIAL STATEMENTS (unaudited)

# 5. SHORT-TERM CONVERTIBLE NOTES & FAIR VALUE OF EMBEDDED DERIVATIVE - (continued)

common stock during the 10 trading day period ending on the latest complete trading day prior to the applicable conversion date. The Fourth Asher Note matures on April 16, 2014, nine months from its issuance date. The Fourth Asher Note may be converted by Asher, at its option, in whole or in part and included a limitation on conversion, which provides that at no time will Asher be entitled to convert any portion of the Fourth Asher Note, to the extent that after such conversion, Asher (together with its affiliates) would beneficially own more than 4.99% of the outstanding shares of the common stock of the Company as of such date.

Unrealized losses on the mark-to-market of the Fourth Asher Note which amounted to \$69,368, for the period from the date of issuance were recorded as non-cash expense for the period ended July 31, 2013. As of July 31, 2013, the Fourth Asher Note was recorded on the balance sheet at its fair value of \$172,868.

#### **Yvonne Paterson**

During the nine months ended July 31, 2013, the Company converted principal of \$100,000 of a note issued to Yvonne Paterson plus accrued interest of approximately \$2,532, into 18,107 shares of its common stock at a conversion price of \$5.625 per share. In addition, the Company issued a warrant to acquire 9,054 shares, which expires on October 26, 2015 and revalued the warrant liability, at July 31, 2013, with an exercise price of \$5.625, resulting in non-cash expense of approximately \$32,000 resulting from the difference between the fair value of the note as shown on the balance sheet plus accrued interest to-date and the fair value of the shares issued as a result of the conversion.

As of July 31, 2013, this note no longer remained outstanding.

# James Patton

On August 2, 2012, in a private placement pursuant to a Note Purchase Agreement, the Company issued Dr. James Patton, a member of our board of directors, a convertible promissory note, which it refers to as the Patton Note in the principal amount of \$66,667 for a purchase price of \$50,000. The Patton Note was issued with an original issue discount of 25%. Dr. Patton paid \$0.75 for each \$1.00 of principal amount of the Patton Note purchased. The Patton Note is convertible into shares of the Company's common stock at a per share conversion price equal to \$3.16 and is subject to "full ratchet" anti-dilution protection upon certain equity issuances below \$3.16 per share (as may be further adjusted). Additionally, Dr. Patton received a warrant, which the Company refers to as the Patton Warrant, to purchase such number of shares of its common stock equal to 50% of such number of shares of common stock issuable upon conversion of the Patton Note at an exercise price of \$10.625 per share. The Patton Note matured on August 2, 2013 and was redeemable under certain circumstances. The Patton Warrant is exercisable at any time on or before August 2, 2017 and may be exercised on a cashless basis under certain circumstances. The Patton Note and the Patton Warrant each include a limitation on conversion or exercise, as applicable, which provides that at no time will Dr. Patton be entitled to convert any portion of the Patton Note or Patton Warrant, to the extent that after such conversion or exercise, as applicable, Dr. Patton (together with his affiliates) would beneficially own more than 4.99% of the outstanding shares of the common stock as of such date.

As of July 31, 2013, the Patton Warrants had a fair value of \$2,304, resulting in non-cash income of approximately \$8,400 and \$5,700 for the three and nine months ended July 31, 2013, respectively.

During the three months ended July 31, 2013, the Company converted the principal amount of the Patton Note, of \$66,667, into 21,092 shares at a conversion price of \$3.16. The Company recorded non-cash income of approximately \$94,000 and \$3,590 for the three and nine months ended July 31, 2013, respectively.

Accretion of the discount amounted to \$3,355, for the three and nine months ended July 31, 2013.

# NOTES TO THE FINANCIAL STATEMENTS (unaudited)

# 5. SHORT-TERM CONVERTIBLE NOTES & FAIR VALUE OF EMBEDDED DERIVATIVE - (continued)

As of July 31, 2013, the Patton Note no longer remained outstanding and the number of shares of common stock to be acquired upon the exercise of the Patton Warrant remained at 1,778.

# Redwood Management LLC

On June 21, 2013, the Company entered into a bridge financing arrangement with Redwood Management, LLC ("Redwood"), an accredited investor, for which Aegis Capital Corp. acted as placement agent and received an 8% fee based on the consideration paid to to the Company. Accordingly, on June 21, 2013, the Company entered into a Securities Purchase Agreement with Redwood Management LLC, which it refers to as Redwood, and in a private placement thereunder issued Redwood a convertible promissory note in the aggregate principal amount of \$277,777, for a purchase price of \$250,000 (or a 10% original issue discount), which it refers to as the Redwood Note. The Redwood Note bears interest at a rate of 5%, which interest accrues, but does not become payable until maturity or acceleration of the principal of the Redwood Note. The Redwood Note is convertible into shares of the Company's common stock at a conversion price equal to the lesser of (i) \$6.25, or (ii) 70% of the ten day average value weighted average price ("VWAP") for the ten trading days immediately preceding the conversion date. The Redwood Note matures on December 30, 2013, six months from its issuance date. The Redwood Note may be converted by Redwood, at its option, in whole or in part. The Redwood Note includes a limitation on conversion, which provides that at no time will Redwood be entitled to convert any portion of the Redwood Note, to the extent that after such conversion, Redwood (together with its affiliates) would beneficially own more than 4.99% of the outstanding shares of the common stock as of such date.

The Company agreed to reserve at least 2.5 times the number of shares of its common stock actually issuable upon full conversion of the Redwood Note, and not to take certain actions without Redwood's consent and granted Redwood the right, at its election, to participate in future financings subject to certain limited exceptions. So long as the Company is not in default, and provided it has given 20 days prior written notice, it may prepay the Redwood Note in full at any time at a premium of 110% of the amount owed (which multiple increases 4 months after the issuance date). In addition, if the Company completes a financing of \$7,000,000 or more, Redwood has the right, at its election, to require the Company to repay the Redwood Note in full on the closing date of such financing on the same payment terms as noted in the preceding sentence. The Redwood Note includes customary event of default provisions, and provide for a default rate of 14%.

Unrealized losses on the mark-to-market of the Redwood Note which amounted to \$110,972, for the period from the date of issuance were recorded as non-cash expense for the period ended July 31, 2013. As of July 31, 2013, the Redwood Note was recorded on the balance sheet at its fair value of \$388,751.

# 6. NOTES PAYABLE-FORMER OFFICER:

# Moore Notes

The Company has agreed to sell senior promissory notes, which it refers to as the Moore Notes, to Mr. Moore, a Director of the Company and its former chief executive officer, from time to time, under an agreement which we refer to as the Moore Agreement. The Moore Notes bear interest at the rate of 12% per annum. Currently, under the terms of the amended and restated Moore Notes, the maturity date is the earlier of (i) the date of consummation of an equity financing in an amount of \$6.0 million or more or (ii) the occurrence of any event of default as defined in the Moore Notes. As of October 31, 2012, the Company owed Mr. Moore approximately \$477,000 in principal and interest under the Moore Notes.

For the nine months ended July 31, 2013, Mr. Moore loaned the Company \$11,200 under the Moore Notes. The Company paid Mr. Moore \$85,700 principal on the Moore Notes for the nine months ended July 31, 2013. For the three and nine months ended July 31, 2013 as well as the period from inception, the

# NOTES TO THE FINANCIAL STATEMENTS (unaudited)

# 6. NOTES PAYABLE-FORMER OFFICER: - (continued)

Company recorded interest expense of \$7,198, 24,841, \$324,862 respectively. As of July 31, 2013 and October 31, 2012, respectively, the Company was not in default under the terms of the Moore Agreement. The Company intends to repay Mr. Moore when funds are sufficiently available. As of July 31, 2013, the Company owed Mr. Moore approximately \$428,000 in principal and interest under the Moore Notes.

In August 2013, Mr. Moore resigned as Chairman of the Board of Directors and as Chief Executive Officer and entered into a consulting agreement with the Company, which provided for a \$100,000 payment towards the Moore Notes in the event the Company closes a financing greater than \$5,000,00 during the initial term of the consulting agreement (which amount may be increased to \$429,076.59 at the Company's discretion if the financing exceeds \$15,000,000). The consulting agreement also provides that if the Company closes any financing equal to or greater than \$15,000,000 but does not fully satisfy its cumulative outstanding financial obligations, if any, to Mr. Moore as described above, then the Company must pay the remaining balance of any such outstanding financial obligations on the earlier of: (i) six months from the date of closing; or (ii) upon the completion of an underwritten financing (not currently contemplated). See Note 14 — Subsequent Events.

# 7. NOTES PAYABLE-OTHER:

JLSI, LLC

On July 21, 2012, the Company received \$250,000 from JLSI, LLC in return for issuing a promissory note in the principal amount of \$250,000, which bears interest at 33% per annum, compounded annually and which matured on December 31, 2012 ("July 2012 Note"). The Company has recorded approximately \$37,000 in interest related to this promissory note, through December 31, 2012.

On March 10, 2013 the Company entered into an Exchange Agreement with JLSI, LLC to exchange the July 2012 Note in the principal amount of \$250,000 plus interest of approximately \$37,000 for common stock, par value \$.001 per share. On December 31, 2012 the parties agreed to prepare the Exchange Agreement with a fixed conversion price of \$3.75 per share, the market closing price of the Company's common stock on December 31, 2012. The Company issued 76,491 shares during the second fiscal quarter of 2013 to settle the note and interest.

As of July 31, 2013, this note no longer remained outstanding.

# 8. LONG-TERM CONVERTIBLE NOTE

Tonaquint Note

On December 13, 2012, the Company entered into a securities purchase agreement with Tonaquint, Inc., the Tonaquint Purchase Agreement, whereby the Company issued Tonaquint a convertible promissory note for the initial principal sum of \$890,000. The Company refers to this note as the Tonaquint Note. The Tonaquint Note bears interest at a rate of 8% and is due 26 months after its issue date. The Tonaquint Note can currently be converted at any time, from time to time, at the option of the holder, in whole or in part, a fixed price of \$20.00 per share but is subject to adjustment if and whenever on or after six months from the issue date the Company issues shares of its common stock or other securities convertible into or exchangeable for shares of its common stock below the current conversion price of \$20.00.

On the closing date, Tonaquint (i) funded \$400,000 in cash, (ii) issued a secured mortgage note in the principal amount of \$200,000, which is referred to as Mortgage Note 1, and (iii) issued an additional secured mortgage note in the principal amount of \$200,000, which is referred to as Mortgage Note 2. Mortgage Note 1 bore interest at a rate of 5% and was due on the earlier of (i) 60 days following the maturity date under the Tonaquint Note, and (ii) the later of (A) eight months after the closing date under the Tonaquint Purchase Agreement and (B) satisfaction of certain payment conditions. Mortgage Note 2 bore interest at a rate of 5% and was due on the earlier of (i) 60 days following the maturity date under the Tonaquint Note,

# NOTES TO THE FINANCIAL STATEMENTS (unaudited)

# 8. LONG-TERM CONVERTIBLE NOTE - (continued)

and (ii) the later of (A) 10 months after the closing date under the Tonaquint Purchase Agreement and (B) satisfaction of certain payment conditions.

Beginning in June 2013, the Company began making monthly installment payments on the Tonaquint Note as required by the terms of the note, which contemplates 18 installment payments equal to approximately \$50,000. These installment payments may be made at the Company's option in cash or in stock although they must be made in cash if certain conditions are not met. If it chooses to make installment payments in stock, then such stock will be issued at a price per share equal to 80% of the average of the 5 lowest daily closing bid prices for the common stock during the 20 consecutive trading days prior to the installment date (which is adjusted to 70% if the average of the 3 lowest volume weighted average prices during such 20-day period is less than \$1.25 per share). Tonaquint has the right to receive additional shares or the Company's common stock if the market price of the common stock is lower than the price per share on the installment date.

During the three months ended July 31, 2013, the Company issued 27,583 shares of its common stock, in lieu of a cash installment payment, to satisfy \$49,444 of principal and approximately \$49,000 in accrued interest. This principal payment was converted into shares of common stock at a conversion price of \$3.57.

Unrealized losses on the mark-to-market of the Tonaquint Note, which amounted to \$264,124, were recorded as a non-cash expense, for the three months ended July 31, 2013. As of July 31, 2013, the Tonaquint Note was recorded on the balance sheet at its fair value of \$1,104,680.

On December 13, 2012, the Company also issued Tonaquint a warrant to purchase the number of shares equal to 75% of the principal sum of \$890,000 under the Tonaquint Note divided by market price as of the issue date as defined in the warrant agreement. This warrant expires 5-years from the issue date and provides for a variable exercise price per share as defined in the warrant agreement. On March 14, 2013, the Company issued 170,624 shares of its common stock resulting from the partial cashless exercise of the warrant issued to Tonaquint in December 2012. Additionally, on March 13, 2013 and March 19, 2013 Tonaquint made accelerated payments (including interest income) of \$202,493 and \$202,657 respectively owed to the Company under Mortgage Note 1 and Mortgage Note 2 described above. Accordingly, the Company recorded an increase to cash, interest income and short-term convertible notes received during the second fiscal quarter of 2013. Warrants to purchase up to 86,283 shares of the Company's common stock issued to Tonaquint remain outstanding.

# 9. COMMON STOCK WARRANT LIABILITY

# Warrants

As of July 31, 2013, there were outstanding warrants to purchase 899,494 shares of the Company's common stock with exercise prices ranging from \$4.375 to \$21.25 per share. Information on the outstanding warrants is as follows:

Type	Ex	ercise Price	Amount	<b>Expiration Date</b>	Type of Financing
Exchange	\$	18.75	278,329	October 2014	July 2012
Warrants – Nonexercisable					Exchanges
Common Stock Purchase Warrant	\$	18.75	28,632	May 2015	May 2011 Convertible Debt Financing
Common Stock Purchase Warrant	\$	18.75	11,628	October 2014 - October 2015	Oct 2011 Convertible Debt Financing

## NOTES TO THE FINANCIAL STATEMENTS (unaudited)

9. COMMON STOCK WARRA	NT LIABILITY Exercise Price	– (continued) Amount	Expiration Date	Type of Financing
Common Stock Purchase Warrant	\$ 18.75	17,706	May 2015 - January 2016	December 2011 Convertible Debt Financing
Common Stock Purchase Warrant	\$ 18.75	13,333	May 2017	May 2012 Convertible Debt Financing
Common Stock Purchase Warrant	\$ 15.11 - 21.25	214,416	December 2013 - April 2015	Bridge Notes
Common Stock Purchase Warrant	\$ 4.375	1,333	December 2015	Stock Purchase Agreement
Common Stock Purchase Warrant	\$ 18.75	376	N/A	Vendor & Other
Common Stock Purchase Warrant	\$10.625 - 18.75	29,883	May 2014 - May 2017	Placement Agent - Convertible Debt Financing
Common Stock Purchase Warrant	5.625 - 10.625	13,095	October 2015 - August 2017	August - September 2012 Convertible Promissory Notes
Common Stock Purchase Warrant	357	86,283	December 2014	Tonaquint Promissory Note
	Subtotal:	695,014		
Common Stock Purchase Warrant	TBD <sup>(</sup>	204,480	April 2014	Preferred Stock Agreement (4/04/2011)
	<b>Grand Total</b>	899,494		

<sup>(1)</sup> During December 2011, the Company unreserved for issuance shares related to the preferred stock warrants. If exercisable, exercise price means an amount per warrant share equal to the closing sale price of a share of common stock on the applicable tranche notice date.

As of October 31, 2012, there were outstanding warrants to purchase 802,580 shares of the Company's common stock with exercise prices ranging from \$6.625 to \$21.25 per share. Information on the outstanding warrants is as follows:

Type	Ex	ercise Price	Amount	<b>Expiration Date</b>	Type of Financing
Exchange Warrants –	\$	18.75	278,329	October 2014	July 2012 Warrant
Nonexercisable					Exchanges
Common Stock Purchase Warrant	\$	18.75	28,632	May 2015	May 2011 Convertible Debt Financing

## NOTES TO THE FINANCIAL STATEMENTS (unaudited)

9. COMMON STOCK WAI	ION STOCK WARRANT LIABILITY - Exercise Price		– (continued) Amount	Expiration Date	Type of Financing			
Common Stock Purchase Warrant	\$	18.75	11,628	October 2014 - October 2015	October 2011 Convertible Debt Financing			
Common Stock Purchase Warrant	\$	18.75	17,706	January 2015 - January 2016	December 2011 Convertible Debt Financing			
Common Stock Purchase Warrant	\$	18.75	22,222	May 2017	May 2012 Convertible Debt Financing			
Common Stock Purchase Warrant	\$14.9	)5 - 21.25	198,036	January 2013 - April 2015	Bridge Notes			
Common Stock Purchase Warrant	\$	18.75	376	N/A	Vendor & Other			
Common Stock Purchase Warrant	\$	18.75	29,883	May 2014 - May 2017	Placement Agent - Convertible Debt Financing			
Common Stock Purchase Warrant	6.62	25 - 18.75	11,288	October 2015 - August 2017	August - September 2012 Convertible Promissory Notes			
		Subtotal:	598,100					
Common Stock Purchase Warrant		TBD <sup>(1)</sup>	204,480	April 2014	Preferred Stock Agreement (4/04/2011)			
	Gra	nd Total	802,580					

(1) During December 2011, the Company unreserved for issuance shares related to the preferred stock warrants. If exercisable, exercise price means an amount per warrant share equal to the closing sale price of a share of common stock on the applicable tranche notice date.

At both July 31, 2013 and October 31, 2012, the Company had approximately 122,000 and 121,000 of its outstanding warrants, respectively, classified as equity (equity warrants). At issuance, equity warrants are recorded at their relative fair values, using the Relative Fair Value Method, in the shareholders' equity section of the balance sheet. Its equity warrants can only be settled through the issuance of shares and are not subject to anti-dilution provisions.

As of July 31 2013, the Company had approximately 777,000 of its total approximately 899,000 outstanding warrants classified as liability warrants (common stock warrant liability). The fair value of the warrant liability, as of July 31, 2013 was approximately \$0.7 million. At October 31, 2012, the Company had approximately 682,000 of its total approximately 803,000 outstanding warrants classified as liability warrants (common stock warrant liability). The fair value of the warrant liability, as of October 31, 2012, was approximately \$0.4 million. In fair valuing the warrant liability, at July 31, 2013 and October 31, 2012, the Company used the following inputs in its Black-Scholes Model (BSM Model):

## NOTES TO THE FINANCIAL STATEMENTS (unaudited)

## 9. COMMON STOCK WARRANT LIABILITY - (continued)

	(Unaudited) July 31, 2013	October 31, 2012
Exercise Price:	\$ 4.375 – 21.25	\$ 6.625 – 21.25
Stock Price	3.50	5.625
Expected Term:	153 – 1588 days	81 – 1736 days
Expected Volatility	93.73% - 153.00%	66.51% - 146.78 %
Risk Free Rate:	.08% – .0995 %	0.09056 %

### Warrant Liability

As of July 31, 2013, the Company had approximately 777,000 of its total approximately 899,000 warrants classified as liabilities (liability warrants). Of these 777,000 liability warrants, approximately 499,000 warrants are outstanding and 278,000 warrants are exchange warrants — nonexercisable. The Company utilizes the BSM Model to calculate the fair value of these warrants at issuance and at each subsequent reporting date. For those warrants with exercise price reset features (anti-dilution provisions), the Company computes multiple valuations, each quarter, using an adjusted BSM model, to account for the various possibilities that could occur due to changes in the inputs to the BSM model as a result of contractually-obligated changes (for example, changes in strike price to account for down-round provisions). The Company effectively weights each calculation based on the likelihood of occurrence to determine the value of the warrants at the reporting date. Approximately 124,000 of the Company's 804,000 liability warrants are subject to anti-dilution provisions. A certain number of liability warrants contain a cash settlement provision in the event of a fundamental transaction (as defined in the common stock purchase warrant). Any changes in the fair value of the warrant liability (i.e. the total fair value of all outstanding liability warrants at the balance sheet date) between reporting periods will be reported in the statement of operations.

As of July 31, 2013 and October 31, 2012, the fair value of the warrant liability was approximately \$736,000 and \$434,000, respectively. For the three months ended July 31, 2013 and 2012, the Company reported income of approximately \$1.8 million and \$1.7 million, respectively due to changes in the fair value of the warrant liability. For the nine months ended July 31, 2013 and 2012, the Company reported expense of approximately \$1.1 million and income of approximately \$4.9 million, respectively, due to changes in the fair value of the warrant liability.

## Exercise of Warrants

During the nine months ended July 31, 2013, an accredited investor exercised 8,889 warrants at an exercise price of \$10.625, resulting in net proceeds to the Company of \$94,444. During the nine months ended July 31, 2012, investors in the Company exercised 21,961 warrants at a price of \$18.75 per share, resulting in total proceeds to the Company of approximately \$412,000.

## Warrants with Anti-Dilution Provisions

Some of the Company's warrants (approximately 124,000) contain anti-dilution provisions originally set at \$25.00 with a term of five years. As of July 31, 2013, these warrants had an exercise price of approximately \$15.11. As of October 31, 2012, these warrants had an exercise price of approximately \$18.70. If the Company issues any common stock, except for exempt issuances as defined in the warrant for consideration less than the exercise price then the exercise price and the amount of warrant shares available would be adjusted to a new price and amount of shares per the "weighted average" formula included in the warrant. For the three months ended July 31, 2013, this anti-dilution provision required the Company to issue approximately 10,000 additional warrant shares; and the exercise price to be lowered to a de minimis amount (\$15.11). Any future financial offering or instrument issuance below the current exercise price will cause further anti-dilution and re-pricing provisions in approximately 124,000 of its total outstanding warrants.

## NOTES TO THE FINANCIAL STATEMENTS (unaudited)

## 9. COMMON STOCK WARRANT LIABILITY - (continued)

For those warrants with exercise price reset features (anti-dilution provisions), the Company computes multiple valuations, each quarter, using an adjusted BSM model, to account for the various possibilities that could occur due to changes in the inputs to the BSM model as a result of contractually-obligated changes (for example, changes in strike price to account for down-round provisions). The Company utilized different exercise prices of \$15.11 and \$12.50, weighting the possibility of warrants being exercised at \$15.11 between 40% and 50% and warrants being exercised at \$12.50 between 60% and 50%.

As of July 31, 2013, there were outstanding warrants to purchase 621,165 shares of the Company's common stock and exchange warrants — nonexercisable to purchase 278,329 shares of the Company's common stock with exercise prices ranging from \$4.375 to \$21.25 per share.

## 10. STOCK OPTIONS

The Company has one active stock and cash-based incentive plan, the 2011 Omnibus Incentive Plan, which it refers to as the Incentive Plan, pursuant to which the Company has granted stock options to executive officers, directors, employees and consultants. The Incentive Plan was adopted on August 22, 2011 and approved by the stockholders on September 27, 2011. An aggregate of 160,000 shares of the Company's common stock (subject to adjustment by the Compensation Committee of the Board) are reserved and available for delivery under the Incentive Plan. On August 13, 2012, at the Company's annual meeting, stockholders ratified and approved an amendment to our Incentive Plan to increase the aggregate number of shares of common stock authorized for issuance under such plan to 520,000. As of July 31, 2013, the Company had granted 271,560 options to employees, directors and consultants, at exercise prices ranging from \$9.375 to \$18.75. All of the company's outstanding options have intrinsic value of \$0.

The Incentive Plan supersedes all of the Company's previous stock option plans, which include the 2004 Stock Option Plan, the 2005 Stock Option Plan and the 2009 Stock Option plan under which the Company had options to purchase 19,052, 42,952 and 142,735 shares of common stock outstanding. The terms and conditions of the options outstanding under these plans remain unchanged. As of July 31, 2013, the Company had total outstanding options of 467,923.

Total compensation cost for the Company's stock plans recognized in the statement of operations for the three months ended July 31, 2013 was approximately \$320,000, of which approximately \$98,000 was included in research and development expenses and approximately \$222,000 was included in general and administrative expenses. For the three months ended July 31, 2012, total compensation cost for the Company's stock plans recognized in the statement of operations was approximately \$290,000 of which approximately \$128,000 was included in research and development expenses and approximately \$162,000 was included in general and administrative expenses. For the nine months ended July 31, 2013, total compensation cost for the Company's stock plans recognized in the statement of operations was approximately \$2.6 million of which approximately \$1.0 million was included in research and development and approximately \$1.6 million was included in general and administrative expenses. For the nine months ended July 31, 2012, total compensation cost for the Company's stock plans recognized in the statement of operations was approximately \$878,000 of which approximately \$398,000 was included in research and development and approximately \$480,000 was included in general and administrative expenses.

The fair value of options granted for the nine months ended July 31, 2013 and 2012 amounted to \$1,657,500 and \$2,539,792, respectively.

As of July 31, 2013, there was approximately \$1,472,000 of unrecognized compensation cost related to non-vested stock option awards, which is expected to be recognized over a remaining average vesting period of 1.42 years.

## NOTES TO THE FINANCIAL STATEMENTS (unaudited)

## 10. STOCK OPTIONS - (continued)

A summary of changes in the stock option plan for nine months ended July 31, 2013 is as follows:

	Number of Options	ighted-Average xercise Price
Outstanding at October 31, 2012:	358,459	\$ 20.00
Granted	134,600	\$ 9.375
Exercised	_	_
Expired	(25,136)	18.75
Outstanding at July 31, 2013	467,923	\$ 17.50
Vested and Exercisable at July 31, 2013	290,300	\$ 17.50

## 2011 Employee Stock Purchase Plan

The Company's board of directors adopted the Advaxis, Inc. 2011 Employee Stock Purchase Plan, which it refers to as the ESPP, on August 22, 2011, and its stockholders approved the ESPP on September 27, 2011. The ESPP allows employees to purchase common stock of the Company at an 85% discount to the market price on designated exercise dates. Employees were eligible to participate in the ESPP beginning December 30, 2011 and the Company has reserved 40,000 shares of its common stock for issuance under the ESPP.

During the nine months ended July 31, 2013, approximately \$22,575 was withheld from employees, on an after-tax basis, in order to purchase approximately 5,290 shares of common stock in February, May and August 2013. During the nine months ended July, 2012, approximately \$18,300 was withheld from employees, on an after-tax basis, in order to purchase 1,657 shares of common stock.

### 11. COMMITMENTS AND CONTINGENCIES

## Brio Claim

On March 22, 2013, the Company was notified that a lawsuit against it had been filed by Brio Capital L.P., which it refers to as Brio, in the Supreme Court of the State of New York, County of New York, titled Brio Capital L.P. v. Advaxis Inc., Case No. 651029/2013, which it refers to as the Action. The complaint in the Action alleges, among other things, that the Company breached the terms of certain warrants to purchase shares of its common stock that it originally issued to Brio on October 17, 2007 and on June 18, 2009, each at an initial exercise price of \$25.00 per share, and that Brio has suffered damages as a result thereof. Brio's complaint seeks (i) a preliminary and permanent injunction directing the Company to issue to Brio 21,742 shares of its common stock, along with the necessary corporate resolutions and legal opinions to enable Brio to sell such common stock publicly without restriction; and (ii) damages of at least \$500,000 (in an amount to be determined at trial), along with interest, costs and attorneys' fees related to the Action. On April 15, 2013, in partial settlement of the Brio lawsuit, the Company issued 21,742 shares of common stock, recorded non-cash expense of approximately \$232,000 for the nine months ended July 31, 2013 and provided certain corporate resolutions and legal opinions necessary to enable Brio Capital L.P. to sell such common stock publicly without restriction. The Company believes the remaining claims under the Action are entirely without merit, and it intends to vigorously defend itself against the Action.

## University of Pennsylvania

On May 10, 2010, the Company entered into a second amendment to the Penn license agreement pursuant to which it acquired exclusive licenses for an additional 27 patent applications related to its proprietary *Listeria* vaccine technology. As part of this amendment the Company exercised its option for the rights to seven additional patent dockets, including 23 additional patent applications, at an option exercise fee payable in the form of \$35,000 in cash and \$70,000 in its common stock (approximately 3,111 shares of its common stock based on a price of \$22.50 per share) and agreed to pay historical patent costs incurred by

## NOTES TO THE FINANCIAL STATEMENTS (unaudited)

## 11. COMMITMENTS AND CONTINGENCIES - (continued)

Penn at a cost of approximately \$462,000. As of July 31, 2013, the Company owed Penn approximately \$460,000 under all licensing agreements.

Numoda

On June 19, 2009 the Company entered into a Master Agreement and on July 8, 2009, it entered into a Project Agreement with Numoda Corporation, which it refers to as Numoda, a leading clinical trial and logistics management company, to oversee Phase II clinical activity with ADXS11-001 for the treatment of invasive cervical cancer and CIN. Numoda is responsible globally for integrating oversight and logistical functions with the clinical research organizations, contract laboratories, academic laboratories and statistical groups involved. The scope of this agreement covers over three years and is estimated to cost approximately \$12.2 million for both trials. Pursuant to the Master Agreement, the Company is permitted to pay a portion of outstanding charges to Numoda in the form of the Company's common stock and during May 2010, the Company issued 28,000 shares of its common stock to an affiliate of Numoda in satisfaction of \$350,000 in services rendered by Numoda to the Company under the Master Agreement. The Company has recorded deferred expenses on the balance sheet for this amount and amortizes this amount to expense over the life of the agreement. As the Company is billed by Numoda on a monthly basis, these costs are capitalized to deferred expenses. As the clinical trials progress in terms of patient enrollment and time, the Company reduces the deferred expense balance and recognizes clinical trials expense on the statement of operations. From inception through July 31, 2013, the Company has paid Numoda approximately \$7.65 million.

As of July 31, 2013, the Company owed Numoda approximately \$1.4 million, which is recorded in Accounts Payable.

### Numoda-Socius Stock Issuance

On July 24, 2012, the Circuit Court of the 11<sup>th</sup> Judicial Circuit in and for Miami-Dade County, Florida entered an Order Approving Stipulation for Settlement of Claim, which the Company refers to as the Order, in the matter titled Socius CG II, Ltd. v. Advaxis, Inc. The Order, together with the Stipulation for Settlement Claim, which the Company refers to as the Stipulation, provide for the full and final settlement of Socius's \$2,888,860 claim against the Company (\$1.8 million claim from Numoda plus approximately \$1 million in transaction related costs) in connection with past due invoices relating to clinical trial services, which the Company refers to as the Claim. Socius purchased approximately \$1.8 million of the Claim against the Company from Numoda Corporation.

Pursuant to the terms of the Order and the Stipulation, the Company issued and delivered to Socius an aggregate of 197,449 shares of its common stock for the entire Claim in the period from July to November 2012, which were subject to adjustment as described in the Stipulation. During the three and nine months ended July 31, 2013, the Company recorded non-cash income of approximately \$0 and \$615,000 related to the issuance of stock to Socius in settlement of the Claim.

## Separation Agreement

On March 6, 2013, the Company announced the departure of Dr. John Rothman, the Company's former Executive Vice President of Clinical and Scientific Operations, effective March 1, 2013. On March 20, 2013, the Company entered into a Separation Agreement and General Release with Dr. Rothman, pursuant to which Dr. Rothman released the Company from all claims and agreed to continue to assist the Company as a consultant until February 28, 2014 in exchange for (i) being compensated on an hourly basis for certain project assignments as requested by the Company, (ii) receiving an aggregate of approximately \$275,000, paid in installments over the course of the one year consulting period, and (iii) all of the options to purchase shares of the Company's common stock held by Dr. Rothman being fully vested with the exercise period of such options being extended until March 1, 2015.

## NOTES TO THE FINANCIAL STATEMENTS (unaudited)

## 11. COMMITMENTS AND CONTINGENCIES - (continued)

Office & Laboratory Lease

In April 2011, the Company entered into a Sublease Agreement and relocated the current offices and laboratory to an approximately 10,000 square foot leased facility in Princeton, NJ which approximates \$21,000 per month plus utilities. Utility costs are estimated to be approximately \$7,200 per month and are capped at approximately \$10,700 per month. The Company made an initial payment of approximately \$54,000 prior to entering the new facility. Approximately \$38,000 of the initial \$54,000 payment was for the security deposit and was recorded on the balance sheet as a long-term asset. The Sublease Agreement has a termination date of November 29, 2015. The Company expects its annual lease costs to approximate \$337,000 per year (approximately \$1.02 million in the aggregate) until the termination of this agreement in November 2015.

On March 13, 2013, the Company entered into a modification of the Sublease Agreement whereby all unpaid accrued lease amounts and future lease amounts through June 30, 2013, which the Company estimated to be approximately \$450,000, would be satisfied by a payment in total of \$200,000, with \$100,000 paid on March 13, 2013 and \$100,000 payable upon the consummation of a future capital raising transaction by the Company. In addition, lease payments for the period July 1, 2013 through November 30, 2015 will be reduced to a total of \$20,000 per month.

#### Other

Pursuant to a Clinical Research Service Agreement, executed in April 2005, the Company is obligated to pay Pharm — Olam International for service fees related to a Phase I clinical trial. As of July 31, 2013, the Company has no outstanding balance of on this agreement. During the nine months ended July 31, 2013, the Company settled an aged payable balance in the amount of \$223,620 for a payment of \$75,000, recording non-cash income of approximately \$148,000 on this transaction.

Sale of Net Operating Losses (NOLs)

The Company may be eligible, from time to time, to receive cash from the sale of its Net Operating Losses under the State of New Jersey NOL Transfer Program. In December 2012, the Company received notification that it will receive a net cash amount of approximately \$725,000 from the sale of its state NOLs and research and development tax credits for the periods ended October 31, 2010 and 2011. These proceeds were received in January 2013.

## 12. SHAREHOLDERS' EQUITY

**Equity Enhancement Program** 

On October 26, 2012, the Company entered into a Common Stock Purchase Agreement, which it refers to as the Hanover Purchase Agreement, with Hanover, which requires Hanover to purchase up to \$10.0 million of shares of its common stock over the 24-month term following the effectiveness of the resale registration statement. The purchase price for such shares of common stock will be the higher of (i) the minimum price, which the Company refers to as the Floor Price, set forth in its notice electing to effect such issuance, and (ii) 90% of the arithmetic average of the five lowest closing sale prices of the common stock during the applicable ten trading day pricing period (or, if less, the arithmetic average of all trading days with closing sale prices in excess of the Floor Price), subject to adjustment. Each trading day with a closing sale price less than the Floor Price is excluded from the calculation of the purchase price and automatically reduces the number of trading days in the applicable pricing period.

In consideration for Hanover's execution and delivery of the Hanover Purchase Agreement, in connection with the execution and delivery of the Hanover Purchase Agreement, the Company issued Hanover 28,000 Commitment Fee Shares in November 2012. The Company recognized non-cash expense of approximately \$157,000 related to the issuance of the Commitment Fee Shares in the nine months ended July 31, 2013. The Company has also agreed to issue Hanover additional Maintenance Fee Shares of its common stock in the

## NOTES TO THE FINANCIAL STATEMENTS (unaudited)

## 12. SHAREHOLDERS' EQUITY - (continued)

event that no shares of common stock have been purchased or sold pursuant to the Hanover Purchase Agreement during any calendar quarter during the 24 month term per the terms of the Hanover Purchase Agreement.

The Hanover Purchase Agreement provides for indemnification of Hanover and its affiliates in the event that the Company breaches any of its representations and warranties under the Hanover Purchase Agreement.

In connection with the Hanover Purchase Agreement, on October 26, 2012, the Company entered into a registration rights agreement, which it refers to as the Hanover Registration Rights Agreement, with Hanover, and granted to Hanover certain registration rights related to the Commitment Fee Shares, the Maintenance Fee Shares, and the shares issuable under the Hanover Purchase Agreement. Under the Hanover Registration Rights Agreement, the Company filed with the SEC a registration statement for the purpose of registering the resale of the common stock issued to Hanover.

During the three months ended July 31, 2013, the Company sold 3,200 shares of its common stock for proceeds totaling \$23,940. During the nine months ended July 31, 2013, the Company sold 348,724 shares of its common stock for proceeds totaling \$2,934.624.

### Ironridge Settlement

On December 20, 2012, the Superior Court of the State of California for the County of Los Angeles Central District entered an Order for Approval of Stipulation for Settlement of Claims, which the Company refers to as the Order, in the matter titled <u>Ironridge Global IV, Ltd. vs. Advaxis, Inc.</u> The Order, together with the Stipulation for Settlement of Claims, which the Company refers to as the Stipulation, dated December 19, 2012, between the Company and Ironridge Global IV, Ltd., which it refers to as Ironridge, provides for full and final settlement of Ironridge's \$692,761 claim against the Company in connection with past due invoices relating to attorney fees, which Ironridge purchased pursuant to a Receivable Purchase Agreement, dated December 14, 2012, which the Company refers to as the Claim. Pursuant to the terms of the Order and the Stipulation, the Company was obligated to issue 267,117 shares of its common stock to settle the \$692,761 owed. On December 21, 2012, the Company issued and delivered to Ironridge 360,000 shares of its common stock, par value \$0.001 per share. Accordingly, Ironridge returned 92,883 shares of its common stock on January 30, 2013.

## Series B Preferred Stock Financing

On July 19, 2010, the Company entered into a Series B Preferred Stock Purchase Agreement with Optimus (the "Series B Purchase Agreement"), pursuant to which Optimus agreed to purchase, upon the terms and subject to the conditions set forth therein and described below, up to \$7.5 million of the Company's newly authorized, non-convertible, redeemable Series B preferred stock ("Series B Preferred Stock") at a price of \$10,000 per share. Under the terms of the Series B Purchase Agreement, subject to the Company's ability to maintain an effective registration statement for the Warrant Shares (as defined below), the Company may from time to time until July 19, 2013, present Optimus with a notice to purchase a specified amount of Series B Preferred Stock. Subject to satisfaction of certain closing conditions, Optimus is obligated to purchase such shares of Series B Preferred Stock on the 10th trading day after the date of the notice. The Company will determine, in its sole discretion, the timing and amount of Series B Preferred Stock to be purchased by Optimus, and may sell such shares in multiple tranches. Optimus will not be obligated to purchase the Series B Preferred Stock upon the Company's notice (i) in the event the average closing sale price of the Company's common stock during the nine trading days following delivery of such notice falls below 75% of the closing sale price of the Company's common stock on the trading day prior to the date such notice is delivered to Optimus, or (ii) to the extent such purchase would result in the Company and its affiliates beneficially owning more than 9.99% of the Company's outstanding common stock. The Series B Preferred Stock is only redeemable at the option of the Company as set forth in the Company's Certificate of

## NOTES TO THE FINANCIAL STATEMENTS (unaudited)

## 12. SHAREHOLDERS' EQUITY - (continued)

Designations of Preferences, Rights and Limitations of Series B Preferred Stock and not otherwise subject to redemption or repurchase by the Company in any circumstances.

Pursuant to the Series B Purchase Agreement, on July 19, 2010, the Company issued to an affiliate of Optimus a three-year warrant to purchase up to 324,000 shares of the Company's common stock (the "Warrant Shares"), at an initial exercise price of \$31.25 per share, subject to adjustment as described below. The warrant consists of and is exercisable in tranches, with a separate tranche being created upon each delivery of a tranche notice under the Series B Purchase Agreement. On each tranche notice date, that portion of the warrant equal to 135% of the tranche amount will vest and become exercisable, and such vested portion may be exercised at any time during the exercise period on or after such tranche notice date. On and after the first tranche notice date and each subsequent tranche notice date, the exercise price of the warrant will be adjusted to the closing sale price of a share of the Company's common stock on the applicable tranche notice date. The exercise price of the warrant may be paid (at the option of the affiliate of Optimus) in cash or by its issuance of a four-year, full-recourse promissory note, bearing interest at 2% per annum, and secured by a specified portfolio of assets. However, such promissory note is not due or payable at any time that (a) the Company is in default of any preferred stock purchase agreement for Series B Preferred Stock or any warrant issued pursuant thereto, any loan agreement or other material agreement or (b) there are any shares of the Series B Preferred Stock issued or outstanding. In addition, the Company redeemed two hundred twenty-six (226) shares of Series B Preferred Stock held by the Investor for an aggregate redemption price of \$3,141,004 consisting of (i) cash in an amount of \$76,622 and (ii) cancellation of certain promissory notes issued by an affiliate of the Investor to the Company in the aggregate amount of \$3,051,000 and accrued interest of approximately \$13,382. This resulted in a net promissory note receivable of \$9,998,210 as of October 31, 2011. The Company also recorded \$50,402, \$149,562 and \$485,812 in accrued interest on the promissory notes through the three and nine months ended July 31, 2013 and the twelve months ended October 31, 2012, respectively. The value of the Promissory Note and Interest Receivable was \$10,633,584 and \$10,484,022 as of July 31, 2013 and October 31, 2012, respectively. The promissory bears interest at 2% per annum which is credited directly to capital.

On April 4, 2011, the Company and Optimus entered into an amendment to the Preferred Stock Purchase Agreement dated July 19, 2010 between the Company and Optimus. Under the amendment, Optimus remains obligated, from time to time until July 19, 2013, to purchase up to an additional 284 shares of non-convertible, redeemable Series B Preferred Stock, \$0.001 par value per share at a purchase price of \$10,000 per share upon notice from the Company to the Investor, subject to the satisfaction of certain conditions set forth in the Purchase Agreement.

In order to satisfy certain conditions set forth in the Preferred Stock Purchase Agreement that would allow the Company to require the Investor to purchase the remaining shares of Series B Preferred Stock under the Preferred Stock Purchase Agreement, the Amendment provides that, among other things, the Company will issue to the Holder a three-year warrant (the "Additional Warrant") to purchase up to an additional 204,480 shares of the Company's common stock, at an initial exercise price of \$18.75 per share, subject to adjustment as described below. The Additional Warrant will become exercisable on the earlier of (i) the date on which a registration statement registering for resale the shares of the Company's common stock issuable upon exercise of the Additional Warrant (the "Warrant Shares") becomes effective and (ii) the first date on which such Warrant Shares are eligible for resale without limitation under Rule 144 (assuming a cashless exercise of the Additional Warrant). The Additional Warrant consists of and is exercisable in tranches, with a separate tranche being created upon each delivery of a tranche notice under the Preferred Stock Purchase Agreement. On each tranche notice date, that portion of the Additional Warrant equal to 135% of the tranche amount will vest and become exercisable, and such vested portion may be exercised at any time during the exercise period on or after such tranche notice date. On and after the first tranche notice date and each subsequent tranche notice date, the exercise price of the Additional Warrant will be adjusted to the closing

## NOTES TO THE FINANCIAL STATEMENTS (unaudited)

## 12. SHAREHOLDERS' EQUITY - (continued)

sale price of a share of the Company's common stock on the applicable tranche notice date. The exercise price of the Additional Warrant may be paid (at the option of the Investor) in cash or by the Investor's issuance of a four-year, full-recourse promissory note (each, a "Promissory Note"), bearing interest at 2% per annum, and secured by specified portfolio of assets. However, no Promissory Note will be due or payable at any time that (a) the Company is in default of any preferred stock purchase agreement for Series B Preferred Stock or any warrant issued pursuant thereto, any loan agreement or other material agreement or (b) there are any shares of the Company's Series B Preferred Stock issued or outstanding. The Additional Warrant also provides for cashless exercise in certain circumstances. If a "Funding Default" (as such term is defined in the Additional Warrant) occurs and the Additional Warrant has not previously been exercised in full, the Company has the right to demand surrender of the Additional Warrant (or any remaining portion thereof) without compensation, and the Additional Warrant will automatically be cancelled.

Holders of Series B preferred stock will be entitled to receive dividends, which will accrue in shares of Series B preferred stock on an annual basis at a rate equal to 10% per annum from the issuance date. Accrued dividends will be payable upon redemption of the Series B preferred stock or upon the liquidation, dissolution or winding up of the Company. In the event the Company redeems all or a portion of any shares of the Series B Preferred Stock then held by Optimus, Optimus shall apply, and the Company may offset, the proceeds of any such redemption to pay down the accrued interest and outstanding principal of the Promissory Note from Optimus.

As of July 31, 2013, the Series B preferred stock had a liquidation preference of \$10,277,570 comprised of \$10,000 per share plus the total of the cumulative accrued dividends in the amount of \$2,877,570. At October 31, 2012 the Series B preferred stock had a liquidation preference of \$9,722,570 comprised of \$10,000 per share plus the total of the cumulative accrued dividends in the amount of \$2,322,570. During the three and nine months ended July 31, 2013 and 2012 and the period from March 1, 2002 (date of inception) to July 31, 2013, the Company accrued dividends of \$185,000, \$555,000 and \$2,877,570, respectively.

On April 4, 2011, the Company and the Holder also entered into an Amended and Restated Security Agreement to ensure that any Promissory Note issued upon exercise of the Additional Warrant will be entitled to the benefits of the security and collateral provisions of the Security Agreement dated as of July 19, 2010.

During the nine months ended July 31, 2013 and 2012, the Company did not sell any preferred shares to Optimus.

As of both July 31, 2013 and October 31, 2012, the Company continued to have 284 shares of its Series B Preferred Stock available for sale to Optimus at a gross purchase price of \$10,000.

## 13. FAIR VALUE

The authoritative guidance for fair value measurements defines fair value as the exchange price that would be received for an asset or paid to transfer a liability (an exit price) in the principal or the most advantageous market for the asset or liability in an orderly transaction between market participants on the measurement date. Market participants are buyers and sellers in the principal market that are (i) independent, (ii) knowledgeable, (iii) able to transact, and (iv) willing to transact. The guidance describes a fair value hierarchy based on the levels of inputs, of which the first two are considered observable and the last unobservable, that may be used to measure fair value which are the following:

- Level 1 Quoted prices in active markets for identical assets or liabilities
- Level 2 Inputs other than Level 1 that are observable, either directly or indirectly, such as quoted prices for similar assets or liabilities; quoted prices in markets that are not active; or other inputs that are observable or corroborated by observable market data or substantially the full term of the assets or liabilities

## NOTES TO THE FINANCIAL STATEMENTS (unaudited)

## 13. FAIR VALUE - (continued)

• Level 3 — Unobservable inputs that are supported by little or no market activity and that are significant to the value of the assets or liabilities

The following table provides the liabilities carried at fair value measured on a recurring basis as of July 31, 2013:

July 31, 2013		Level 1	Level 2		Level 3	Total
Common stock warrant liability, warrants exercisable	\$		\$	\$	736,059	\$ 736,059
at \$5.625 – \$21.25 from May 2013 through August						
2017				_		
July 31, 2013						
Short-term Convertible Notes Payable at fair value						
May 2012 Notes	\$	_	\$	\$	83,333	\$ 83,333
Asher Notes – May and July 2013					507,830	507,830
Redwood Management LLC					388,751	388,751
JMJ Financial					995,166	995,166
Short-term convertible Notes Payable at			\$	1	,975,080	\$ 1,975,080
fair value				_		
October 31, 2012	1	Level 1	Level 2		Level 3	 Total
Common stock warrant liability, warrants exercisable	\$		\$ 	\$	434,136	\$ 434,136
at \$6.625 – \$21.25 from October 2012 through						
August 2017						
October 31, 2012						
Short term Convertible Notes Payable						
May 2012 Notes	\$	_	\$	\$	588,313	\$ 588,313
Hanover PIPE Notes – September &					362,791	362,791
October 2012						
Magna Exchange Note					333,086	333,086
Asher Note					150,687	150,687
French, Patton & Paterson Notes					208,664	 208,664
Short-term convertible Notes and fair value of				\$1	,643,541	\$ 1,643,541
Embedded Derivative						

## **Common stock warrant liability:**

July 31, 2013
(Unaudited)
\$ 434,136
1,460,867
_
(795,411)
30,887
(394,420)
\$ 736,059

## NOTES TO THE FINANCIAL STATEMENTS (unaudited)

## 13. FAIR VALUE - (continued)

## Convertible notes at fair value:

	July 31, 2013
	(Unaudited)
Beginning balance – October 31, 2012	1,643,541
Issuance of notes	1,238,277
Transfer-out	(1,808,454)
Change in Fair Value of notes	901,716
Ending balance – July 31, 2013	\$ 1,975,080

### 14. SUBSEQUENT EVENTS

Subsequent events have been evaluated through the date that the financial statements were issued. All appropriate subsequent event disclosures, if any, have been made in the notes to the financial statements.

On August 1, 2013, pursuant to a private placement agreement, the Company issued 4,000 shares of common stock to a consultant, upon the execution of this agreement.

On August 8, 2013, the remaining May 2012 note-holder converted its remaining \$83,333 in principal into 26,371 shares of the Company's common stock at a conversion rate of \$3.16. The May 2012 Notes matured on May 18, 2013. There are no remaining May 2012 Notes outstanding.

On August 12, 2013, the Company issued 3,600 shares of common stock for consulting services valued at \$15,000.

On August 12, 2013, the Company issued 2,330 shares of its common stock to employees under the Employee Stock Purchase Plan (ESPP) for an aggregate purchase price of \$7,027.

On August 14, 2013, the Company issued 15,723 shares of common stock for consulting services valued at \$50,000.

#### JMJ Financial

On August 14, 2013, the Company borrowed an additional \$100,000 under the JMJ April 2013 convertible promissory note. At this date, the Company has borrowed \$625,000 under the JMJ April 2013 Note. JMJ Financial has no obligation to lend the Company the remaining \$95,000 of available principal amount under the note and may never do so. The Company has no obligation to pay JMJ Financial any amounts on the unfunded portion of the note and may not prepay any portion of the note without JMJ Financial's consent. On August 9, 2013 and September 5, 2013, JMJ Financial converted \$67,515 and \$39,600 in principal and interest, respectively on its April 2013 Note into 51,000 shares of common stock at conversion rates ranging from \$1.89 to \$2.20. After these conversions, approximately \$525,000 in principal remained outstanding under the JMJ April 2013 Note.

## Tonaquint

On August 14, 2013, in lieu of a cash installment payment on the outstanding Tonaquint Note, the Company issued 33,309 shares of common stock. Of the 33,309 shares issued to Tonaquint, 21,843 were issued to satisfy the second installment payment consisting of principal in the amount of \$49,444 and interest of \$5,810 for a total conversion amount of \$55,254. This amount was converted at a conversion price of approximately \$2.53. The remaining 11,466 shares were issued related to the installment payment, made by the Company in shares, in July 2013 pursuant to a true-up provision in the convertible promissory note agreement that allows Tonaquint to receive additional shares if the conversion price, used at the time of the installment payment, decreases in a stated period of time following said payment.

## NOTES TO THE FINANCIAL STATEMENTS (unaudited)

## 14. SUBSEQUENT EVENTS - (continued)

On August 15, 2013, the Company issued 10,500 shares of its common stock to Hanover Holdings in connection with the settlement of a draw down pursuant to the Hanover Purchase Agreement, at a price of approximately \$2.81 per share. The per share price for such shares was established under the terms of the Hanover Purchase Agreement. The Company received total net proceeds of \$29,516 in connection with this draw down.

On August 20, 2013, in a private placement pursuant to a note purchase agreement, the Company issued an accredited investor a secured convertible promissory note in the aggregate principal amount of \$108,000, for a purchase price of \$100,000. This note bears interest at a rate of 20% per annum and is convertible into shares of the Company's common stock at a conversion price equal to the lower of \$3.00 or 80% of the volume weighted average price for the five days preceding conversion, with a floor price of \$2.50. To secure prompt payment under the note, the Company granted the holder a continuing security interest in all net proceeds it receives up to the aggregate amount of \$108,000 plus accrued interest from the sale of its NOLs or research and development tax credits through the New Jersey Economic Development Program. This note matures on February 21, 2014, nine months after its issuance, and may not be converted prior to maturity although the Company may prepay this note at any time. In addition, the Company is required to repay this note within three business days of closing any financing greater than \$2,000,000.

Resignation of Thomas A. Moore and Appointment of Dan O'Connor as Chief Executive Officer

At a meeting of the Company's Board of Directors held on August 14, 2013, Thomas A. Moore indicated his intent to resign as Chairman of the Board of Directors and President and Chief Executive Officer ("CEO") effective August 19, 2013 in line with the previously contemplated succession plan. Thomas A. Moore continues to serve on the Board of Directors and is acting as a consultant to the Company pursuant to the terms of a consulting agreement dated August 19, 2013, the terms of which are described below. In light of Mr. Moore's notification to the Board of his intent to resign as President and CEO and the Board's succession plan, the Board appointed Daniel J. O'Connor (formerly Executive Vice President), to the position of President and CEO, effective August 19, 2013. Mr. O'Connor's appointment as President and CEO is the outcome of the succession planning initiatives over the past year by Mr. Moore and the Board of Directors. The Board of Directors also fixed the number of Board members at seven and appointed Mr. O'Connor as a Director to fill the newly created vacancy in accordance with the the Company's Bylaws, all effective August 19, 2013. Mr. O'Connor will hold office as a Director until the next annual meeting of stockholders of the Company subject to his earlier resignation or removal. Mr. O'Connor has not currently been appointed to any standing committee of the Board of Directors.

Dr. James Patton, Chairman of the Audit Committee, was elected to serve as Non-executive Chairman of the Board effective August 19, 2013.

Thomas A. Moore Consulting and Severance Agreements

On August 19, 2013, the Company entered into a consulting agreement with Mr. Moore, which took effect as of such date. Under the consulting agreement, Mr. Moore will assist the development of the Company's veterinary program and perform the duties assigned by the CEO, the Chairman of the Board and/or Board of Directors related to strategic planning and business development, or any other matter so delegated. Mr. Moore is required to be able to commit at least 20 hours per week to his consulting duties under the agreement. The consulting agreement provides for an initial term of one year, after which it terminates unless the Company notifies Mr. Moore of its intent to renew prior to the expiration of the initial term, following which it will be renewed upon such terms and conditions as they may mutually agree. If the Company elects to continue beyond the initial term, either Mr. Moore or the Company may terminate, at any time for any reason with or without cause upon 90 days written notice.

Pursuant to the terms of the consulting agreement, Mr. Moore is entitled to: (i) annualized compensation of \$350,000 (payable monthly, with the first payment due September 20, 2013), with 12% per annum interest

## NOTES TO THE FINANCIAL STATEMENTS (unaudited)

## 14. SUBSEQUENT EVENTS - (continued)

accruing on payments not made in accordance with the agreed terms, (ii) reimbursement for any COBRA costs, (iii) a one-time \$100,000 payment if the Company closes a financing greater than \$5,000,000 during the initial term of the agreement (which one-time payment may be increased to \$429,076.59 at the Company's discretion if the financing exceeds \$15,000,000), which amounts are to be in repayment of loans extended by Mr. Moore to the Company, (iv) be treated as non-employee Director for purposes of attendance fees under the Company's Director compensation program (but not for purposes of the annual retainer), (v) receive a one-time grant of 30,000 options under the Incentive Plan on or around November 1, 2013, and be considered in "Continuous Service" for purposes of his outstanding option awards under the Incentive Plan (as such term is defined in the Incentive Plan) and (v) reimbursement of reasonable documented travel expenses as contemplated by the consulting agreement.

### Termination Agreement

On August 19, 2013, the Company entered into an agreement with a financial advisor to terminate a July 2012 engagement agreement between the parties, pursuant to which the advisor asserted claims for unpaid fees related to the introduction of investors to the Company and services provided. As consideration for terminating the agreement the Company agreed to pay the advisor approximately \$589,000 in monthly installment payments in either cash or shares of the Company's common stock, and a 3-year warrant to purchase 30,154 shares of the Company's common stock at an exercise price of \$4.90 per share. Additionally, the Company agreed to pay the advisor \$150,000 upon the completion of a contemplated public offering of securities.

### Yenson Co. Ltd.

On August 28, 2013, the Company entered into a Securities Purchase Agreement with Yenson Co. Ltd ("Investor"). Investor purchased \$100,000 of the Company's common stock at a purchase price of approximately \$2.21 per share, resulting in 45,353 shares of its common stock being issued. In addition, the investor received 50% warrant coverage, resulting in the issuance of a warrant to purchase 22,161 shares of the Company's common stock, at an exercise price of \$2.76 per warrant. The warrant expires 3 years from the date of the agreement.

## JMJ Financial

On September 4, 2013, the Company entered into a securities purchase agreement with JMJ Financial pursuant to which it issued JMJ Financial, in a private placement, an \$800,000 convertible promissory note and 19,231 restricted shares of its common stock as a \$50,000 origination fee for the note. The securities agreement provides that the Company will "true up" JMJ Financial by issuing additional shares of its common stock if JMJ Financial does not receive at least \$50,000 of net proceeds from the sale of such shares of common stock when, and if, it disposes of such shares.

The face amount of the note reflects an aggregate principal amount of \$800,000 for total consideration of \$720,000 (or a 10% original issue discount). However, the Company has currently only borrowed \$500,000 from JMJ Financial under this convertible promissory note, all of which JMJ Financial paid in cash. JMJ Financial has no obligation to lend the remaining \$220,000 of available principal amount under the note and may never do so. The Company has no obligation to pay JMJ Financial any amounts on the unfunded portion of the note and may not prepay any portion of the note without JMJ Financial's consent.

The convertible promissory note matures September 4, 2014 and, in addition to the 10% original issue discount, provides for payment of a one time interest charge of 5% on funded amounts. The convertible promissory note is convertible at any time, in whole or in part, at JMJ Financial's option into shares of the Company's common stock at the lesser of \$2.65 or 70% of the average of the lowest two closing prices in the 20-day pricing period preceding a conversion. However, at no time will JMJ Financial be entitled to convert any portion of the note to the extent that after such conversion, JMJ Financial (together with its affiliates) would beneficially own more than 4.99% of the Company's outstanding shares common stock as of such date.

## NOTES TO THE FINANCIAL STATEMENTS (unaudited)

## 14. SUBSEQUENT EVENTS - (continued)

The Company agreed to reserve at least 2,000,000 shares of its common stock for conversion of the note. The note also provides for penalties and rescission rights if the Company does not deliver shares of its common stock upon conversion with the require timeframes.

The convertible promissory note includes customary event of default provisions, and provides for a default rate of the lesser of 18% or the maximum permitted by law. Upon the occurrence of an event of default, the lender may require the Company to pay in cash the "Mandatory Default Amount," which is defined in the note to mean the greater of (i) the outstanding principal amount of the note plus all interest, liquidated damages and other amounts owing under the note, divided by the conversion price on the date payment of such amount is demanded or paid in full, whichever is lower, multipled by the volume-weighted-average price, or VWAP, on the date payment of such amount is demanded or paid in full, whichever has a higher VWAP, or (ii) 150% of the outstanding principal amount of the note plus 100% of all interest, liquidated damages and other amounts owing under the note.

If the Company completes a public offering of \$5,000,000 or more, JMJ Financial has the right, at its election, to require it to repay the note, in whole or in part, in amount equal to 125% of the sum of the funded principal amount being repaid plus all accrued and unpaid interest liquidated damages, fees, and other amounts due on such principal amount.

On September 9, 2013, the Company issued 21,000 shares of its common stock to JMJ Financial upon conversion of \$39,690 of principal and interest of a convertible promissory note issued to JMJ Financial in April 2013.

On September 11, September 12 and September 25, 2013, the Company issued Tonaquint an aggregate 55,387, 46,816 and 49,157 shares of its common stock upon conversion of an aggregate \$334,736 of notes issued to Tonaquint in December 2012.

On September 17, 2013, the Company issued 25,582 shares of its common stock to an accredited investor as an installment payment under an engagement letter termination agreement and also issued the accredited investor a 2-year warrant to acquire 30,154 shares of its common stock at \$4.90 per share pursuant to such agreement, and on September 27, 2013, the Company issued 158,385 shares of its common stock as payment in full of its remaining obligation under the settlement agreement.

On September 18, 2013, the Company issued 20,438 shares of its common stock to JMJ Financial upon conversion of \$38,628 of principal and interest a convertible promissory note issued to JMJ Financial in April 2013.

On September 26, 2013, the Company agreed to issue 33,750 shares of its common stock to an accredited investor in connection with the settlement of a dispute under a prior agreement.

On September 27, 2013, the Company agreed to issue 125,000 shares of its common stock to Redwood Management, LLC, upon conversion of \$277,778 of a convertible promissory note issued in a June 2013 in a bridge financing.

#### TABLE OF CONTENTS

#### REPORT OF INDEPENDENT REGISTERED PUBLIC ACCOUNTING FIRM

To the Audit Committee of the Board of Directors and Shareholders of Advaxis, Inc.

We have audited the accompanying balance sheet of Advaxis, Inc. (a development stage company) (the "Company") as of October 31, 2012, and the related statements of operations, changes in stockholders' equity (deficiency) and cash flows for the year then ended and for the cumulative period from March 1, 2002 (inception) to October 31, 2012. The financial statements for the period from March 1, 2002 (inception) through October 31, 2011 were audited by other auditors. The financial statements for the period from March 1, 2002 (inception) to October 31, 2011 include total revenues and net loss of \$1,863,343 and \$35,487,856, respectively. Our opinion on the statements of operations, shareholders' equity (deficiency) and cash flows for the period from March 1, 2002 (inception) to October 31, 2012, insofar as it relates to amounts through October 31, 2011 is based solely on the report of the other auditors. These financial statements are the responsibility of the Company's management. Our responsibility is to express an opinion on these financial statements based on our audit.

We conducted our audit in accordance with the standards of the Public Company Accounting Oversight Board (United States). Those standards require that we plan and perform the audit to obtain reasonable assurance about whether the financial statements are free of material misstatement. The Company is not required to have, nor were we engaged to perform, an audit of its internal control over financial reporting. Our audit included consideration of internal control over financial reporting as a basis for designing audit procedures that are appropriate in the circumstances, but not for the purpose of expressing an opinion on the effectiveness of the Company's internal control over financial reporting. Accordingly, we express no such opinion. An audit also includes examining, on a test basis, evidence supporting the amounts and disclosures in the financial statements, assessing the accounting principles used and significant estimates made by management, as well as evaluating the overall financial statement presentation. We believe that our audit provides a reasonable basis for our opinion.

In our opinion, the financial statements referred to above present fairly, in all material respects, the financial position of Advaxis, Inc. (a development stage company), as of October 31, 2012, and the results of its operations and its cash flows for the year then ended and the cumulative period from March 1, 2002 (inception) to October 31, 2012 in conformity with accounting principles generally accepted in the United States of America.

The accompanying financial statements have been prepared assuming the Company will continue as a going concern. As discussed in Note 1 to the financial statements, the Company's products are being developed and have not generated significant revenues. As a result, the Company has suffered recurring losses and its liabilities exceed its assets. This raises substantial doubt about the Company's ability to continue as a going concern. Management's plans in regard to these matters are also described in Note 1. The financial statements do not include any adjustments that might result from the outcome of this uncertainty.

/s/ Marcum LLP

New York, NY

February 13, 2013, except for Note 17, as to which the date is July 12, 2013

#### TABLE OF CONTENTS

## Report of Independent Registered Public Accounting Firm

To the Board of Directors and Shareholders

Advaxis, Inc. Princeton, New Jersey

We have audited the accompanying balance sheet of Advaxis, Inc. as of October 31, 2011 and the related statements of operations, stockholders' equity (deficiency), and cash flows for the year then ended and for the cumulative period from March 1, 2002 (inception) to October 31, 2011. These financial statements are the responsibility of the Company's management. Our responsibility is to express an opinion on these financial statements based on our audits.

We conducted our audits in accordance with the standards of the Public Company Accounting Oversight Board (United States). Those standards require that we plan and perform the audit to obtain reasonable assurance about whether the financial statements are free of material misstatement. An audit includes examining, on a test basis, evidence supporting the amounts and disclosures in the financial statements. An audit also includes assessing the accounting principles used and significant estimates made by management, as well as evaluating the overall financial statement presentation. We believe that our audits provided a reasonable basis for our opinion.

In our opinion, the financial statements referred to above present fairly, in all material respects, the financial position of Advaxis, Inc. as of October 31, 2011 and the results of its operations and its cash flows for the year then ended and the cumulative period from March 1, 2002 (inception) to October 31, 2011 in conformity with U.S. generally accepted accounting principles.

/s/ MCGLADREY LLP MCGLADREY LLP

New York, New York

January 26, 2012, except for Note 17, as to which the date is July 12, 2013

	O	ctober 31, 2012		October 31, 2011
ASSETS				
Current Assets:				
Cash	\$	232	\$	1,096,538
Other Current Receivable		_		477,788
Prepaid expenses		25,798		37,474
Other Current Assets		8,182		2,221
Deferred Expenses – current		860,293		_
Total Current Assets		894,505		1,614,021
Deferred expenses – long-term		342,007		1,380,103
Property and Equipment (net of accumulated depreciation)		78,068		_
Intangible Assets (net of accumulated amortization)		2,413,755		2,256,852
Deferred Financing Cost (net of accumulated amortization)		49,024		65,848
Other Assets		38,438		38,438
TOTAL ASSETS	\$	3,815,797	\$	5,355,262
LIABILITIES AND SHAREHOLDERS' DEFICIENCY				
Current Liabilities:				
Accounts payable	\$	5,155,797	\$	2,420,260
Accrued Expenses		1,367,412		2,976,334
Short-term Convertible Notes and fair value of embedded derivative		2,089,099		5,091,298
Notes payable – Officer (including interest payable)		477,274		408,069
Notes payable – other		250,000		_
Total Current Liabilities		9,339,582		10,895,961
Deferred Rent		4,803		62,441
Long-term Convertible Notes		_		570,802
Common Stock Warrant Liability		434,136		6,391,071
Total Liabilities		9,778,521		17,920,275
Commitments and Contingencies	_			
Shareholders' Deficiency:				
Preferred stock, \$0.001 par value; 5,000,000 shares authorized; Series B				
Preferred Stock; issued and outstanding 740 at October 31, 2012 and 2011.				
Liquidation preference of \$9,722,570				
Common Stock – \$0.001 par value; authorized 25,000,000 shares, issued and		3,158		2,001
outstanding 3,158,419 in 2012 and 2,001,377 in 2011		-,		,
Promissory Note and Interest Receivable	(	10,484,022)	(	10,283,510)
Additional Paid-In Capital		52,119,567		33,248,236
Deficit accumulated during the development stage		(47,601,427)		35,531,740)
Total Shareholders' Deficiency		(5,962,724)	_	12,565,013)
TOTAL LIABILITIES & SHAREHOLDERS' DEFICIENCY	\$	3,815,797	\$	5,355,262
	=	3,013,757	=	3,000,202

## ADVAXIS, INC. (A Development Stage Company) Statement of Operations

	Year Ended October 31, 2012	Year Ended October 31, 2011	Period from March 1, 2002 (Inception) to October 31, 2012
Revenue	<u> </u>	<u>\$</u>	\$ 1,863,343
Research & Development Expenses	6,646,094	8,078,901	29,802,834
General & Administrative Expenses	5,688,677	4,939,935	26,868,510
Total Operating expenses	12,334,771	13,018,836	56,671,344
Loss from Operations	(12,334,771)	(13,018,836)	(54,808,001)
Other Income (expense):			
Interest expense	(4,536,528)	(4,698,983)	(14,985,865)
Other Income (Expense)	12,002	(78,911)	259,709
(Loss) on note retirement	(2,187,787)	(461,595)	(992,942)
Gain on change in fair value of common stock warrant liability and embedded derivative liability	6,630,610	9,763,113	21,042,296
Net Loss before income tax benefit	(12,416,474)	(8,495,212)	(49,484,803)
Income Tax Benefit	346,787	379,472	1,927,260
Net Loss	(12,069,687)	(8,115,740)	(47,557,543)
Dividends attributable to preferred shares	740,000	1,538,686	2,322,570
Net Loss applicable to Common Stock	\$(12,809,687)	\$ (9,654,426)	\$ (49,880,113)
Net Loss per common share, basic and diluted	\$ (5.00)	\$ (5.41)	
Weighted average number of common shares outstanding, basic and diluted	2,564,819	1,783,348	

## (a development stage company)

# STATEMENT OF SHAREHOLDERS' EQUITY (DEFICIENCY) Period from March 1, 2002 (inception) to October 31, 2012

	Preferred Stock Common Stoc		ock	Promissory		Deficit	Shareholders'			
	Number of Shares of Outstanding	Amount	Number of shares of outstanding	A	mount	Note and Interest Receivable	Paid-in Capital	Accumulated During the Development Stage	•	Equity Deficiency)
Preferred stock issued	3,418	\$ 235,000							\$	235,000
Common Stock Issued			320		1	\$	(1)			
Options granted to consultants & professionals							10,493			10,493
Net Loss								(166,936)		(166,936)
Retroactive restatement to reflect re-capitalization on Nov. 12, 2004	(3,481)	(235,000)	124,461		124		234,876			
Balance at December 31, 2002			124,781	\$	125	9	245,368	(166,936)		78,557
Note payable converted into preferred stock	232	15,969							\$	15,969
Options granted to consultants and professionals							8,484			8,484
Net loss								(909,745)		(909,745)
Retroactive restatement to reflect re-capitalization on	(232)	(15,969)					15,969			
Nov. 12, 2004										
Balance at December 31, 2003			124,781	\$	125	9	269,821	(1,076,681)		(806,735)
Stock dividend on preferred stock	638	43,884						(43,884)		(=00.0=0)
Net loss							E 045	(538,076)		(538,076)
Options granted to consultants and professionals	(600)	(40.004)					5,315			5,315
Retroactive restatement to reflect re-capitalization on Nov. 12, 2004	(638)	(43,884)					43,884			
Balance at October 31, 2004			124,781	\$	125	9	319,020	\$ (1,658,641)	\$	(1,339,496)
Common Stock issued to Placement Agent on re-capitalization			6,020		6		(6)			
Effect of re-capitalization			6.020		6		(6)			
Options granted to consultants and professionals			0,020				64,924			64.924
Conversion of Note payable to Common Stock			17.091		17		613,141			613,158
Issuance of Common Stock for cash, net of shares to			139,605		140		4,352,860			4,353,000
Placement Agent			,				, ,			,,
Issuance of common stock to consultants			4,695		5		166,772			166,777
Issuance of common stock in connection with the			3,275		3		117,495			117,498
registration statement										
Issuance costs							(329,673)			(329,673)
Net loss							, , ,	(1,805,789)		(1,805,789)
Restatement to reflect re-capitalization on Nov. 12, 2004 including cash paid of \$44,940							(88,824)			(88,824)
Balance at October 31, 2005			301,487	\$	302	9	5,215,703	\$ (3,464,430)	\$	1,751,575
Options granted to consultants and professionals							172,831	, (-, - ,,		172,831
Options granted to employees and directors							71,667			71,667
Conversion of debenture to Common Stock			14,135		14		299,986			300,000
Issuance of Common Stock to employees and directors			1,835		2		54,856			54,858
Issuance of common stock to consultants			4,449		4		139,668			139,672
Net loss			.,		•			(6,197,744)		(6,197,744)
Balance at October 31, 2006			321,906	\$	322		5.954.710	(9,662,173)		(3,707,141)
Common Stock issued			473,826	4	474		9.380.428	(5,552,175)		9,380,902
Offering Expenses			5,520				(2,243,535)			(2,243,535)
Options granted to consultants and professionals							268,577			268,577
Options granted to employees and directors							222,501			222,501
Conversion of debenture to Common Stock			55,793		56		999,944			1,000,000
Issuance of Common Stock to employees and			3,331		3		73,797			73,800
directors			2,201							,

## TABLE OF CONTENTS

	Preferred	Stock	Commor	Stock		Promissory	Additional	Deficit	Shareholders'
	Number of Shares of Outstanding	Amount	Number of shares of outstanding	Amou	int	Note and Interest Receivable	Paid-in Capital	Accumulated During the Development Stage	Equity (Deficiency)
Issuance of common stock to consultants			8,800	-	9		221,769		221,778
Warrants issued on conjunction with issuance of common stock			.,,,,,,				1,505,550		1,505,550
Net loss								(2,454,453)	(2,454,453)
Balance at October 31, 2007			863,656	\$ 80	64		\$ 16,383,741	\$ (12,116,626)	\$ 4,267,979
Common Stock Penalty Shares			1,694		2		31,776	· · · · · · ·	31,778
Offering Expenses							(78,013)		(78,013)
Options granted to consultants and professionals							(42,306)		(42,306)
Options granted to employees and directors							257,854		257,854
Issuance of Common Stock to employees and			7,966		8		85,993		86,001
directors									
Issuance of common stock to consultants			1,230		1		14,615		14,616
Warrants issued to consultant							39,198		39,198
Net loss								(5,416,418)	(5,416,418)
Balance at October 31, 2008			874,546	\$ 8	75		\$ 16,692,858	\$ (17,533,044)	\$ (839,311)
Common stock issued upon exercise of warrants			26,400		26		(26)		0
Warrants classified as a liability							(12,785,695)		(12,785,695)
Issuance of common Stock Warrants							(3,587,625)		(3,587,625)
Options granted to professionals and consultants							12,596		12,596
Options granted to employees and directors					0		467,304		467,304
Issuance of common stock to employees and directors			3,382		3		18,177		18,180
Issuance of common stock to consultants			20,768		21		51,958		51,979
Net Income			Í				Í	929,244	929,244
Balance at October 31, 2009			925,096	\$ 93	25		\$ 869,547	\$ (16,603,800)	\$ (15,733,328)
Preferred Stock issued	789	_	,				6.828,293	, ( ),,,,,,,,,,,,,,,,,,,,,,,,,,,,,,,,,,	6.828.293
Common stock issued upon exercise of warrants			498,120	49	98	(10,659,710)	18,709,289		8,050,077
Options granted to employees and directors			/			( -,, -,	455,166		455,166
Common stock issued upon conversion of Bridge			123,312	13	23		3,321,968		3,322,091
Notes									
Common stock issued to Numoda			28,000		28		594,972		595,000
Common stock issued to University of			3,111		3		69,997		70,000
Pennsylvania									
Common stock issued to employees and directors			6,000		6		115,494		115,500
Common stock issued to former employees			1,157		1		(1)		_
Issuance of common stock warrants							(7,693,230)		(7,693,230)
Net Loss								(10,812,200)	(10,812,200)
Balance at October 31, 2010	789		1,584,796	\$ 1,58	84	\$(10,659,710)		\$ (27,416,000)	
Preferred Stock issued	177	_					1,676,554		1,676,554
Preferred Stock redeemed	(226)	_				3,051,000	(3,141,003)		(90,003)
Common stock issued upon exercise of warrants	ì		183,889	18	84	(2,389,500)	5,805,313		3,415,997
Options granted to employees and directors						, , , , , ,	717,029		717,029
Options granted to consultants							28,197		28,197
Common stock issued upon conversion of Bridge Notes			76,106		76		1,818,641		1,818,717
Common stock issued upon exchange of warrants			46,725		47		1,533,918		1,533,965
Common stock issued upon conversion of May 2011 Notes			101,177	10	01		2,263,082		2,263,183
Common stock issued to former employee			6.017		6		81,525		81,531
Common stock issued to consultants			2,667		3		49,997		50.000
Reclassification of warrant liability to equity			_,007				36,982		36,982
Reclassification of Embedded Derivative Liability to	)						132,488		132,488
Beneficial Conversion Feature							, .00		-5-, .50

## TABLE OF CONTENTS

	Preferred	l Stock	Common	Stock	Promissory	Additional	Deficit	Shareholders'
	Number of Shares of Outstanding	Amount	Number of shares of outstanding	Amount	Note and Interest Receivable	Paid-in Capital	Accumulated During the Development Stage	Equity (Deficiency)
Interest on Optimus Notes Receivable						202,856		202,856
Reclassification of interest receivable to-date on Optimus notes					(285,300)			(285,300)
Issuance of common stock warrants						(1,228,838)		(1,228,838)
Net Loss							(8,115,740)	(8,115,740)
Balance at October 31, 2011	740		2,001,377	\$ 2,001	(10,283,510)	33,248,236	(35,531,740)	(12,565,013)
Stock compensation to employees, directors and consultants						1,146,843		1,146,843
Issuance of shares upon conversion of convertible promissory notes			243,433	243		5,288,306		5,288,549
Fair value of equity warrants issued in connection with Rodman May 2012 Financing						279,807		279,807
Common stock issued upon exercise of warrants			21,961	22		411,742		411,765
Common stock issued upon exchange of warrants			12,777	13		223,583		223,596
Common stock issued upon conversion of JMJ Notes			66,607	67		665,974		666,041
Common stock issued to directors as earned stock compensation			7,997	8		32,550		32,558
Common stock issued to consultants			3,321	3		39,854		39,857
Issuance of shares to employees under ESPP Plan			1,656	2		18,299		18,301
Issuance of shares to investors as part of the May 2012 Debt for Equity Exchange			422,209	422		6,048,995		6,049,397
Interest on Optimus Notes Receivable					(200,512)	200,512		_
Issuance of shares under Numoda Stock Purchase Agreement			120,000	120		1,379,880		1,380,000
Issuance of shares under JMJ Settlement Agreement			64,615	65		1,069,935		1,070,000
Exchange of Platinum Bridge Note						260,705		260,705
Issuance of shares to Socius			192,466	192		1,804,368		1,804,559
Net Loss							(12,069,687)	(12,069,687)
Balance at October 31, 2012	740		3,158,419	\$ 3,160	\$ (10,484,022)	\$52,120,186	\$ (47,601,427)	\$ (5,962,724)

## ADVAXIS, INC. (A Development Stage Company) Statement of Cash Flows

Statement of v	Year ended October 31, 2012	Year ended October 31, 2011	Period from March 1 2002 (Inception) to October 31, 2012
OPERATING ACTIVITIES			
Net Loss	\$(12,069,687)	\$ (8,115,740)	\$(47,557,543)
Adjustments to reconcile net loss to net cash used in operating activities:			
Non-cash charges to consultants and employees for options and stock	1,146,843	795,226	4,980,046
Amortization of deferred financing costs	78,824	_	338,824
Amortization of discount on convertible promissory notes	1,553,984	482,507	2,710,377
Impairment of intangible assets	_	_	26,087
Non-cash interest expense	2,844,456	4,106,212	11,494,012
(Gain) Loss on change in value of warrants and embedded derivative	(6,630,610)	(9,763,113)	(21,042,296)
Warrant Expense	150	557,935	764,360
Settlement Expense	265,000	_	265,000
Employee Stock Purchase Plan Expense	18,301	_	18,301
Value of penalty shares issued	_	_	149,276
Depreciation expense	13,776	28,406	209,448
Amortization expense of intangibles	148,002	132,288	742,642
Write off of intangible assets		33,211	33,211
Interest Income	_	267	267
Loss on note retirement	2,187,787	461,595	992,942
Change in operating assets and liabilities:			
(Increase) decrease in prepaid expenses	11,676	1,037	(25,797)
decrease in grant receivable	_	244,479	· –
(Increase) in other current assets	(5,961)	(2,221)	(8,182)
(Increase) in other assets		(38,438)	(132,271)
(Increase) decrease in deferred expenses	177,803	(1,146,783)	(694,572)
Increase in accounts payable and accrued expenses	5,719,172	3,123,302	12,504,260
(Decrease) increase in interest payable	29,779	94,547	(7,298)
Increase in deferred rent	(57,637)	62,441	4,803
Net cash used in operating activities	(4,568,344)	(8,942,842)	(34,234,103)
INVESTING ACTIVITIES			
Cash paid on acquisition of Great Expectations		_	(44,940)
Purchase of property and equipment	(91,844)	_	(241,937)
Cost of intangible assets	(304,905)	(296,358)	(3,220,645)
Net cash used in Investing Activities	(396,749)	(296,358)	(3,507,522)
FINANCING ACTIVITIES	(===, =)	(,,	(-) )-
Proceeds from convertible notes	3,282,463	8,351,423	17,859,400
Repayment of convertible notes	(52,941)	(169,739)	(1,649,030)
(Increase) decrease in deferred offering expenses	(62,000)	(52,000)	(114,000)
Cash paid for deferred financing costs	(,)	(25,000)	(584,493)
Proceeds from notes payable	250,000	_	250,000
Proceeds from Officer Loan	74,500	295,000	1,444,485
Repayment of Officer Loan	(35,000)	(600,000)	(1,130,000)
Deferred Investment Funds	_	(,,	_
Net proceeds of issuance of Preferred Stock	_	1,342,672	8,610,499
Payment on cancellation of Warrants	_		(600,000)
Proceeds from the exercise of warrants	411,765	1,085,001	1,666,766
Net proceeds of issuance of Common Stock			11,988,230
Net cash provided by Financing Activities	3,868,787	10,227,357	37,741,857
Net increase (decrease) in cash	(1,096,306)	988,157	232
Cash at beginning of period	1,096,538	108,381	
Cash at end of period	\$ 232	\$ 1,096,538	\$ 232
Cush at the or period	Ψ ∠υ∠	Ψ 1,030,330	Ψ 232

## **Supplemental Disclosures of Cash Flow Information**

Octol	ber 31,	Period from March 1, 2002
2012	2011	(Inception) to October 31, 2012
\$ 53,027	\$148,392	\$ 788,017

Cash paid for Interest

<u>Supplemental Schedule of Noncash Investing and Financing Activities</u>

	Twelve mo Octol		Period from March 1, 2002 (Inception) to October 31, 2012		
	2012	2012 2011			
Equipment acquired under notes payable	\$ _	\$	_	\$	45,580
Common stock issued to Founders	\$ _	\$	_	\$	40
Notes payable and accrued interest converted to Preferred Stock	\$ _	\$	_	\$	15,969
Stock dividend on Preferred Stock	\$ _	\$	_	\$	43,884
Accounts Payable from vendors settled in Common Stock	\$ 3,249,990	\$	_	\$	3,249,990
Accounts Payable from consultants settled with Common Stock	\$ 62,275	\$	_	\$	114,253
Notes payable and embedded derivative liabilities converted to	\$ 9,324,971	\$	4,149,114	\$1	5,160,221
Common Stock					
Intangible assets acquired with notes payable	\$ _	\$	_	\$	360,000
Intangible assets acquired with common stock	\$ _	\$	_	\$	70,000
Debt discount in connection with recording the original value of the	\$ 306,568	\$	3,505,605	\$	6,473,385
embedded derivative liability					
Allocation of the original secured convertible debentures to	\$ _	\$	_	\$	214,950
warrants					
Allocation of the warrants on convertible notes as debt discount	\$ 571,207	\$	778,052	\$	3,001,806
Cancellation of Note Receivable in connection with Preferred Stock	\$ _	\$(	3,051,000)	\$ (	(3,051,000)
Redemption					
Note receivable in connection with exercise of warrants	\$ _	\$	2,389,500	\$	9,998,210
Common stock issued in exchange for warrants	\$ 134,796	\$		\$	134,796
Warrants Issued in connection with issuance of Common Stock	\$ 517,797	\$	_	\$	2,023,347
Warrants Issued in connection with issuance of Preferred Stock	\$ _	\$	_	\$	3,587,625

### NOTES TO FINANCIAL STATEMENTS

#### 1. NATURE OF OPERATIONS AND BASIS OF PRESENTATION

Advaxis Inc. (the "Company") is a biotechnology company developing the next generation of immunotherapies for cancer and infectious diseases. Its platform technology is designed to generate a comprehensive immune response by serving as its own adjuvant, directing antigen presentation, increasing tumor infiltrating killer T-cells, and decreasing Tregs/MDSCs in the tumor. Today, the Company has over fifteen distinct constructs in various stages of development, directly developed by the Company and through strategic collaborations.

Since the Company's inception in 2002, it has focused its initial development efforts upon immunotherapies targeting cervical cancer, its predecessor condition, cervical intraepithelial neoplasia, head and neck cancer, breast cancer, prostate cancer, and other cancers and infectious diseases. Although no products have been commercialized to date, research and development and investment continue to be placed behind the pipeline and the advancement of this technology. Pipeline development entails risk and expense. It is anticipated that ongoing operational costs for the Company will continue to increase significantly due to several ongoing clinical trials in this fiscal year.

## Basis of Presentation

The preparation of financial statements in accordance with Generally Accepted Accounting Principles (GAAP) involves the use of estimates and assumptions that affect the recorded amounts of assets and liabilities as of the date of the financial statements and the reported amounts of revenue and expenses during the reporting period. Actual results may differ substantially from these estimates. Significant estimates include the fair value and recoverability of the carrying value of intangible assets (patents and licenses), the fair value of options, the fair value of embedded conversion features, warrants and related disclosure of contingent assets and liabilities. On an on-going basis, we evaluate our estimates, based on historical experience and on various other assumptions that we believe to be reasonable under the circumstances. Actual results may differ from estimates.

The Company's products are being developed and have not generated significant revenues. As a result, the Company has suffered recurring losses and its liabilities exceed its assets which raises substantial doubt about its ability to continue as a going concern. These losses are expected to continue for an extended period of time. The Company intends to continue raising funds through the sale of both debt and equity in order to continue funding ongoing clinical trials activity.

The accompanying financial statements have been prepared assuming that the Company will continue as a going concern. There is a working capital deficiency, a shareholders' deficiency and recurring losses from operations that raise substantial doubt about its ability to continue as a going concern. The financial statements do not include any adjustments to the carrying amount and classification of recorded assets and liabilities should the Company be unable to continue operations. Management's plans are to continue to raise additional funds through the sales of debt or equity securities. Subsequent to October 31, 2012, the Company successfully raised an aggregate of approximately \$950,000 in additional capital through the sale of debt and equity securities.

The Company recognizes it will need to raise additional capital over and above the amount raised subsequent to October 31, 2012 in order to execute its business plan. There is no assurance that additional financing will be available when needed or that management will be able to obtain financing on terms acceptable to the Company and whether the Company will become profitable and generate positive operating cash flow. If the Company is unable to raise sufficient additional funds, it will have to develop and implement a plan to further extend payables and reduce overhead until sufficient additional capital is raised to support further operations. There can be no assurance that such a plan will be successful.

Accordingly, the accompanying consolidated financial statements have been prepared in conformity with accounting principles generally accepted in the United States of America, which contemplate continuation of

### NOTES TO FINANCIAL STATEMENTS

## 1. NATURE OF OPERATIONS AND BASIS OF PRESENTATION - (continued)

the Company as a going concern and the realization of assets and the satisfaction of liabilities in the normal course of business. The carrying amounts of assets and liabilities presented in the consolidated financial statements do not necessarily represent realizable or settlement values. The consolidated financial statements do not include any adjustments that might result from the outcome of this uncertainty.

### 2. SUMMARY OF SIGNIFICANT ACCOUNTING POLICIES

## Revenue Recognition

Revenue from license fees and grants is recognized when the following criteria are met; persuasive evidence of an arrangement exists, services have been rendered, the contract price is fixed or determinable, and collection is reasonably assured. In licensing arrangements, delivery does not occur for revenue recognition purposes until the license term begins. Nonrefundable upfront fees received in exchange for products delivered or services performed that do not represent the culmination of a separate earnings process will be deferred and recognized over the term of the agreement using the straight line method or another method if it better represents the timing and pattern of performance. Since its inception, all of the Company's revenues have been from multiple research grants. For the years ended October 31, 2012 and 2011, the Company did not receive any revenue from such grants.

For revenue contracts that contain multiple elements, revenue arrangements with multiple deliverables are divided into separate units of accounting if the delivered item has value to the customer on a standalone basis and there is objective and reliable evidence of the fair value of the undelivered item.

#### Cash

The Company considers all highly liquid investments with an original maturity of three months or less when purchased to be cash equivalents. As of October 31, 2012 and 2011, the Company did not have any cash equivalents.

## Concentration of Credit Risk

The Company maintains its cash in bank deposit accounts (checking) that at times exceed federally insured limits.

## Property and Equipment

Property and equipment consists of laboratory equipment and is stated at cost. Depreciation and amortization is provided for on the straight-line basis over the estimated useful lives of the respective asset ranging from 3 to 5 years. Expenditures for maintenance and repairs that do not materially extend the useful lives of the respective assets are charged to expense as incurred. The cost and accumulated depreciation of assets retired or sold are removed from the respective accounts and any gain or loss is recognized in operations.

## Intangible Assets

Intangible assets primarily consist of legal and filing costs associated with obtaining patents and licenses and are amortized on a straight-line basis over their remaining useful lives which are estimated to be twenty years from the effective dates of the University of Pennsylvania (Penn) License Agreements, beginning in July 1, 2002. These legal and filing costs are invoiced to the Company through Penn and its patent attorneys.

Management has reviewed its long-lived assets for impairment whenever events and circumstances indicate that the carrying value of an asset might not be recoverable and its carrying amount exceeds its fair value, which is based upon estimated undiscounted future cash flows. Net assets are recorded on the balance sheet for patents and licenses related to ADXS-HPV, ADXS-PSA and ADXS-HER2 and other products that are in development. However, if a competitor were to gain FDA approval for a treatment before us or if future

### NOTES TO FINANCIAL STATEMENTS

## 2. SUMMARY OF SIGNIFICANT ACCOUNTING POLICIES - (continued)

clinical trials fail to meet the targeted endpoints, the Company would likely record an impairment related to these assets. In addition, if an application is rejected or fails to be issued the Company would record an impairment of its estimated book value.

## Deferred financing costs

The Company has recorded deferred financing costs as a result of fees incurred by the Company in conjunction with its debt financing activities. These costs are amortized using the straight-line method over the shorter of (a) the term of the related debt or (b) the expected conversion date of the debt into equity instruments, which approximates the effective interest method. The amortization of deferred financing costs is included as a component of other expenses in the accompanying statements of operations. At October 31, 2012 and 2011, accumulated amortization totaled \$89,976 and \$11,152, respectively.

### Net Loss Per Share

Basic net income or loss per common share is computed by dividing net income or loss available to common shareholders by the weighted average number of common shares outstanding during the periods. Diluted earnings per share give effect to dilutive options, warrants, convertible debt and other potential common stock outstanding during the period. Therefore, in the case of a net loss the impact of the potential common stock resulting from warrants, outstanding stock options and convertible debt are not included in the computation of diluted loss per share, as the effect would be anti-dilutive. In the case of net income the impact of the potential common stock resulting from these instruments that have intrinsic value are included in the diluted earnings per share. The table sets forth the number of potential shares of common stock that have been excluded from diluted net loss per share. For 2012 and 2011, approximately 440,000 warrants and 345,200 warrants, respectively (excluding approximately 205,000 warrants, held by an affiliate of Optimus) include anti-dilutive provisions to adjust the number and price of the warrants based on certain types of equity transactions.

	As of Oct	ober 31,
	2012	2011
Warrants	802,580	1,102,734
Stock Options	358,459	218,539
Convertible Debt (using the if-converted method)	271,354	493,283
Total	1,432,393	1,814,556

## Research and Development Expenses

Research and development costs are expensed as incurred and include but are not limited to clinical trial and related manufacturing costs, payroll and personnel expenses, lab expenses, facilities and related overhead costs.

## Stock Based Compensation

The Company has an equity plan which allows for the granting of stock options to its employees, directors and consultants for a fixed number of shares with an exercise price equal to the fair value of the shares at date of grant. The Company measures the cost of services received in exchange for an award of equity instruments based on the fair value of the award. For employees and directors, the fair value of the award is measured on the grant date and for non-employees, the fair value of the award is generally re-measured on interim financial reporting dates until the service period is complete. The fair value amount is then recognized over the period during which services are required to be provided in exchange for the award, usually the vesting period.

### NOTES TO FINANCIAL STATEMENTS

## 2. SUMMARY OF SIGNIFICANT ACCOUNTING POLICIES - (continued)

Stock-based compensation for directors is reflected in general and administrative expenses in the statements of operations. Stock-based compensation for employees and consultants could be reflected in research and development expenses or general and administrative expenses in the statements of operations.

### Fair Value of financial instruments

The carrying amounts of financial instruments, including cash, receivables, accounts payable and accrued expenses approximated fair value as of the balance sheet date presented, because of the relatively short maturity dates on these instruments. The carrying amounts of the financing arrangements issued approximate fair value as of the balance sheet date presented, because interest rates on these instruments approximate market interest rates after consideration of stated interest rates, anti-dilution protection and associated warrants.

### Derivative Financial instruments

The Company does not use derivative instruments to hedge exposures to cash flow, market or foreign currency risks. The Company evaluates all of its financial instruments to determine if such instruments are derivatives or contain features that qualify as embedded derivatives. For derivative financial instruments that are accounted for as liabilities, the derivative instrument is initially recorded at its fair value and is then re-valued at each reporting date, with changes in the fair value reported in the statements of operations. For stock-based derivative financial instruments, the Company used the Black Scholes valuation model which approximated the binomial lattice options pricing model to value the derivative instruments at inception and on subsequent valuation dates. The classification of derivative instruments, including whether such instruments should be recorded as liabilities or as equity, is evaluated at the end of each reporting period. Derivative liabilities are classified in the balance sheet as current or non-current based on whether or not net-cash settlement of the instrument could be required within 12 months of the balance sheet date.

### Debt discount and amortization of debt discount

Debt discount represents the fair value of embedded conversion options of various convertible debt instruments and attached convertible equity instruments issued in connection with debt instruments. The debt discount is amortized over the earlier of (i) the term of the debt or (ii) conversion of the debt, using the straight-line method which approximates the interest method. The amortization of debt discount is included as a component of other expenses in the accompanying statements of operations.

## Recent Accounting Pronouncements

In May 2011, FASB issued ASU No. 2011-04, Fair Value Measurements (ASC Topic 820). This ASU provides additional guidance on fair value disclosures. This guidance contains certain updates to the measurement guidance as well as enhanced disclosure requirements. The most significant change in disclosures is an expansion of the information required for "Level 3" measurements including enhanced disclosure for: (1) the valuation processes used by the reporting entity; and (2) the sensitivity of the fair value measurement to changes in unobservable inputs and the interrelationships between those unobservable inputs, if any. This guidance is effective for interim and annual periods beginning on or after December 15, 2011, with early adoption prohibited. Other than requiring additional disclosures on the Company's "Level 3" disclosures, the adoption of this new guidance did not have a material impact on the Company's consolidated results of operations and financial position.

In July 2012, the FASB issued ASU 2012-02, "Intangibles-Goodwill and Other (Topic 350): Testing Indefinite-Lived Intangible Assets for Impairment." This ASU simplifies how entities test indefinite-lived intangible assets for impairment which improve consistency in impairment testing requirements among long-lived asset categories. These amended standards permit an assessment of qualitative factors to determine whether it is more likely than not that the fair value of an indefinite-lived intangible asset is less than its carrying value. For assets in which this assessment concludes it is more likely than not that the fair value is

### NOTES TO FINANCIAL STATEMENTS

## 2. SUMMARY OF SIGNIFICANT ACCOUNTING POLICIES - (continued)

more than its carrying value, these amended standards eliminate the requirement to perform quantitative impairment testing as outlined in the previously issued standards. The guidance is effective for annual and interim impairment tests performed for fiscal years beginning after September 15, 2012, early adoption is permitted. The adoption of this standard is not expected to have a material impact on the Company's financial position and results of operations.

#### Income Taxes

The Company uses the asset and liability method of accounting for income taxes in accordance with ASC Topic 740, "Income Taxes." Under this method, income tax expense is recognized for the amount of: (i) taxes payable or refundable for the current year and (ii) deferred tax consequences of temporary differences resulting from matters that have been recognized in an entity's financial statements or tax returns. Deferred tax assets and liabilities are measured using enacted tax rates expected to apply to taxable income in the years in which those temporary differences are expected to be recovered or settled. The effect on deferred tax assets and liabilities of a change in tax rates is recognized in the results of operations in the period that includes the enactment date. A valuation allowance is provided to reduce the deferred tax assets reported if based on the weight of the available positive and negative evidence, it is more likely than not some portion or all of the deferred tax assets will not be realized.

ASC Topic 740-10-30 clarifies the accounting for uncertainty in income taxes recognized in an enterprise's financial statements and prescribes a recognition threshold and measurement attribute for the financial statement recognition and measurement of a tax position taken or expected to be taken in a tax return. ASC Topic 740-10-40 provides guidance on de-recognition, classification, interest and penalties, accounting in interim periods, disclosure, and transition. The Company will classify as income tax expense any interest and penalties. The Company has no material uncertain tax positions for any of the reporting periods presented. The Company files tax returns in U.S. federal and state jurisdictions, including New Jersey, and are subject to audit by tax authorities beginning with the year ended October 31, 2009.

### Reclassification

Certain accounts in the prior year financial statements have been reclassified, for comparative purposes, in order to conform with the presentation in the current year financial statements. These reclassifications have no effect on the previously reported net loss.

## 3. SHARE-BASED COMPENSATION EXPENSE

The Company adopted ASC 718 and used the modified prospective transition method, which requires the application of the accounting standard as of November 1, 2005, the first day of the Company's fiscal year 2006. In accordance with the modified prospective transition method, the Company's Financial Statements for prior periods were not restated to reflect, and do not include the impact of ASC 718. The Company began recognizing expense in an amount equal to the fair value of share-based payments (stock option awards) on their date of grant, over the requisite service period of the awards (usually the vesting period). Under the modified prospective method, compensation expense for the Company is recognized for all share based payments granted and vested on or after November 1, 2005 and all awards granted to employees prior to November 1, 2005 that were unvested on that date but vested in the period over the requisite service periods in the Company's Statement of Operations. Prior to the adoption of the fair value method, the Company accounted for stock-based compensation to employees under the intrinsic value method of accounting set forth in Accounting Principles Board Opinion No. 25, *Accounting for Stock Issued to Employees*, and related interpretations. Therefore, compensation expense related to employee stock options was not reflected in operating expenses in any period prior to the fiscal year of 2006 and prior period results have not been restated. Since the date of inception to October 31, 2005 had the Company adopted the fair value based method of accounting for stock-based employee compensation under the provisions of ASC 718, Stock

### NOTES TO FINANCIAL STATEMENTS

## 3. SHARE-BASED COMPENSATION EXPENSE - (continued)

Compensation expense would have totaled \$328,176 and the effect on the Company's net loss would have been as follows for the period March 1, 2002 (date of inception) to October 31, 2012:

	March 1, 2002 (date of inception) to October 31, 2012
Net Loss as reported	\$ (47,557,543)
Add: Stock based option expense included in recorded net loss	89,217
Deduct stock option compensation expense determined under fair value based	(328,176)
method	
Adjusted Net Loss	\$ (47,796,502)

## 4. PROPERTY AND EQUIPMENT

Property and equipment consists of the following:

	October 31, 2012	(	2011
Laboratory Equipment	\$ 287,518	\$	195,672
Accumulated Depreciation	(209,450)		(195,672)
Net Property and Equipment	\$ 78,068	\$	_

Depreciation expense for the years ended October 31, 2012 and 2011 and the period from March 1, 2002 (inception) to October 31, 2012 was \$13,776, \$28,406 and \$209,450, respectively.

### 5. INTANGIBLE ASSETS

Under the Penn license agreements we are billed actual patent expenses as they are passed through from Penn and or billed directly from our patent attorney. The following is a summary of intangible assets as of the end of the following fiscal periods:

	October 31, 2012	October 31, 2011
License	\$ 651,992	\$ 651,992
Patents	2,422,409	2,117,505
Total intangibles	3,074,401	2,769,497
Accumulated Amortization	(660,646)	(512,645)
Intangible Assets	\$ 2,413,755	\$2,256,852

The expirations of the existing patents range from 2014 to 2023 but the expirations can be extended based on market approval if granted and/or based on existing laws and regulations. Capitalized costs associated with patent applications that are abandoned without future value are charged to expense when the determination is made not to pursue the application. During the fiscal year ended October 31, 2011, the Company wrote off approximately \$33,000 in capitalized patent costs related to four patent applications that had expired or were abandoned. No patent applications with future value were abandoned or expired and charged to expense in the current year. Amortization expense for licensed technology and capitalized patent cost is included in general and administrative expenses and aggregated \$148,002, \$132,288 and \$742,642 for the years ended October 31, 2012 and 2011 and for the period from March 1, 2002 (inception) to October 31, 2012, respectively.

## NOTES TO FINANCIAL STATEMENTS

## 5. INTANGIBLE ASSETS – (continued)

Estimated amortization expense for the next five years is as follows:

Year ended October 31,

2013	140,000
2014	140,000
2015	140,000
2016	140,000
2017	140,000

## 6. ACCRUED EXPENSES:

The following table represents the major components of accrued expenses:

 October 31, 2012		October 31, 2011	
\$ 774,001	\$	531,040	
56,468		2,358,248	
77,512		_	
32,200		32,200	
174,970		_	
214,902		46,346	
28,859		_	
8,500		8,500	
\$ 1,367,412	\$	2,976,334	
\$	2012 \$ 774,001 56,468 77,512 32,200 174,970 214,902 28,859	\$ 774,001 \$ 56,468   77,512   32,200   174,970   214,902   28,859   8,500	

## 7. CONVERTIBLE NOTES & FV OF EMBEDDED DERIVATIVE

Convertible Notes payable consist of the following:

don'vertible riotes payable combist of the rone wing.		
	October 31, 2012	October 31, 2011
May 2011 Note Financing	\$ —	\$ 3,392,158
October 2011 Note Financing	58,824	1,341,738
December 2011 Note Financing	131,928	_
May 2012 Note Financing	588,313	_
Bridge Notes	185,758	711,701
JMJ Financial	73,590	570,802
Hanover Holdings Note	362,791	_
Magna	333,086	_
Chris French	25,950	_
Asher	150,687	_
Yvonne Paterson	103,804	_
James Patton	78,909	_
Total Convertible Notes	2,093,640	6,016,399
Unamortized discount	(4,541)	(1,300,345)
Derivative Liability	_	946,046
	2,089,099	5,662,100
Current Portion of Convertible Notes	2,089,099	5,091,298
Long-term Convertible Notes less current portion	<del>\$</del> —	\$ 570,802
-		

### NOTES TO FINANCIAL STATEMENTS

## 7. CONVERTIBLE NOTES & FV OF EMBEDDED DERIVATIVE - (continued)

#### May 2011 Note Financing

On May 9, 2011, we entered into a Note Purchase Agreement with certain accredited investors, whereby the investors acquired approximately \$7.1 million of our convertible promissory notes, which we refer to as the May 2011 Notes, for an aggregate purchase price of approximately \$6.0 million in a private placement.

The May 2011 Notes were issued with an original issue discount of 15%. Each investor paid \$0.85 for each \$1.00 of principal amount of May 2011 Notes purchased at the closing on May 12, 2011. The May 2011 Notes are convertible into shares of our common stock, at a per share conversion price equal to \$18.75. Additionally, each investor received a warrant to purchase such number of shares of our common stock equal to 50% of such number of shares of our common stock issuable upon conversion of the May 2011 Note at an exercise price of \$18.75 per share.

The May 2011 Notes mature on May 12, 2012. We may redeem the May 2011 Notes, at the option of the Company only, under certain circumstances. The warrants are exercisable at any time on or before May 12, 2014. The warrants may be exercised on a cashless basis under certain circumstances. To the extent an investor does not elect to convert its May 2011 Notes as described above, the principal amount not so converted on or prior to the maturity date shall be payable in cash on the maturity date.

The May 2011 Notes may be converted by the investors, at the option of such investor, in whole or in part. However, except as otherwise provided, only 85% of the initial principal amount of each May 2011 Note is convertible prior to maturity. The May 2011 Notes and warrants include a limitation on conversion or exercise, which provides that at no time will an investor be entitled to convert any portion of the May 2011 Notes or exercise any of the warrants, to the extent that after such conversion or exercise, such investor (together with its affiliates) would beneficially own more than 4.99% of the outstanding shares of our common stock as of such date.

The Company evaluated the fair value of the embedded conversion option and warrants and recorded an aggregate charge of \$4,905,842 at the date of issuance.

During the twelve months ended October 31, 2011, the Company converted approximately \$1,897,000 in principal into 101,177 shares of the Company's common stock at a conversion price of \$18.75. During the twelve months ended October 31, 2012, the Company converted approximately \$1,962,060 in principal into 104,643 shares of the Company's common stock at a conversion price of \$18.75, recording non-cash expense of approximately \$ 318,000. In addition, the Company entered into exchange agreements with certain holders of an aggregate of approximately \$3.2 million in remaining outstanding principal on the May 2011 Notes, pursuant to which such holders received an aggregate of approximately 300,800 shares of Common Stock and warrants to purchase an aggregate of approximately 28,800 shares of Common Stock in exchange for surrendering or converting the Existing May 2011 Notes and surrendering warrants to purchase an aggregate of approximately 179,200 shares of Common Stock originally issued in the Prior Offerings. The Company recorded non-cash expense of approximately \$1.3 million resulting from this exchange. As of October 31, 2012, there was no remaining principal outstanding under the May 2011 Notes.

Accretion of the discount was \$1,788,718 and \$3,117,123 for the years ended October 31, 2012 and 2011 respectively.

## October 2011 Note Financing

On October 28, 2011, we entered into a Note Purchase Agreement, which we refer to as the October 2011 Notes, with certain accredited investors, including Thomas A. Moore, our Chairman and Chief Executive Officer, and Mark J. Rosenblum, our Chief Financial Officer, (Mr. Rosenblum acquired a note in the principal amount of approximately \$59,000 for an aggregate purchase price of \$50,000) whereby the investors acquired approximately \$2.3 million of our convertible promissory notes, which we refer to as the Notes, for

### NOTES TO FINANCIAL STATEMENTS

## 7. CONVERTIBLE NOTES & FV OF EMBEDDED DERIVATIVE - (continued)

an aggregate purchase price of approximately \$2.0 million in a private placement, which we refer to as the October 2011 offering. The Notes were issued with an original issue discount of 15%. Each investor paid \$0.85 for each \$1.00 of principal amount of Notes purchased at the closing of the October 2011 offering, which took place on October 31, 2011. The Notes are convertible into shares of our common stock, at a per share conversion price equal to \$18.75. Additionally, each investor received a warrant, which we refer to as the Warrants, to purchase such number of shares of our common stock equal to 50% of such number of shares of our common stock issuable upon conversion of the Note at an exercise price of \$18.75 per share. The Notes purchased in the October 2011 offering were paid for in cash or, with respect to Notes acquired by Mr. Moore, in exchange for the cancellation of \$400,000 of outstanding indebtedness owed by us to Mr. Moore.

The Notes mature on October 31, 2012. Subsequent to October 31, 2012, the remaining outstanding note was assigned to Magna (see Footnote 16: Subsequent Events, Other Hanover-Related Transactions). We may redeem the Notes under certain circumstances. The Warrants are exercisable at any time on or before October 31, 2014. The Warrants may be exercised on a cashless basis under certain circumstances.

To the extent an investor does not elect to convert its Notes as described above, the principal amount of the Notes not so converted on or prior to the maturity date shall be payable in cash on the maturity date.

The Notes may be converted by the investors, at the option of such investor, in whole or in part. However, except as otherwise provided in the Notes, only 85% of the initial principal amount of each Note is convertible prior to maturity. The Notes and Warrants include a limitation on conversion or exercise, which provides that at no time will an investor be entitled to convert any portion of the Notes or exercise any of the Warrants, to the extent that after such conversion or exercise, such investor (together with its affiliates) would beneficially own more than 4.99% of the outstanding shares of our common stock as of such date.

In connection with the October 2011 offering, we entered into a Registration Rights Agreement, dated as of October 28, 2011 with the investors. Pursuant to such agreement, we agreed with the investors to provide certain rights to register under the Securities Act of 1933, as amended, the shares of our common stock issuable upon any conversion of the Notes and the exercise of the Warrants, and filed a registration statement to register the offering of the shares of our common stock issuable upon conversion of the Notes and the exercise of the Warrants which became effective on November 23, 2011.

The Company evaluated the fair value of the embedded conversion option and warrants and recorded an aggregate change of \$987,439 at the date of issuance.

During the year ended October 31, 2012, the Company converted approximately \$1.2 million in principal into 65,466 shares of the Company's common stock at a conversion price of \$18.75, recording non-cash expense of approximately \$296,000. In addition, the Company entered into exchange agreements with certain holders of an aggregate of approximately \$1.0 million in outstanding principal on the October 2011 Notes, pursuant to which such holders received an aggregate of approximately 96,800 shares of Common Stock and warrants to purchase an aggregate of approximately 10,400 shares of Common Stock in exchange for surrendering or converting the Existing October 2011 Notes and surrendering warrants to purchase an aggregate of approximately 48,000 shares of Common Stock originally issued in the Prior Offerings. The Company recorded non-cash expense of approximately \$530,000 resulting from this exchange.

Accretion of the discount was \$984,733 and \$2,705 for the years ended October 31, 2012 and 2011 respectively. The outstanding principal balance was \$54,824 at October 31, 2012.

## December 2011 Note Financing

On December 29, 2011, we entered into a Note Purchase Agreement, which we refer to as the December 2011 Notes, with certain accredited investors, whereby the investors acquired approximately

### NOTES TO FINANCIAL STATEMENTS

## 7. CONVERTIBLE NOTES & FV OF EMBEDDED DERIVATIVE - (continued)

\$1,232,000 million of our convertible promissory notes for an aggregate purchase price of approximately \$1.0 million in a private placement, which we refer to as the December 2011 offering. The December 2011 Notes were issued with an original issue discount of 15%. Each investor paid \$0.85 for each \$1.00 of principal amount of Notes purchased at the closing of the December 2011 offering. The Notes are convertible into shares of our common stock, at a per share conversion price equal to \$18.75. Additionally, each investor received a warrant, which we refer to as the Warrants, to purchase such number of shares of our common stock equal to 50% of such number of shares of our common stock issuable upon conversion of the Note at an exercise price of \$18.75 per share.

The Notes mature on January 9, 2013. We may redeem the Notes under certain circumstances. The Warrants are exercisable at any time on or before January 9, 2015. The Warrants may be exercised on a cashless basis under certain circumstances.

To the extent an investor does not elect to convert its Notes as described above, the principal amount of the Notes not so converted on or prior to the maturity date shall be payable in cash on the maturity date.

The Notes may be converted by the investors, at the option of such investor, in whole or in part. However, except as otherwise provided in the Notes, only 85% of the initial principal amount of each Note is convertible prior to maturity. The Notes and Warrants include a limitation on conversion or exercise, which provides that at no time will an investor be entitled to convert any portion of the Notes or exercise any of the Warrants, to the extent that after such conversion or exercise, such investor (together with its affiliates) would beneficially own more than 4.99% of the outstanding shares of our common stock as of such date.

In connection with the December 2011 offering, we entered into a Registration Rights Agreement with the investors. Pursuant to such agreement, we agreed with the investors to provide certain rights to register under the Securities Act of 1933, as amended, the shares of our common stock issuable upon any conversion of the Notes and the exercise of the Warrants, and agreed to file a registration statement to register the offering of the shares of our common stock issuable upon conversion of the Notes and the exercise of the Warrants. The registration statement was filed on January 27, 2012.

Rodman & Renshaw, LLC acted as the exclusive placement agent in connection with each of the May, October and December 2011 offerings and received compensation of cash placement fees equal to amounts ranging from 6% to 7% of the aggregate purchase price paid by investors and Warrants to purchase 26,629 shares of our common stock (approximately 4% of the shares of our common stock issuable upon conversion of all the Notes), which warrants are exercisable at \$18.75 per share and shall expire on dates ranging from May 12, 2014 to January 9, 2015.

The Company evaluated the fair value of the embedded conversion option and warrants and recorded an aggregate charge of \$586.376 at the date of issuance.

During the year ended October 31, 2012, the Company converted approximately \$828,000 in principal into 44,133 shares of the Company's common stock at a conversion price of \$18.75, recording non-cash expense of approximately \$205,000. In addition, the Company entered into exchange agreements with certain holders of an aggregate of approximately \$215,000 in outstanding principal on the December 2011 Notes, pursuant to which such holders received an aggregate of approximately 20,000 shares of Common Stock and warrants to purchase an aggregate of approximately 10,400 shares of Common Stock in exchange for surrendering or converting the Existing December 2011 Notes and surrendering warrants to purchase an aggregate of approximately 23,200 shares of Common Stock originally issued in the Prior Offerings. The Company recorded non-cash expense of approximately \$100,000 resulting from this exchange. In October 2012, \$31,284 of principal was assigned pursuant to the terms of an assignment agreement with Magna Group, LLC.

### NOTES TO FINANCIAL STATEMENTS

## 7. CONVERTIBLE NOTES & FV OF EMBEDDED DERIVATIVE - (continued)

Accretion of the discount was \$559,480 for the year ended October 31, 2012. The outstanding principal balance, at October 31, 2012 was \$158,824. On the balance sheet, the December 2011 Notes were recorded at \$131,928 (\$158,824 net of debt discount of \$28,896). Subsequent to October, 31, 2012, the remaining outstanding note was assigned to Magna (see Footnote 16: Subsequent Events, Other Hanover-Related Transactions.)

## May 2012 Note Financings

Effective May 14, 2012, we entered into a Note Purchase Agreement with certain accredited investors, whereby the investors acquired \$953,333 of our convertible promissory notes for an aggregate purchase price of approximately \$715,000 in cash which represented an original issue discount of 25%. The May 2012 Notes are convertible into shares of our common stock at \$18.75 per share. Additionally, each investor received a warrant to purchase such number of shares of our common stock equal to 50% of such number of shares of our common stock issuable upon conversion of the May 2012 Notes at an exercise price of \$18.75 per share. The Notes and Warrants also provide that on December 1, 2012, solely to the extent the conversion price of the Notes or the exercise price of the Warrants, as applicable, is less than the "Market Price" (as defined in the Notes or the Warrants, as applicable), such conversion price or exercise price, as applicable, shall be reduced to such Market Price. The May 2012 Notes mature on May 18, 2013. We may redeem the May 2012 Notes under certain circumstances. The May 2012 Warrants are exercisable at any time on or before May 18, 2017. The May 2012 Warrants may be exercised on a cashless basis under certain circumstances and expire on May 18, 2017.

The Company elected to apply the fair-value option to account for the May 2012 notes and have recorded the May 2012 Notes at a fair value of \$454,680 upon issuance. Unrealized losses on the mark-to-market of the notes which amounted to \$133,634 for the period from the date of issuance or May, 14, 2012 through October 31, 2012 were recognized as a noncash expense.

In addition, as a result of the reset provisions discussed above, the warrants which have been recorded at a fair value of \$291,400 on May 14, 2012 are being reflected as a warrant liability as of the date of issuance. As of October 31, 2012, the warrant liability amounted to \$112,487 which resulted in a noncash income of approximately \$178,913 for the year ended October 31, 2012

Rodman & Renshaw, LLC acted as the exclusive placement agent in connection with the May 2012 offering and received compensation of a cash placement fee equal to 7% of the aggregate purchase price paid by investors (Rodman raised \$400,000 of the total purchase price of \$715,000) in the May 2012 offering amounting to \$28,000 and warrants to purchase 2,844 shares of our common stock, which warrants are exercisable at \$18.75 per share and shall expire on May 18, 2017.

## Senior Convertible Promissory Notes

Effective June 18, 2009, the Company entered into a Note Purchase Agreement with certain accredited investors, pursuant to which such investors acquired senior convertible promissory notes of the Company. At July 31, 2011, the Company had one outstanding senior convertible promissory note with \$88,824 in principal value and \$26,471 in accrued interest remaining. On August 19, 2011, the Company issued 6,149 shares of common stock to this investor in full satisfaction of this senior convertible promissory note. As of October 31, 2011, the Company had no remaining senior convertible promissory notes outstanding.

## Junior Subordinated Convertible Promissory Notes

We refer to all Junior Subordinated Convertible Promissory Notes as "Bridge Notes".

The Bridge Notes are convertible into shares of the Company's common stock at a fixed exercise price. For every dollar invested in our Bridge Notes, each Investor received warrant coverage ranging from approximately 23% to 75%, subject to adjustments upon the occurrence of certain events as more particularly described below and in the form of Warrant. As of October 31, 2012, substantially all of the Bridge Warrants

### NOTES TO FINANCIAL STATEMENTS

## 7. CONVERTIBLE NOTES & FV OF EMBEDDED DERIVATIVE - (continued)

have an exercise price of \$18.75 per share. The Bridge Notes may be prepaid in whole or in part at the option of the Company without penalty at any time prior to the Maturity Date. The warrants may be exercised on a cashless basis under certain circumstances.

During the twelve month period ended October 31, 2011, the Company reached agreement with ten investors, whose notes were to mature on dates ranging from December 31, 2010 to April 30, 2011, in the aggregate principal value of approximately \$479,000 (included in the above aggregate principal value of \$1,886,851) to exchange their original notes for new notes due on dates ranging from March 31, 2011 to August 2, 2011. In return for exchanging their notes, these investors received additional interest of \$25,208 plus approximately 6,528 additional warrants, valued using the BSM model (which approximates the Lattice Model), at approximately \$87,000.

During the twelve month period ended October 31, 2011, the Company reached agreement with three investors, whose notes were to mature on dates ranging between August 1 and October 31, 2011,in the aggregate principal value of approximately \$318,000 (included in the above aggregate principal value of \$1,886,851) to make partial repayments on their notes totaling \$99,000 and exchanged the remaining principal on the original notes for new notes (with the same amount of principal) due on dates ranging from March 31, 2012 to May 31, 2012. These three investors also received approximately 5,804 additional warrants, at a fair value totaling approximately \$80,000.

The Company accounted for two of these three note exchanges as substantial debt modifications under ASC 470-50: <u>Debt Modifications and Extinguishments</u>. Therefore, the Company recorded the present values of the principal on the new notes along with the fair value of the additional warrants issued and wrote off the remaining principal on the old notes. The Company then recorded a loss on exchange of approximately \$22,000 (other income/(expense)) for the difference between (1) the sum of the remaining principal on the old notes and (2) the sum of the present values of the principal on the new notes and the fair value of the additional warrants. For the third investor, the Company recorded approximately \$27,000 to equity (included in the above fair value of \$80,000), representing the fair value of the additional warrants issued upon exchange of their note.

During the twelve month period ended October 31, 2011, the Company repaid approximately \$530,000 in principal and interest. In addition, the Company converted approximately \$1.3 million of principal and interest on these outstanding junior subordinated convertible promissory notes into 69,221 shares of the Company's common stock at a conversion price of \$18.75 per share.

As of October 31, 2011, the Company had approximately \$756,000(in principal to be repaid to investors) in outstanding junior subordinated convertible promissory notes with Original Issue Discount ("OID") amounts ranging from 10% to 15% and with maturity dates ranging from October 19, 2011 to May 12, 2012. These junior unsubordinated notes were recorded on the balance sheet, at October 31, 2011, at \$711,701 (remaining principal of \$756,000 net of debt discount of approximately \$45,000).

During the year ended October 31, 2012, the Company entered into an exchange agreement with an accredited investor in which the investor exchanged a convertible promissory note in the aggregate principal amount of \$300,000 for (i) a convertible promissory note in the aggregate principal amount \$352,941 and in substantially the same form as the existing note except with a maturity date of June 30, 2012 and (ii) a warrant to purchase up to 18,823 shares of common stock at an exercise price of \$18.75 per share. The warrants expire in February 2015. The Company recorded noncash expense of approximately \$247,000 to the loss on note retirement account resulting from this exchange for the year ended October 31, 2012. In October 2012, this note was assigned to Magna (see Magna Note disclosure in this footnote).

During the year ended October 31, 2012, the Company paid approximately \$53,000 in principal on its Bridge Notes. In addition, the Company converted approximately \$169,000 of principal on these Bridge Notes

#### NOTES TO FINANCIAL STATEMENTS

### 7. CONVERTIBLE NOTES & FV OF EMBEDDED DERIVATIVE - (continued)

into 9,013 shares of the Company's common stock at a conversion price of \$18.75 per share. The Company recorded noncash expense of approximately \$27,000 to the gain on note retirement account resulting from these conversions.

As of October 31, 2012, the Company had approximately \$186,000 in principal outstanding on its junior subordinated convertible promissory notes with maturity dates ranging from October 19, 2011 to May 12, 2012.

#### JMJ Financial

On October 31, 2011, the Company held two notes from JMJ Financial in the aggregate principal amount of \$660,000. These notes bear interest at a rate of 8% per annum. Due to the conversion feature into a variable number of shares, these notes are valued at fair value each reporting period. At October 31, 2011, the fair value of these notes was \$570,802. These notes were classified as long-term convertible notes at October 31, 2011 as they had maturity dates in April 2014.

In November and December, 2011, the Company converted \$500,000 of the aggregate principal amount of \$660,000 into 28,800 shares of common stock. As a result, the Company recorded a noncash income of approximately \$36,000 related to the conversion of these notes to equity.

On May 8, 2012, the Company entered into a Settlement Agreement (the "Settlement Agreement") with JMJ Financial which provides for (i) an additional borrowing by the Company of \$500,000 from JMJ Financial on the principal amount outstanding under one of the notes issued by JMJ to the Company in April 2011, (ii) the cancellation of all of the outstanding notes issued by JMJ to the Company in April 2011, (iii) the cancellation of all of the outstanding notes issued by the Company to JMJ in April 2011, other than the portion of such notes for which JMJ has paid cash to the Company, (iv) a mutual release of any claims held by the Company or JMJ relating to an outstanding dispute and (v) the issuance by the Company of 32,000 newly issued shares of the Company's common stock (the "Settlement Shares") to JMJ as consideration for the cancellation of the notes and the release. As a result of the Settlement Agreement, no further payments will be made by either the Company or JMJ under the notes issued by each party in April 2011. The Company recorded noncash expense of approximately \$805,000 for the issuance of the Settlement Shares to JMJ under the Settlement Agreement and recognition of a beneficial conversion feature, resulting from the issuance of shares.

During the year ended October 31, 2012, the Company converted the remaining notes outstanding totaling \$660,000 into 37,807 shares of the Company's common stock. The Company recorded noncash income of approximately \$250,000 upon conversion.

On August 27, 2012, in a private placement pursuant to a note purchase agreement, we issued JMJ Financial a one year convertible promissory note in the aggregate principal amount of \$100,000 for a purchase price of \$100,000,. The August 2012 Note is initially convertible at a per share conversion price equal to \$18.75. In addition, if the August 2012 Note is converted after November 30, 2012 and the market price of our common stock is less than \$20.00 per share on the date of conversion, then the conversion price shall equal 95% of the arithmetic average of the three lowest closing trading prices for the common stock during the 15 trading day period ending on the latest complete trading day prior to the applicable conversion date. Pursuant to the terms of the August 2012 Note, we agreed to register with the SEC up to 26,000 shares of our common stock which may be issuable upon conversion of the August 2012 Note. These shares were registered on August 31, 2012.

On August 27, 2012, we entered into a settlement agreement with JMJ Financial pursuant to which we issued to JMJ Financial 32,615 shares of our common stock for the mutual release of any claims held by our company or JMJ Financial relating to our failure to file the registration statement related to the May 2012

#### NOTES TO FINANCIAL STATEMENTS

#### 7. CONVERTIBLE NOTES & FV OF EMBEDDED DERIVATIVE - (continued)

issuance of 32,000 shares of our common stock to JMJ Financial and have the registration statement declared effective by certain prescribed deadlines.

As of October 31, 2012, the August 2012 Note remained outstanding. Due to the conversion feature into a variable number of shares this note is valued at fair value at each reporting period. As of October 31, 2012, the fair value of the note was \$73,590. Because this note matures within one year, it has been classified as a current liability on the balance sheet at October 31, 2012.

### **Hanover Holdings Notes**

On September 19, 2012, in a private placement pursuant to a note purchase agreement, we issued Hanover a convertible promissory note in the aggregate principal amount of \$132,500, for a purchase price of \$132,500, which we refer to as the Initial Hanover PIPE Note. On October 19, 2012, in a private placement pursuant to a note purchase agreement, we issued Hanover a convertible promissory note in the aggregate principal amount of \$132,500, for a purchase price of \$132,500, which we refer to as the Second Hanover PIPE Note, which, together with the Initial Hanover PIPE Note we refer to as the Hanover PIPE Notes. The Hanover PIPE Notes bear interest at a rate of 12%, which interest accrues, but does not become payable until maturity or acceleration of the principal of such Hanover PIPE Notes. The Hanover PIPE Notes are convertible into shares of our Common Stock at a conversion price equal to 65% of the arithmetic average of the five lowest closing trading prices for the Common Stock during the 10 trading day period ending on the latest complete trading day prior to the applicable conversion date. The Hanover PIPE Notes mature eight months from their respective issuance dates. To the extent Hanover does not elect to convert the Hanover PIPE Notes as described above, the principal amount and interest of such Hanover PIPE Notes shall be payable in cash at maturity. The Hanover PIPE Notes may be converted at any time by Hanover, at its option, in whole or in part. The Hanover PIPE Notes include a limitation on conversion, which provides that at no time will Hanover be entitled to convert any portion of the Hanover PIPE Notes, to the extent that after such conversion, Hanover (together with its affiliates) would beneficially own more than 4.99% of the outstanding shares of the Common Stock as of such date.

Unrealized losses on the mark-to-market of the notes which amounted to \$97,791, for the period from the dates of issuance (September 19 and October 19, 2012) were recorded as non-cash expense.

### Magna note

In October 2012, pursuant to the terms of various Assignment Agreements, which we refer to as the Assignment Agreements, Magna Group, LLC, an affiliate of Hanover, which we refer to as Magna, acquired \$400,076 in aggregate principal amount of our outstanding convertible notes from certain third parties and entered into agreements to acquire an additional \$340,523 in aggregate principal amount of our outstanding convertible notes from other third parties. Pursuant to the terms of such Assignment Agreements, we delivered two convertible notes to Magna in an aggregate principal amount of \$740,599, in anticipation of the closing of all of the transactions contemplated by such Assignment Agreements. On October 25, 2012, the convertible note in the aggregate principal amount of \$617,723 previously delivered to Magna was exchanged for a new convertible note in the aggregate principal amount of \$400,076, convertible into shares of Common Stock, which we refer to as the Magna Exchange Note, to reflect such portion of the convertible notes actually issued as of October 25, 2012 pursuant to the Assignment Agreements, and the remaining convertible note in the aggregate principal amount of \$122,876 previously delivered to Magna was returned to us and cancelled. The Magna Exchange Note bears interest at a rate of 6%, which interest accrues, but does not become payable until maturity or acceleration of the principal of the Magna Exchange Note. The Magna Exchange Note is convertible into shares of our Common Stock at a conversion price equal to 73% of the arithmetic average of the five lowest closing trading prices for the Common Stock during the 10 trading day period ending on the lowest complete trading day prior to the applicable conversion date. The Magna Exchange Note matures on October 17, 2013. To the extent Magna does not elect to convert the Magna Exchange Note as described

#### NOTES TO FINANCIAL STATEMENTS

### 7. CONVERTIBLE NOTES & FV OF EMBEDDED DERIVATIVE - (continued)

above, the principal amount and interest of the Magna Exchange Note shall be payable in cash at maturity. Upon the closing of the remaining transactions contemplated by such applicable Assignment Agreements, we are obligated to issue additional convertible notes in the form of the Magna Exchange Note with respect to the outstanding \$340,523 in aggregate principal amount of convertible notes held by the third party signatories to the other Assignment Agreements, which we anticipate to occur during the fourth quarter of 2012.

The Magna Exchange Note may be converted at any time by Magna, at its option, in whole or in part. The Magna Exchange Note includes a limitation on conversion, which provides that at no time will Magna be entitled to convert any portion of the Magna Exchange Note, to the extent that after such conversion, Magna (together with its affiliates) would beneficially own more than 4.99% of the outstanding shares of the Common Stock as of such date.

As of October 31, 2012, Magna had converted approximately \$0.1 million in principal into 20,176 shares of our common stock at prices ranging from \$4.453 - 5.15, which resulted in non-cash expense of approximately \$13,500 for the period ended October 31, 2012. Unrealized losses on the mark-to-market of the note which amounted to \$33,011, for the period from the date of issuance (October 17, 2012) were recorded as non-cash expense for the period ended October 31, 2012.

#### Asher

On September 11, 2012, in a private placement pursuant to a note purchase agreement, we issued Asher Enterprises, Inc, which we refer to as Asher, a convertible promissory note in the aggregate principal amount of \$103,500, for a purchase price of \$100,000, which we refer to as the Asher Note. The Asher Note bears interest at a rate of 8%, which interest accrues, but does not become payable until maturity or acceleration of the principal of the Asher Note. The Asher Note is convertible into shares of our Common Stock at a conversion price equal to 61% of the arithmetic average of the five lowest closing trading prices for the Common Stock during the 10 trading day period ending on the latest complete trading day prior to the applicable conversion date. The Asher Note matures on June 13, 2013, nine months from its issuance date. The Asher Note may be converted by Asher, at its option, in whole or in part. The Asher Note includes a limitation on conversion, which provides that at no time will Asher be entitled to convert any portion of the Asher Note, to the extent that after such conversion, Asher (together with its affiliates) would beneficially own more than 4.99% of the outstanding shares of the Common Stock as of such date.

Unrealized losses on the mark-to-market of the note which amounted to \$47,187, for the period from the date of issuance (September 11, 2012) were recorded as non-cash expense for the period ended October 31, 2012.

### Chris French

On September 27, 2012, in a private placement pursuant to a note purchase agreement, we issued our employee Christine French a convertible promissory note in the aggregate principal amount of \$25,000, for a purchase price of \$25,000, which we refer to as the French Note. The French Note bears interest at a rate of 12%, compounded annually. The French Note is convertible into shares of our Common Stock at a conversion price equal to the arithmetic average of the five lowest closing trading prices for the Common Stock during the 10 trading day period ending on the latest complete trading day prior to the applicable conversion date. The French Note matures one month from its issuance date. Additionally, Ms. French will receive a warrant, which we refer to as the French Warrant, to purchase such number of shares of our Common Stock equal to 50% of such number of shares of our Common Stock issuable upon conversion of the French Note at an exercise price equal to the conversion price then in effect. These warrants have not yet been issued. The French Warrant may be exercised on a cashless basis under certain circumstances. The French Note and the French Warrant each include a limitation on conversion or exercise, as applicable, which provides that at no time will Ms. French be entitled to convert any portion of the French Note or French Warrant, to the extent

#### NOTES TO FINANCIAL STATEMENTS

### 7. CONVERTIBLE NOTES & FV OF EMBEDDED DERIVATIVE - (continued)

that after such conversion or exercise, as applicable, Ms. French (together with her affiliates) would beneficially own more than 4.99% of the outstanding shares of the Common Stock as of such date.

The warrants to be issued upon future conversion of the note were recorded as a warrant liability, at October 31, 2012, at a fair value of \$4,565 at the date of issuance. Unrealized losses on the mark-to-market of the note which amounted to \$5,515, for the period from the date of issuance (September 27, 2012) were recorded as non-cash expense for the period ended October 31, 2012.

#### **Yvonne Paterson**

On September 25, 2012, in a private placement pursuant to a note purchase agreement, we issued our affiliate Dr. Yvonne Paterson a convertible promissory note in the aggregate principal amount of \$100,000, for a purchase price of \$100,000, which we refer to as the Paterson Note. The Paterson Note bears interest at a rate of 12%, compounded annually. The Paterson Note is convertible into shares of our Common Stock at a conversion price equal to the arithmetic average of the five lowest closing trading prices for the Common Stock during the 10 trading day period ending on the latest complete trading day prior to the applicable conversion date. The Paterson Note matures one month from its issuance date. Additionally, Dr. Paterson will receive a warrant, which we refer to as the Paterson Warrant, to purchase such number of shares of our Common Stock equal to 50% of such number of shares of our Common Stock issuable upon conversion of the Patterson Note at an exercise price equal to the conversion price then in effect. These warrants have not yet been issued. The Paterson Warrant may be exercised on a cashless basis under certain circumstances. The Paterson Note and the Paterson Warrant each include a limitation on conversion or exercise, as applicable, which provides that at no time will Dr. Paterson be entitled to convert any portion of the Paterson Note or Paterson Warrant, to the extent that after such conversion or exercise, as applicable, Dr. Paterson (together with her affiliates) would beneficially own more than 4.99% of the outstanding shares of the Common Stock as of such date.

The warrants to be issued upon future conversion of the note were recorded as a warrant liability, at October 31, 2012, at a fair value of \$18,258 at the date of issuance. Unrealized losses on the mark-to-market of the note which amounted to \$22,062, for the period from the date of issuance (September 27, 2012) were recorded as non-cash expense for the period ended October 31, 2012.

#### James Patton

On August 2, 2012, in a private placement pursuant to a note purchase agreement, we issued Dr. James Patton, a member of our board of directors, a convertible promissory note, which we refer to as the Patton Note, in the principal amount of \$66,667 for a purchase price of \$50,000. The Patton Note was issued with an original issue discount of 25%. Dr. Patton paid \$0.75 for each \$1.00 of principal amount of the Patton Note purchased. The Patton Note is convertible into shares of our Common Stock at a per share conversion price equal to \$18.75. Additionally, Dr. Patton received a warrant, which we refer to as the Patton Warrant, to purchase such number of shares of our Common Stock issuable upon conversion of the Patton Note at an exercise price of \$18.75 per share. The Patton Note and Patton Warrant also provide that on December 1, 2012, solely to the extent the conversion price of the Patton Note or the exercise price of the Patton Warrant, as applicable, is less than the Market Price (as defined in the Patton Note or the Patton Warrant, as applicable), such conversion price or exercise price, as applicable, shall be reduced to such Market Price. The Patton Note matures on August 2, 2013. We may redeem the Patton Note under certain circumstances. The Patton Warrant is exercisable at any time on or before August 2, 2017. The Patton Warrant may be exercised on a cashless basis under certain circumstances. The Patton Note and the Patton Warrant each include a limitation on conversion or exercise, as applicable, which provides that at no time will Dr. Patton be entitled to convert any portion of the Patton Note or Patton

#### NOTES TO FINANCIAL STATEMENTS

#### 7. CONVERTIBLE NOTES & FV OF EMBEDDED DERIVATIVE - (continued)

Warrant, to the extent that after such conversion or exercise, as applicable, Dr. Patton (together with his affiliates) would beneficially own more than 4.99% of the outstanding shares of the Common Stock as of such date.

The warrants issued were recorded as a warrant liability, at the date of issuance, at a fair value of \$13,311 at the date of issuance. The company recorded non-cash income from a decline in the fair value of the warrant liability, at October 31, 2012, of \$5,200, Unrealized losses on the mark-to-market of the note which amounted to \$38,944, for the period from the date of issuance (August 2, 2012) were recorded as non-cash expense for the period ended October 31, 2012.

Accretion of the discount amounted to \$3,277, for the period ended October 31, 2012.

### 8. NOTES PAYABLE-OFFICER:

Moore Notes

The Company has agreed to sell senior promissory notes to Mr. Moore, our chief executive officer, from time to time ("the Moore Notes"). These notes bear interest at the rate of 12% per annum. Currently, under the terms of the amended and restated Moore Notes: (i) the maturity date is the earlier of the date of consummation of an equity financing in an amount of \$6.0 million or more or the occurrence of any event of default as defined in the Moore Notes. As of October 31, 2011, the Company owed Mr. Moore, our chief executive officer, approximately \$408,000 in principal and interest under the Moore Notes.

For the twelve months ended October 31, 2012, Mr. Moore loaned the Company \$74,500 under the Moore Notes. The Company paid Mr. Moore \$35,000 in principal on the Moore Notes. For the year ended October 31, 2012 and 2011 and the period from inception, the Company recorded interest expense of \$29,69520 and \$78,077 and \$300,022 respectively. As of October 31, 2012 and October 31, 2011, respectively, the Company was not in default under the terms of the Moore Agreement. The Company intends to repay Mr. Moore when funds are sufficiently available. As of October 31, 2012, the Company owed Mr. Moore approximately \$477,000 in principal and interest under the Moore Notes.

#### 9. NOTES PAYABLE-OTHER:

On July 21, 2012, the Company received \$250,000 from an accredited investor in return for issuing a promissory note in the principal amount of \$250,000, which bears interest at 33% per annum, compounded annually and matures on December 31, 2012 ("July 2012 Note"). This note currently still remains outstanding. The Company has recorded approximately \$23,000 in interest related to this promissory note, through October 31, 2012. We are currently negotiating conversion of this note into shares of common stock.

# NOTES TO FINANCIAL STATEMENTS

# 10. DERIVATIVES

The table below lists the Company's derivative instruments as of October 31, 2012 and 2011:

Total Valuation at October 31, 2010   \$77,154   \$1,937   \$13,006,194   \$10,026     Exchange of November 2010 Bridge Notes   17,175   17,175   86,963   9,389     Issuance of January 2011 Bridge Notes   17,175   17,175   86,963   9,389     Issuance of January 2011 Bridge Notes   17,175   17,175   86,963   9,389     Issuance of January 2011 Bridge Notes   16,75,941   173,808   41,024     Note Payoffs   (187,582)   135,523   135,523     Exercise of Warrants   (73,363)   (3,89,889)   (51,972)     Exercise of Warrants   (73,363)   (3,89,889)   (51,972)     Total Valuation at January 31, 2011   1,991,267   120,269   8,520,828   229,625     Issuance of Long-term Convertible Promissory Notes   (159,675)   (2,990,520   121,238   71,336     Issuance of Long-term Convertible Promissory Note   (159,675)   (2,990,520   121,238   71,336   121,238	Description		Principal	riginal Issue Discount	Warrant Liability	Embedded Derivative Liability
Exchange of November 2010 Bridge Notes         17,175         86,963         9,389           Issuance of January 2011 Bridge Notes         452,941         57,941         173,808         41,024           Note Payoffs         (187,582)         35,523         1           Issuance of Warrants         (73,363)         (1,382,847)         1           Exercise of Warrants         (73,363)         (1,382,847)         1           Change in FV         (1,391,267)         35,20,828         229,628           Issuance of Q2 2011 Bridge Notes         473,392         43,392         121,238         71,336           Issuance of Long-term Convertible Promissory         626,400         2.290,520         1         6,504           Issuance of Warrants         (159,675)         2.990,520         (5,904)         1           Issuance of Warrants         (159,675)         4,915,676         7,635,23         1		\$		\$ 21,937	\$13,006,194	\$
Issuance of January 2011 Bridge Notes         452,941         57,941         173,808         41,024           Note Payoffs         (187,582)         35,523         1           Issuance of Warrants         (73,363)         1         1           Exercise of Warrants         (373,988)         (51,972)         1           Change in FV         (373,988)         (51,972)         1           Issuance of Q2 2011 Bridge Notes         473,392         43,392         121,238         71,336           Issuance of Long-term Convertible Promissory         66,640         2,990,520         (50,904)           Notes         (159,675)         2,990,520         (50,904)           Issuance of Warrants         (53,906)         2,990,520         (50,904)           Issuance of Warrants         (74,422)         4,915,67         763,523           Corrected Interest         (74,422)         4,915,67         763,523           Total Valuation at April 30,2011         \$,931,384         \$,982,33         4,915,67         763,523           Susuance of Q3 2011 Bridge Notes         (26,316)         1,553,254         4,915,67         763,523           Issuance of G8 Pridge Notes         (26,316)         (21,508,60)         1,553,60         4,915,67         8,860				,	,	
Note Payoffs         (187,528)         35,523           Issuance of Warrants         (73,363)					86,963	9,389
Sissaince of Warrants   173,523   173,000	Issuance of January 2011 Bridge Notes		452,941	57,941	173,808	41,024
Accreted Interest         (73,363)           Exercise of Warrants         (1,382,848)         (51,972)           Total Valuation at January 31, 2011         1,991,267         120,269         8,520,828         229,625           Issuance of Long-term Convertible Promissory Notes         626,400         -         -         -           Note Payoffs         (159,675)         -         2,990,520         -           Issuance of Warrants         -         (74,422)         -         -           Accreted Interest         -         (639,960)         -         763,523           Accreted Interest         -         (639,960)         -         763,523           Exercise of Warrants         -         (74,422)         - <t< td=""><td>Note Payoffs</td><td></td><td>(187,582)</td><td></td><td></td><td></td></t<>	Note Payoffs		(187,582)			
Exercise of Warrants         (1,382,847)           Chage in FV         (3,789,85)         (25,728)           Issuance of Q2 2011 Bridge Notes         473,392         43,392         121,238         71,336           Issuance of Long-term Convertible Promissory         626,400	Issuance of Warrants				35,523	
Change in FV         (3,789,889)         (51,972)           Total Valuation at January 31, 2011         1,991,267         120,269         8,520,828         229,625           Issuance of Q2 2011 Bridge Notes         473,392         43,392         121,238         7,363           Issuance of Long-term Convertible Promissory         626,400	Accreted Interest			(73,363)		
Total Valuation at January 31, 2011         1,991,267         120,269         8,520,828         229,625           Issuance of Q2 2011 Bridge Notes         473,392         43,392         121,238         71,336           Issuance of Long-term Convertible Promissory Notes         626,400         """"""""""""""""""""""""""""""""""""	Exercise of Warrants				(1,382,847)	
Issuance of Q2 2011 Bridge Notes         473,392         43,932         121,238         71,336           Issuance of Long-term Convertible Promissory Notes         626,400         -         -         -           Note Payoffs         (159,675)         -         (5,904)           Issuance of Warrants         2,990,520         -           Exercise of Warrants         (639,960)         -           Change in FV         4,915,676         763,523           Issuance of Q3 2011 Bridge Notes         11,765         1,765         4,968         5,051           Issuance of May 2011 Notes         7,077,936         1,553,254         4,968         5,051           Rote Payoffs         (26,316)         36,367         2,719,345           Note Payoffs         (26,316)         36,367         2,719,345           Note Payoffs         (26,316)         36,367         2,719,345           Note Payoffs         (26,316)         36,376         2,719,345           Note Payoffs         (26,316)         1,380,330         8,033         8,031         36,367           Exchanges of Bridge Notes         (11,64,947)         (1,186,959)         1,186,959           Exchanges/Exercises of October 2007 Warrant         3,166,355         1,312,41 <t< td=""><td>Change in FV</td><td></td><td></td><td></td><td>(3,789,889)</td><td>(51,972)</td></t<>	Change in FV				(3,789,889)	(51,972)
Insuance of Long-term Convertible Promissory Notes         626,400         Image: Convertible Promissory Notes         Conte Payoffs         (59,675)         (5,904)           Note Payoffs         (159,675)         2,990,520         (5,904)           Issuance of Warrants         (74,422)         (639,960)         763,523           Change in FV         5,931,384         8,823         15,908,002         1,058,608           Issuance of Q3 2011 Bridge Notes         11,765         1,553,254         4,968         5,051           Issuance of May 2011 Notes         7,077,936         1,553,254         4,968         5,081           Roch Payoffs         (26,316)	Total Valuation at January 31, 2011	1	l <b>,991,267</b>	120,269	8,520,828	229,625
Notes         (159,675)         (5,904)           Note Payoffs         (159,675)         (2,990,520)           Issuance of Warrants         (74,422)         (639,960)           Accreted Interest         (639,960)         (74,922)           Exercise of Warrants         (639,960)         (763,523)           Total Valuation at April 30, 2011         \$2,931,348         \$8,239         \$15,963,20         \$1,055,00           Issuance of Q3 2011 Bridge Notes         11,765         4,968         5,051         \$1,050         4,968         5,051           Issuance of May 2011 Notes         7,077,936         1,553,254         4,968         5,051         \$8,060         \$3,376         \$1,880         \$1,050	Issuance of Q2 2011 Bridge Notes		473,392	43,392	121,238	71,336
Note Payoffs         (159,67s)         (5,904)           Issuance of Warrants         2,905,20         1           Exercise of Warrants         (639,905)         1           Exercise of Warrants         (639,905)         1           Change in FV         4,915,607         763,523           Issuance of Q3 2011 Bridge Notes         11,765         1,765         4,908         5,011           Issuance of May 2011 Notes         (26,316)         1         6         7,013         8,803         1         2,719,345         1         8,805         1,916         8,806         1,916         1,916         8,806         1,916	Issuance of Long-term Convertible Promissory		626,400			_
Suance of Warrants	Notes					
Accreted Interest         (74,422)           Exercise of Warrants         (639,960)           Change in FV         4,915,676         763,523           Total Valuation at April 30, 2011         \$2,931,384         \$89,239         \$15,908,208         \$1,058,580           Issuance of Q3 2011 Bridge Notes         11,765         1,765         4,968         5,051           Issuance of May 2011 Notes         (26,316)         -         2,719,345           Note Payoffs         (26,316)         -         36,376           Exchange of Bridge Notes         8,033         8,033         2,656           Conversion of Bridge Notes         (671,500)         -         (381,209)           Conversion of Bridge Notes         (671,500)         -         (166,980)           Conversion of Bridge Notes         (671,500)         -         (186,980)           Conversion of Bridge Notes         (671,500)         -         (186,980)           Rechanges/Exercises of October 2007 Warrant         -         (8,804,00)         (21,141,984)           Total Valuation at July 31, 2011         \$8,166,355         1,312,241         9,366,68         1,308,818           Susance of October 2011 Notes         2,236,471         459,396         -         396,818	Note Payoffs		(159,675)			(5,904)
Exercise of Warrants         (639,960)           Change in FV         4,915,676         763,523           Total Valuation at April 30, 2011         \$2,931,384         \$89,239         \$15,908,302         \$1,058,580           Issuance of May 2011 Notes         7,077,396         1,553,254         —         2,719,345           Note Payoffs         (26,316)         *         36,376         (8,860)           Additional warrants issued to Bridge Notes         8,033         8,033         8,033         2,656           Conversion of Bridge Notes         (1,164,947)         *         368,709           Exchanges / Exercises of October 2007 Warrants         (671,500)         *         1,186,959           Exchanges / Exercises of October 2007 Warrants         *         (340,05)*         *         (166,980)           Exchanges / Exercises of October 2007 Warrants         *         (340,05)*         *         (166,980)           Accreted Interest         *         (340,05)*         *         *         *           Change in FV         (6,826,019)         (2,141,984)         *         *         *         *         *         *         *         *         *         *         *         *         *         *         *         *	Issuance of Warrants				2,990,520	
Change in FV         4,915,676         763,528           Total Valuation at April 30, 2011         \$2,931,384         \$89,239         \$15,908,302         \$1,058,580           Issuance of Q3 2011 Bridge Notes         11,765         1,765         4,968         5,051           Issuance of May 2011 Notes         70,779,361         1,553,254         —         2,719,345           Additional warrants issued to Bridge Noteholder         8,033         8,033         36,376         2,656           Exchange of Bridge Notes         (1,164,947)         —         36,376         36,376           Conversion of Bridge Notes         (671,500)         —         1,186,959         36,312           Exchanges/Exercises of October 2007 Warrants         6671,500         —         (1,186,959)         —         (166,980)           Exchanges in FV         53,000         —         (6,826,019)         2,141,984         —         —         1,086,599         —         1,086,599         —         1,086,599         —         1,086,599         —         1,086,599         —         1,086,599         —         1,086,599         —         1,086,599         —         1,086,599         —         1,086,599         —         1,086,599         —         1,086,599         — <td< td=""><td>Accreted Interest</td><td></td><td></td><td>(74,422)</td><td></td><td></td></td<>	Accreted Interest			(74,422)		
Total Valuation at April 30, 2011         \$ 2,931,384         \$ 89,239         \$15,900,302         \$ 1,056,580           Issuance of Q3 2011 Bridge Notes         11,765         1,765         4,968         5,051           Issuance of May 2011 Notes         7,077,936         1,553,254         —         2,719,345           Note Payoffs         (26,316)         —         36,376         —         (8,800)           Additional warrants issued to Bridge Notes         8,033         8,033         36,376         —         2,656           Conversion of Bridge Notes         (1,164,947)         —         —         (381,209)           Conversion of May 2011 Notes         (671,500)         —         (1,186,959)         —         (166,980)           Exchanges/Exercises of October 2007 Warrants         —         (340,050)         —         (166,980)           Accreted Interest         —         (340,050)         —         (166,980)           Issuance of October 2011 Notes         8,166,355         1,312,241         7,936,668         1,086,599           Issuance of Long-term Convertible Promissory         86,400         —         —         396,818           Conversion of Bridge Notes         —         (221,788)         —         —         (10,530)      <	Exercise of Warrants				(639,960)	
Issuance of Q3 2011 Bridge Notes         11,765         1,765         4,968         5,051           Issuance of May 2011 Notes         7,077,936         1,553,254         —         2,719,345           Note Payoffs         (26,316)         —         36,376           Exchange of Bridge Notes         8,033         8,033         2,656           Conversion of Bridge Notes         (1,164,947)         —         (186,980)           Conversion of May 2011 Notes         (671,500)         —         (1,186,959)           Exchanges/Exercises of October 2007 Warrants         —         (340,050)         —           Accreted Interest         —         (340,050)         —         (1,186,959)           Change in FV         —         (6,826,019)         (2,141,984)           Issuance of October 2011 Notes         2,326,471         459,396         —         396,818           Note Payoffs         (155,806)         —         —         1,086,599           Issuance of Long-term Convertible Promissory         86,400         —         (10,530)           Notes         —         (221,788)         —         (10,530)           Conversion of Bridge Notes         (221,788)         —         (186,908)           Exchange of Warrants	Change in FV				4,915,676	763,523
Issuance of May 2011 Notes         7,077,936         1,553,254         —         2,719,345           Note Payoffs         (26,316)         —         (8,860)           Additional warrants issued to Bridge Note holder         8,033         8,033         2,656           Exchange of Bridge Notes         (1,164,947)         —         (381,209)           Conversion of May 2011 Notes         (671,500)         —         (1,186,959)           Exchanges/Exercises of October 2007 Warrants         —         (340,050)         —           Accreted Interest         (340,050)         —         (6,826,019)         (2,141,984)           Change in FV         —         (6,826,019)         (2,141,984)           Total Valuation at July 31, 2011         \$8,166,355         1,312,241         7,936,668         1,086,599           Issuance of October 2011 Notes         (155,806)         —         396,818           Note Payoffs         (155,806)         —         396,818           Issuance of Long-term Convertible Promissory         86,400         —         (10,530)           Conversion of Bridge Notes         (221,788)         —         (186,908)           Exchange of Warrants         —         (10,530)           Accreted Interest         —         (47	Total Valuation at April 30, 2011	\$ 2	2,931,384	\$ 89,239	\$15,908,302	\$ 1,058,580
Note Payoffs       (26,316)       (8,860)         Additional warrants issued to Bridge Notes       8,033       8,033       2,656         Conversion of Bridge Notes       (1,164,947)       (381,209)         Conversion of May 2011 Notes       (671,500)       (1,186,959)         Exchanges/Exercises of October 2007 Warrants       (340,050)       (2,141,984)         Accreted Interest       (340,050)       (6,826,019)       (2,141,984)         Total Valuation at July 31, 2011       \$8,166,355       1,312,241       7,936,668       1,086,559         Issuance of October 2011 Notes       (155,806)       —       396,818         Note Payoffs       (155,806)       —       396,818         Issuance of Long-term Convertible Promissory Notes       (221,788)       —       (10,530)         Conversion of Bridge Notes       (221,788)       —       (10,530)         Conversion of May 2011 Notes       (1,225,561)       —       (186,908)         Exchange of Warrants       (471,290)       —       (471,290)         Accreted Interest       (471,290)       —       (46,347)         Total Valuation at October 31, 2011       \$8,976,071       1,300,347       6,391,071       946,046         Bossuance of December 2011 Notes       1,232,353	Issuance of Q3 2011 Bridge Notes		11,765		4,968	5,051
Additional warrants issued to Bridge Notes       8,033       8,033       2,656         Exchange of Bridge Notes       (1,164,947)       (381,209)         Conversion of Bridge Notes       (671,500)       (1,186,959)         Exchanges/Exercises of October 2007 Warrants       (340,050)       (1,186,959)         Accreted Interest       (340,050)       (6,826,019)       (2,141,984)         Total Valuation at July 31, 2011       \$8,166,355       1,312,241       7,936,668       1,086,599         Issuance of October 2011 Notes       (2,326,471)       459,396       —       396,818         Note Payoffs       (155,806)       —       396,818         Issuance of Long-term Convertible Promissory Notes       86,400       —       459,396       —       396,818         Conversion of Bridge Notes       (221,788)       —       (10,530)         Conversion of May 2011 Notes       (1,225,561)       —       (10,530)         Reclassification of Warrant liability to Equity       —       (186,908)         Exchange of Warrants       —       (471,290)         Accreted Interest       (471,290)         Change in FV       (2,174,948)       (416,347)         Total Valuation at October 31, 2011       \$8,976,071       1,300,347       6,391,071<	Issuance of May 2011 Notes	7	7,077,936	1,553,254	_	2,719,345
Exchange of Bridge Notes         8,033         8,033         2,656           Conversion of Bridge Notes         (1,164,947)         (381,209)           Conversion of May 2011 Notes         (671,500)         (1,66,980)           Exchanges/Exercises of October 2007 Warrants         (340,050)         (2,141,984)           Accreted Interest         (340,050)         (2,141,984)           Change in FV         (6,826,019)         (2,141,984)           Total Valuation at July 31, 2011         \$8,166,355         1,312,241         7,936,668         1,086,599           Issuance of October 2011 Notes         (155,806)         —         396,818           Note Payoffs         (155,806)         —         396,818           Issuance of Long-term Convertible Promissory Notes         86,400         —         (10,530)           Conversion of Bridge Notes         (221,788)         —         (10,530)           Conversion of May 2011 Notes         (1,225,561)         —         (186,908)           Exchange of Warrants         (471,290)         —         (2,174,948)         (416,347)           Accreted Interest         (471,290)         —         (2,174,948)         (416,347)           Total Valuation at October 31, 2011         8,976,071         1,300,347         6,391,071 </td <td>Note Payoffs</td> <td></td> <td>(26,316)</td> <td></td> <td></td> <td>(8,860)</td>	Note Payoffs		(26,316)			(8,860)
Conversion of Bridge Notes       (1,164,947)       (381,209)         Conversion of May 2011 Notes       (671,500)       (166,980)         Exchanges/Exercises of October 2007 Warrants       (1,186,959)         Accreted Interest       (340,050)       (6,826,019)       (2,141,984)         Change in FV       (6,826,019)       (2,141,984)         Total Valuation at July 31, 2011       \$ 8,166,355       1,312,241       7,936,668       1,086,599         Issuance of October 2011 Notes       2,326,471       459,396       —       396,818         Note Payoffs       (155,806)       —       396,818         Issuance of Long-term Convertible Promissory       86,400       —       40,530         Notes       (221,788)       (10,530)         Conversion of Bridge Notes       (221,788)       (10,530)         Conversion of May 2011 Notes       (1,225,561)       (186,908)         Exchange of Warrants       816,259         Accreted Interest       (471,290)         Change in FV       (2,174,948)       (416,347)         Total Valuation at October 31, 2011       \$8,976,071       1,300,347       6,391,071       946,046         Issuance of December 2011 Notes       1,232,353       258,178       —       306,568 <td>Additional warrants issued to Bridge Note holder</td> <td></td> <td></td> <td></td> <td>36,376</td> <td></td>	Additional warrants issued to Bridge Note holder				36,376	
Conversion of May 2011 Notes       (671,500)       (166,980)         Exchanges/Exercises of October 2007 Warrants       (340,050)         Accreted Interest       (340,050)         Change in FV       (6,826,019)       (2,141,984)         Total Valuation at July 31, 2011       \$8,166,355       1,312,241       7,936,668       1,086,599         Issuance of October 2011 Notes       2,326,471       459,396       — 396,818         Note Payofffs       (155,806)       —       396,818         Issuance of Long-term Convertible Promissory Notes       86,400       —       459,396       — 396,818         Conversion of Bridge Notes       (221,788)       (10,530)       (10,530)         Conversion of May 2011 Notes       (1,225,561)       (186,908)       (10,530)         Exchange of Warrants       816,259       816,259         Accreted Interest       (471,290)       (2,174,948)       (416,347)         Total Valuation at October 31, 2011       \$8,976,071       1,300,347       6,391,071       946,046         Issuance of December 2011 Notes       1,232,353       258,178       — 306,568	Exchange of Bridge Notes		8,033	8,033		2,656
Exchanges/Exercises of October 2007 Warrants       (340,050)         Accreted Interest       (340,050)         Change in FV       (6,826,019)       (2,141,984)         Total Valuation at July 31, 2011       \$8,166,355       1,312,241       7,936,668       1,086,599         Issuance of October 2011 Notes       2,326,471       459,396       —       396,818         Note Payoffs       (155,806)       —       396,818         Issuance of Long-term Convertible Promissory Notes       86,400       —       (10,530)         Conversion of Bridge Notes       (221,788)       —       (10,530)         Conversion of May 2011 Notes       (1,225,561)       —       (110,494)         Reclassification of Warrant liability to Equity       (186,908)       —       816,259         Accreted Interest       (471,290)       —       (2,174,948)       (416,347)         Change in FV       (2,174,948)       (416,347)       46,046         Total Valuation at October 31, 2011       \$8,976,071       1,300,347       6,391,071       946,046         Issuance of December 2011 Notes       1,232,353       258,178       —       306,568	Conversion of Bridge Notes	(1	1,164,947)			(381,209)
Accreted Interest       (340,050)         Change in FV       (6,826,019)       (2,141,984)         Total Valuation at July 31, 2011       \$8,166,355       1,312,241       7,936,668       1,086,599         Issuance of October 2011 Notes       2,326,471       459,396       —       396,818         Note Payoffs       (155,806)       —       396,818         Issuance of Long-term Convertible Promissory Notes       86,400       —       (10,530)         Conversion of Bridge Notes       (221,788)       —       (10,530)         Conversion of May 2011 Notes       (1,225,561)       —       (110,494)         Reclassification of Warrant liability to Equity       816,259         Exchange of Warrants       816,259         Accreted Interest       (471,290)         Change in FV       (2,174,948)       (416,347)         Total Valuation at October 31, 2011       \$8,976,071       1,300,347       6,391,071       946,046         Issuance of December 2011 Notes       1,232,353       258,178       —       306,568	Conversion of May 2011 Notes		(671,500)			(166,980)
Change in FV       (6,826,019)       (2,141,984)         Total Valuation at July 31, 2011       \$ 8,166,355       1,312,241       7,936,668       1,086,599         Issuance of October 2011 Notes       2,326,471       459,396       —       396,818         Note Payoffs       (155,806)       —       396,818         Issuance of Long-term Convertible Promissory Notes       86,400       —       (10,530)         Conversion of Bridge Notes       (221,788)       —       (10,530)         Conversion of May 2011 Notes       (1,225,561)       —       (110,494)         Reclassification of Warrant liability to Equity       816,259         Exchange of Warrants       (471,290)         Accreted Interest       (471,290)         Change in FV       (2,174,948)       (416,347)         Total Valuation at October 31, 2011       \$8,976,071       1,300,347       6,391,071       946,046         Issuance of December 2011 Notes       1,232,353       258,178       —       306,568	Exchanges/Exercises of October 2007 Warrants				(1,186,959)	
Total Valuation at July 31, 2011         \$ 8,166,355         1,312,241         7,936,668         1,086,599           Issuance of October 2011 Notes         2,326,471         459,396         —         396,818           Note Payoffs         (155,806)         —         396,818           Issuance of Long-term Convertible Promissory Notes         86,400         —         ****           Conversion of Bridge Notes         (221,788)         ****         (10,530)           Conversion of May 2011 Notes         (1,225,561)         (186,908)           Exchange of Warrants         ***         816,259           Accreted Interest         (471,290)           Change in FV         (2,174,948)         (416,347)           Total Valuation at October 31, 2011         ***         1,300,347         6,391,071         946,046           Issuance of December 2011 Notes         1,232,353         258,178         —         306,568	Accreted Interest			(340,050)		
Issuance of October 2011 Notes       2,326,471       459,396       —       396,818         Note Payoffs       (155,806)       —       396,818         Issuance of Long-term Convertible Promissory Notes       86,400       —       (10,530)         Conversion of Bridge Notes       (221,788)       —       (10,530)         Conversion of May 2011 Notes       (1,225,561)       —       (186,908)         Exchange of Warrants       816,259         Accreted Interest       (471,290)         Change in FV       (2,174,948)       (416,347)         Total Valuation at October 31, 2011       \$8,976,071       1,300,347       6,391,071       946,046         Issuance of December 2011 Notes       1,232,353       258,178       —       306,568	Change in FV				(6,826,019)	(2,141,984)
Note Payoffs       (155,806)         Issuance of Long-term Convertible Promissory Notes       86,400         Conversion of Bridge Notes       (221,788)       (10,530)         Conversion of May 2011 Notes       (1,225,561)       (110,494)         Reclassification of Warrant liability to Equity       (186,908)         Exchange of Warrants       816,259         Accreted Interest       (471,290)         Change in FV       (2,174,948)       (416,347)         Total Valuation at October 31, 2011       \$8,976,071       1,300,347       6,391,071       946,046         Issuance of December 2011 Notes       1,232,353       258,178       —       306,568	Total Valuation at July 31, 2011	\$ 8	3,166,355	1,312,241	7,936,668	1,086,599
Issuance of Long-term Convertible Promissory Notes       86,400         Conversion of Bridge Notes       (221,788)       (10,530)         Conversion of May 2011 Notes       (1,225,561)       (186,908)         Reclassification of Warrant liability to Equity       816,259         Exchange of Warrants       (471,290)         Accreted Interest       (2,174,948)       (416,347)         Change in FV       (2,174,948)       (416,347)         Total Valuation at October 31, 2011       \$8,976,071       1,300,347       6,391,071       946,046         Issuance of December 2011 Notes       1,232,353       258,178       —       306,568	Issuance of October 2011 Notes	2	2,326,471	459,396	_	396,818
Notes       (221,788)       (10,530)         Conversion of Bridge Notes       (221,788)       (10,530)         Conversion of May 2011 Notes       (1,225,561)       (186,908)         Reclassification of Warrant liability to Equity       816,259         Exchange of Warrants       (471,290)         Accreted Interest       (2,174,948)       (416,347)         Change in FV       (2,174,948)       (416,347)         Total Valuation at October 31, 2011       \$8,976,071       1,300,347       6,391,071       946,046         Issuance of December 2011 Notes       1,232,353       258,178       —       306,568	Note Payoffs		(155,806)			
Conversion of Bridge Notes       (221,788)       (10,530)         Conversion of May 2011 Notes       (1,225,561)       (110,494)         Reclassification of Warrant liability to Equity       (186,908)         Exchange of Warrants       816,259         Accreted Interest       (471,290)         Change in FV       (2,174,948)       (416,347)         Total Valuation at October 31, 2011       \$8,976,071       1,300,347       6,391,071       946,046         Issuance of December 2011 Notes       1,232,353       258,178       —       306,568	Issuance of Long-term Convertible Promissory		86,400			
Conversion of May 2011 Notes       (1,225,561)       (110,494)         Reclassification of Warrant liability to Equity       (186,908)         Exchange of Warrants       816,259         Accreted Interest       (471,290)         Change in FV       (2,174,948)       (416,347)         Total Valuation at October 31, 2011       \$8,976,071       1,300,347       6,391,071       946,046         Issuance of December 2011 Notes       1,232,353       258,178       —       306,568	Notes					
Reclassification of Warrant liability to Equity       (186,908)         Exchange of Warrants       816,259         Accreted Interest       (471,290)         Change in FV       (2,174,948)       (416,347)         Total Valuation at October 31, 2011       \$8,976,071       1,300,347       6,391,071       946,046         Issuance of December 2011 Notes       1,232,353       258,178       —       306,568	Conversion of Bridge Notes		(221,788)			(10,530)
Exchange of Warrants       816,259         Accreted Interest       (471,290)         Change in FV       (2,174,948)       (416,347)         Total Valuation at October 31, 2011       \$8,976,071       1,300,347       6,391,071       946,046         Issuance of December 2011 Notes       1,232,353       258,178       —       306,568	Conversion of May 2011 Notes	(1	1,225,561)			(110,494)
Accreted Interest       (471,290)         Change in FV       (2,174,948)       (416,347)         Total Valuation at October 31, 2011       \$ 8,976,071       1,300,347       6,391,071       946,046         Issuance of December 2011 Notes       1,232,353       258,178       —       306,568	Reclassification of Warrant liability to Equity				(186,908)	
Change in FV       (2,174,948)       (416,347)         Total Valuation at October 31, 2011       \$ 8,976,071       1,300,347       6,391,071       946,046         Issuance of December 2011 Notes       1,232,353       258,178       —       306,568	Exchange of Warrants				816,259	
Total Valuation at October 31, 2011         \$ 8,976,071         1,300,347         6,391,071         946,046           Issuance of December 2011 Notes         1,232,353         258,178         —         306,568	Accreted Interest			(471,290)		
Total Valuation at October 31, 2011         \$ 8,976,071         1,300,347         6,391,071         946,046           Issuance of December 2011 Notes         1,232,353         258,178         —         306,568	Change in FV				(2,174,948)	(416,347)
Issuance of December 2011 Notes 1,232,353 258,178 — 306,568	Total Valuation at October 31, 2011	\$ 8	3,976,071	1,300,347		946,046
Conversion of Bridge Notes (169,000) —	Issuance of December 2011 Notes				_	306,568
	Conversion of Bridge Notes		(169,000)			_

# NOTES TO FINANCIAL STATEMENTS

10. DERIVATIVES — (continued) Description	Principal	C	Original Issue Discount	Warrant Liability	Embedded Derivative Liability
Conversion of May 2011 Notes	(1,924,060)				(341,342)
Conversion of October 2011 Notes	(1,227,500)				(329,433)
Partial Note Repayments	(52,941)				
Conversion of Long-term Convertible Promissory Notes	(540,000)				
Exchange of Warrants				59,572	
Accreted Interest			(532,559)		
Change in FV				(923,052)	159,657
Total Valuation at January 31, 2012	\$ 6,294,923	\$	1,025,966	\$ 5,527,591	\$ 741,496
Exchange of Bridge Notes	52,941			_	
Conversion of May 2011 Notes	(38,000)				(5,016)
Conversion of December 2011 Notes	(827,500)				(160,677)
Exchange of Warrants				(134,796)	
Accreted Interest			(569,419)		
Change in FV				(2,302,707)	(438,054)
Total Valuation at April 30, 2012	\$ 5,482,364	\$	456,547	\$ 3,090,088	\$ 137,749
Issuance of May 2012 Notes	953,333			291,400	
Debt for Equity Exchange: May and October 2011, December 2011 Notes	(4,473,673)		(200,632)		(115,046)
Debt for Equity Exchange: Bridge Notes	(50,000)			(4,750)	
July 2012 Exchange of Warrants				(407,501)	
JMJ Settlement Agreement	540,000				
JMJ Note Conversions	(712,800)				
Accreted Interest			(229,392)		
Change in FV				(1,703,252)	(20,567)
Total Valuation at July 31, 2012	\$ 1,739,224		26,523	1,265,985	2,136
Issuance of Patton Note	66,667			13,311	
Issuance of French Note	25,000			4,565	
Issuance of Paterson Note	100,000			18,258	
Issuance of Hanover September Note	132,500				
Issuance of Asher Note	103,500				
Issuance of Hanover October Note	132,500				
Issuance of JMJ Note	100,000				
Assignment of Notes to Magna	(384,264)				
New Magna Note (result of above assignment)	400,075				
Magna Conversions	(100,000)				
Accreted Interest			(21,984)		
Additional warrants issued due to investors due to anti-dilution provision				150	
Change in FV				(868,133)	(2,136)
Total Valuation at October 31, 2012	\$ 2,315,202		4,541	434,136	

### NOTES TO FINANCIAL STATEMENTS

# 10. DERIVATIVES - (continued)

Warrants

As of October 31, 2012, there were outstanding warrants to purchase 802,580 shares of our common stock with exercise prices ranging from \$6.625 to \$21.25 per share. Information on the outstanding warrants is as follows:

Type	Exercise Price	Amount	Expiration Date	Type of Financing
Exchange warrants- nonexercisable	18.7	278,329	October 2014	July 2012 Warrant Exchanges
Common Stock Purchase Warrant	18.7	28,632	May 2015	May 2011 Convertible Debt Financing
Common Stock Purchase Warrant	18.7	11,628	October 2014 - October 2015	October 2011 Convertible Debt Financing
Common Stock Purchase Warrant	18.7	17,706	January 2015 - January 2016	December 2011 Convertible Debt Financing
Common Stock Purchase Warrant	18.7	22,222	May 2017	May 2012 Convertible Debt Financing
Common Stock Purchase Warrant	18.69 - 21.25	198,037	January 2013 - April 2015	Bridge Notes
Common Stock Purchase Warrant	18.7	376	N/A	Vendor & Other
Common Stock Purchase Warrant	18.7	29,883	May 2014 - May 2017	Placement Agent – Convertible Debt Financing
Common Stock Purchase Warrant	6.625 -18.7	11,288	October 2015 - August 2017	August – September 2012 Convertible Promissory Notes
	Subtotal:	598,101		,
Common Stock Purchase Warrant	TBD <sup>(1)</sup>	204,479	April 2014	Preferred Stock Agreement (4/04/2011)
	<b>Grand Total</b>	802,580		

(1) During December 2011, the Company unreserved for issuance shares related to the preferred stock warrants. If exercisable, exercise price means an amount per warrant share equal to the closing sale price of a share of common stock on the applicable tranche notice date.

As of October 31, 2011, there were outstanding warrants to purchase 1,102,734 shares of our common stock with exercise

prices ranging from \$18,75 to \$24.40 per share. Information on the outstanding warrants is as follows:

Type	Exercise Price	Amount	Expiration Date	Type of Financing
Common Stock Purchase Warrant	18.75	376,723	August – October 2012	2007 Securities Purchase Agreement
Common Stock Purchase Warrant	18.75	2,296	August 2012	August 2007 Notes
Common Stock Purchase Warrant	18.75	188,745	May 2014	May 2011 Convertible Debt Financing
Common Stock Purchase Warrant	18.75	62,039	October 2014	October 2011 Convertible Debt Financing
Common Stock Purchase Warrant	18.75 - 21.25	181,040	January 2013 – April 2015	Bridge Notes
Common Stock Purchase Warrant	18.75	61,396	August 2014	Executive Officer
Common Stock Purchase Warrant	18.75 - 24.40	3,576	February 2012	Vendor & Other
Common Stock Purchase Warrant	18.75	22,438	May 2014 - November 2015	Placement Agent - Convertible Debt Financing
	Subtotal	898,253		5
Common Stock Purchase Warrant	$TBD^{(1)}$	204,479	April 2014	Optimus Preferred Stock Agreement (4/04/2011)
	Grand Total	1,102,732		

#### NOTES TO FINANCIAL STATEMENTS

### 10. DERIVATIVES - (continued)

(1) During December 2011, the Company unreserved for issuance shares related to the preferred stock warrants. If exercisable, exercise price means an amount per warrant share equal to the closing sale price of a share of common stock on the applicable tranche notice date.

At October 31, 2012, the Company had approximately 120,800 of its total 802,580 outstanding warrants classified as equity (equity warrants). At October 31, 2011, the Company had approximately 294,400 of its total 1,102,733 outstanding warrants classified as equity (equity warrants). At issuance, equity warrants are recorded at their relative fair values, using the Relative Fair Value Method, in the stockholders equity section of the balance sheet. Our equity warrants can only be settled through the issuance of shares and are not subject to anti-dilution provisions.

At October 31, 2012, the Company had approximately 681,780 of its total 802,580 outstanding warrants classified as liability warrants (common stock warrant liability). The fair value of the warrant liability, as of October 31, 2012 was approximately \$.4 million At October 31, 2011 the Company had approximately 808,333 of its total 1,102,733 outstanding warrants classified as liability warrants (common stock warrant liability). The fair value of the warrant liability, as of October 31, 2011, was approximately \$6.39 million. In fair valuing the warrant liability, at October 31, 2012 and October 31, 2011, the Company used the following inputs in its BSM Model:

	10/31/2012	10/31/2011
Exercise Price:	6.625 - 21.257	18.75 - 21.25
Stock Price	5.625	17.625
Expected term:	81 - 1736 days	289 - 1219 days
Volatility %	66.51% - 146.78%	60.23% - 163.40%
Risk Free Rate:	.09%72%	.0956%

Warrant Liability/Embedded Derivative Liability

Warrant Liability

As of October 31, 2012, the Company had approximately 681,780 of its total approximately 802,580 total warrants classified as liabilities (liability warrants). Of these 681,780 liability warrants, approximately 403,451 warrants are outstanding and 278,329 warrants are exchange warrants — nonexercisable. The Company utilizes the BSM Model to calculate the fair value of these warrants at issuance and at each subsequent reporting date. For those warrants with exercise price reset features (anti-dilution provisions), the Company computes multiple valuations, each quarter, using an adjusted BSM model, to account for the various possibilities that could occur due to changes in the inputs to the BSM model as a result of contractually-obligated changes (for example, changes in strike price to account for down-round provisions). The Company effectively weights each calculation based on the likelihood of occurrence to determine the value of the warrants at the reporting date. Approximately 104,800 of our 681,780 liability warrants are subject to anti-dilution provisions. A certain number of liability warrants contain a cash settlement provision in the event of a fundamental transaction (as defined in the common stock purchase warrant). Any changes in the fair value of the warrant liability (i.e.-the total fair value of all outstanding liability warrants at the balance sheet date) between reporting periods will be reported on the statement of operations.

As of October 31, 2011, the Company had approximately 808,333 of its total approximately 1,102,733 total warrants classified as liabilities (liability warrants). The Company utilizes the BSM Model to calculate the fair value of these warrants at issuance and at each subsequent reporting date. For those warrants with exercise price reset features (anti-dilution provisions), the Company computes multiple valuations, each quarter, using an adjusted BSM model, to account for the various possibilities that could occur due to changes in the inputs to the BSM model as a result of contractually-obligated changes (for example, changes in strike

#### NOTES TO FINANCIAL STATEMENTS

### 10. DERIVATIVES - (continued)

price to account for down-round provisions). The Company effectively weights each calculation based on the likelihood of occurrence to determine the value of the warrants at the reporting date. Approximately 395,200 of our 808,333 liability warrants are subject to anti-dilution provisions. A certain number of liability warrants contain a cash settlement provision in the event of a fundamental transaction (as defined in the common stock purchase warrant). Any changes in the fair value of the warrant liability (i.e.-the total fair value of all outstanding liability warrants at the balance sheet date) between reporting periods will be reported on the statement of operations.

At October 31, 2012 and 2011, the fair value of the warrant liability was approximately \$434,000 and \$6,391,000, respectively. For the twelve months ended October 31, 2012 and October 31, 2011, the Company reported income of approximately \$6.4 million and \$7.8 million, respectively, due to changes in the fair value of the warrant liability.

#### Exercise of Warrants

During the twelve months ended October 31, 2012, investors in the Company exercised 21,960 warrants at a price of \$18.75 per share, resulting in total proceeds to the Company of approximately \$412,000. During the twelve months ended October 31, 2011, the Company exercised 57,866 warrants at a price of \$18.75 per share, resulting in total proceeds to the Company of \$1,085,001.

#### 2011 Warrant Exchange

In addition, in an effort to reduce the number of the warrants outstanding from the October 17, 2007 private placement by the Company, the Company has entered into exchange agreements with certain of the holders of such warrants pursuant to which such holders received shares of the Company's common stock, par value \$0.001 per share (the "Common Stock"), and/or warrants to purchase shares of Common Stock in amounts that were determined in such negotiations.

During the twelve months ended October 31, 2012, the Company exchanged October 2007 warrants to purchase 38,330 shares of Common Stock for new warrants to purchase 51,107 shares of Common Stock. The new warrants issued pursuant to the exchanges are identical to the October 2007 warrants, except that such warrants do not contain any economic anti-dilution adjustment. The Company recorded noncash expense of approximately \$25,000 to the changes in fair value account resulting from this exchange. Subsequently, the Company exchanged these new warrants, in the amount of 51,107 for shares of our common stock in the amount of 12,776. The Company recorded noncash income of approximately \$54,000 due to the changes in fair value at the date of exchange and a noncash expense of approximately \$89,000 resulting from this exchange of warrants for shares of our common stock during the twelve months ended October 31, 2012.

# July 2012 Warrant Exchange

On June 8, 2012, Thomas A. Moore, our Chief Executive Officer, waived our obligation to keep reserved from our authorized and available shares of common stock, such number of shares of our common stock necessary to effect the exercise or conversion, as applicable, in full, of (i) warrants to purchase an aggregate of 88,516 shares of our common stock and (ii) promissory notes convertible into 6,400 shares of our common stock. This waiver expired on August 16, 2012, the date that we filed an amendment to our certificate of incorporation with the Secretary of State of the State of Delaware to effect an increase to our authorized shares of common stock.

On July 5, 2012, in consideration for the waiver described above, we entered into an exchange agreement with Mr. Moore, with an effective date of June 8, 2012, pursuant to which Mr. Moore surrendered warrants to purchase an aggregate of approximately 88,516 shares of our common stock to us in exchange for receiving warrants to purchase an aggregate of approximately 88,516 shares of our common stock that were not exercisable and for which no shares of our common stock were reserved until we filed an amendment to our certificate of incorporation with the Secretary of State of the State of Delaware to effect an increase to our

#### NOTES TO FINANCIAL STATEMENTS

### 10. DERIVATIVES - (continued)

authorized shares of common stock. Mr. Moore also agreed pursuant to the exchange agreement not to convert the promissory notes convertible into 6,400 shares of our common stock until the Company filed on amendment to its certificate of incorporation with the Secretary of State of the State of Delaware to effect an increase to its authorized shares of common stock. In addition, the warrants to be issued in the exchange have an extended expiration date of two years following issuance.

In July 2012, we entered into exchange agreements with certain additional holders of an additional 189,812 warrants to purchase shares of our common stock. Similar to Mr. Moore, these holders have surrendered warrants to purchase an aggregate of approximately 189,812 shares of our common stock to us in exchange for receiving warrants to purchase the same aggregate amount of our common stock. These warrant shares were not exercisable and no shares of our common stock were reserved until we filed an amendment to our certificate of incorporation with the Secretary of State of the State of Delaware to effect an increase to our authorized shares of common stock. In addition, warrants to be issued in the exchange have an extended expiration date of two years following issuance.

The Company recorded noncash income of approximately \$408,000 as a result of these exchanges.

The Company has included the above exchanged warrants, aggregating to 278,329, in its total warrants of 802,580 as of October 31, 2012. These new warrants are expected to be issued by early 2013.

#### Expiration of Warrants

During the twelve months ended October 31, 2012, the Company had 126,956 warrants ("October 2007 warrants"), with anti-dilution provisions, and 3,200 warrants, with no such anti-dilution provisions, expire unexercised.

#### Warrants with anti-dilution provisions

Some of our warrants (approximately 13.1 million) contain anti-dilution provisions originally set at \$0.20 with a term of five years. As of October 31, 2012 and 2011 these warrants had an exercise price of approximately \$18.75. If the Company issues any Common Stock, except for exempt issuances as defined in the Warrant for consideration less than the exercise price then the exercise price and the amount of warrant shares available would be adjusted to a new price and amount of shares per the "weighted average" formula included in the Warrant. During October 2012, the Company issued shares to an investor from the partial conversion of a convertible promissory note at a conversion price of \$4.45. The anti-dilution provision requires the Company to issue approximately 42,400 additional warrant shares; and the exercise price to be lowered a de minimis amount \$18.6875. Any future financial offering or instrument issuance below the current exercise price will cause further anti-dilution and re-pricing provisions in approximately 13.1 million of our total outstanding warrants.

For those warrants with exercise price reset features (anti-dilution provisions), the Company computes multiple valuations, each quarter, using an adjusted BSM model, to account for the various possibilities that could occur due to changes in the inputs to the BSM model as a result of contractually-obligated changes (for example, changes in strike price to account for down-round provisions). The Company utilized different exercise prices of \$18.6875 and \$12.50, weighting the possibility of warrants being exercised at \$18.687 between 40% and 50% and warrants being exercised at \$12.50 between 60% and 50%.

As of October 31, 2012, there were outstanding warrants to purchase 524,251 shares of our common stock and exchange warrants-nonexercisable to purchase 278,329 shares of our common stock with exercise prices ranging from \$6.625 to \$21.25 per share.

#### Embedded Derivative Liability

The Company has convertible features (Embedded Derivatives) in its outstanding convertible promissory notes. The Embedded Derivatives are recorded as liabilities at issuance. These Embedded Derivatives are

#### NOTES TO FINANCIAL STATEMENTS

### 10. DERIVATIVES - (continued)

valued using the Black-Scholes Model (BSM Model) and are subject to revaluation at each reporting date. Any change in fair value between reporting periods will be reported on the statement of operations.

At October 31, 2012, the fair value of the Embedded Derivative Liability was \$0 as the related notes were paid off, converted or reached maturity. For the twelve months ended October 31, 2012 and October 31, 2011, the Company reported income of approximately \$400,000 and approximately \$1.9 million, respectively, due to changes in the fair value of the Embedded Derivative Liability partially resulting from debt to equity exchanges during the period.

The fair value of the Warrants and Embedded Derivatives are estimated using an adjusted BSM model. The Company computes multiple valuations, each quarter, using the BSM model for each derivative instrument to account for the various possibilities that could occur due to changes in the inputs to the BSM model as a result of contractually-obligated changes (for example, changes in strike price to account for down-round provisions). The Company effectively weights each calculation based on the likelihood of occurrence to determine the value of the derivative at the reporting date. As of October 31, 2012, the fair value of the Warrants and Embedded Derivatives was determined to be approximately \$1.9 million and \$0, respectively. As of October 31, 2011, the fair value of the Warrants and Embedded Derivatives was determined to be approximately \$6.4 million and \$946,000, respectively. We increased income approximately \$6.0 million for net changes in the fair value of the common stock warrant liability and embedded derivative liability for the year ended October 31, 2012. We increased income approximately \$9.8 million for net changes in the fair value of the common stock warrant liability and embedded derivative liability for year ended October 31, 2011.

#### 11. STOCK OPTIONS:

The Company has one active stock and cash-based incentive plan, the 2011 Omnibus Incentive Plan (the "Plan"), pursuant to which the Company has granted stock options to executive officers, directors, employees and consultants. The Incentive Plan was adopted on August 22, 2011 and approved by the stockholders on September 27, 2011. An aggregate of 160,000 shares of our common stock (subject to adjustment by the compensation committee) are reserved and available for delivery under the 2011 Plan. On August 13, 2012, at our annual meeting, shareholders ratified and approved an amendment to our 2011 Plan to increase the aggregate number of shares of common stock authorized for issuance under such plan to 360,000. At October 31, 2012, the Company had granted 140,320 options to employees and consultants, at an exercise price, of approximately \$18.75.

The 2011 Plan supersedes all of the Company's previous stock option plans, which include the 2004 Stock Option Plan, the 2005 Stock Option Plan and the 2009 Stock Option plan under which the Company had options to purchase 19,052, 43,552 and 155,535 shares of common stock. The terms and conditions of the options outstanding under these plans remain unchanged. As of October 31, 2012, the Company had outstanding options of 358,459.

Total compensation cost for our stock plans recognized in the statement of operations for the year ended October 31, 2012 was approximately \$1.09 million, of which approximately \$480,000 was included in research and development expenses and approximately \$610,000 was included in general and administrative expenses. For the year ended October 31, 2011, total compensation cost for our stock plans recognized in the statement of operations was approximately \$651,000 of which approximately \$272,000 was included in research and development expenses and approximately \$379,000 was included in general and administrative expenses, respectively.

The fair value of options granted for the years ended October 31, 2012 and 2011 amounted to \$2,539,792 and \$103,125, respectively.

#### NOTES TO FINANCIAL STATEMENTS

### 11. STOCK OPTIONS: - (continued)

As of October 31, 2012, there was approximately \$2,047,000 of unrecognized compensation cost related to non-vested stock option awards, which is expected to be recognized over a remaining average vesting period of 2.0 years.

A summary of the grants, cancellations and expirations (none were exercised) of the Company's outstanding options for the periods starting with October 31, 2010 through October 31, 2012 is as follows:

	Shares	Weighted Average Exercise Price	Weighted Average Remaining Contractual Life In Years	Aggregate Intrinsic Value
Outstanding as of October 31, 2010	211,739	20.00	7.4	415,967
Granted	6,800	15.00	9.2	15,200
Cancelled or Expired	_	_	_	_
Outstanding as of October 31, 2011	218,539	20.00	8.1	367,417
Granted	140,320	18.75	9.0	_
Cancelled or Expired	(400)	12.50	6.75	_
Outstanding as of October 31, 2012	358,459	20.00		
Vested & Exercisable at October 31, 2012	234,225	\$ 20.00	5.75	\$

The fair value of each option granted from the Company's stock option plans during the years ended October 31, 2012 and 2011 was estimated on the date of grant using the Black-Scholes option-pricing model. Using this model, fair value is calculated based on assumptions with respect to (i) expected volatility of the Company's Common Stock price, (ii) the periods of time over which employees and Board Directors are expected to hold their options prior to exercise (expected lives), (iii) expected dividend yield on the Company's Common Stock, and (iv) risk-free interest rates, which are based on quoted U.S. Treasury rates for securities with maturities approximating the options' expected lives. The Company used their own historical volatility in determining the volatility to be used. Expected lives are based on contractual terms given the early stage of the business and lack of intrinsic value. The expected dividend yield is zero as the Company has never paid dividends to common shareholders and does not currently anticipate paying any in the foreseeable future.

	Year Ended October 31, 2012	Year Ended October 31, 2011
Expected volatility	143.00%	150.44%
Expected Life	10.0	10.0 years
	years	
Dividend yield	0	0
Risk-free interest rate	2.10%	3.50%
Forfeiture Rate	4.4%	4.4%

### 2011 Employee Stock Purchase Plan

Our board of directors adopted the Advaxis, Inc. 2011 Employee Stock Purchase Plan, which we refer to as the ESPP, on August 22, 2011, and our stockholders approved the ESPP on September 27, 2011. The ESPP allows employees to purchase common stock of the Company at an 85% discount to the market price on designated exercise dates. Employees were eligible to participate in the ESPP beginning December 30, 2011. 40,000 shares of our common stock are reserved for issuance under the ESPP.

During the twelve months ended October 31, 2012 approximately \$18,300 was withheld from employees, on an after-tax basis, in order to purchase an aggregate of 1,656 shares of our common stock. There was no such activity during the twelve months ended October 31, 2011 as the ESPP was not available.

#### NOTES TO FINANCIAL STATEMENTS

#### 12. COMMITMENTS AND CONTINGENCIES:

University of Pennsylvania

On May 10, 2010, we entered into a second amendment to the Penn license agreement pursuant to which we acquired exclusive licenses for an additional 27 patent applications related to our proprietary *Listeria* vaccine technology. As part of this amendment we exercised our option for the rights to seven additional patent dockets, including 23 additional patent applications, at an option exercise fee payable in the form of \$35,000 in cash and \$70,000 in our common stock (approximately 3,111 shares of our common stock based on a price of \$22.50 per share) and agreed to pay historical patent costs incurred by the University of Pennsylvania at a cost of approximately \$462,000. As of October 31, 2012, the Company owed the University of Pennsylvania approximately \$517,000 under all licensing agreements.

#### Numoda

On June 19, 2009 we entered into a Master Agreement and on July 8, 2009 we entered into a Project Agreement with Numoda, a leading clinical trial and logistics management company, to oversee Phase II clinical activity with ADXS11-001 for the treatment of invasive cervical cancer and CIN. Numoda will be responsible globally for integrating oversight and logistical functions with the clinical research organizations, contract laboratories, academic laboratories and statistical groups involved. The scope of this agreement covers over three years and is estimated to cost approximately \$12.2 million for both trials. Per the agreement, the Company is permitted to pay a portion of outstanding charges to Numoda in the form of the Company's common stock and during May 2010, the Company issued 28,000 shares of its common stock to an affiliate of Numoda in satisfaction of \$350,000 in services rendered by Numoda to the Company under the Master Agreement. The Company has recorded deferred expenses on the balance sheet for this amount and amortizes this amount to expense over the life of the agreement. As the Company is billed by Numoda on a monthly basis, these costs are capitalized to deferred expenses. As the clinical trials progress in terms of patient enrollment and time, the Company reduces the deferred expense balance and recognizes clinical trials expense on the statement of operations. From inception through October 31, 2012, the Company has paid Numoda approximately \$7.4 million.

#### Numoda -Stock Purchase Agreement

On June 13, 2012, we entered into a stock purchase agreement with Numoda Corporation pursuant to which we issued to Numoda 120,000 shares of our common stock, which we refer to as the AR Cancellation Shares, at a purchase price per share of \$18.75, in exchange for the immediate cancellation of \$2,250,000 of accounts receivables owed by us to Numoda pursuant to the Master Agreement, dated June 19, 2009, between Numoda and us. In connection with such issuance, we registered the AR Cancellation Shares with the Securities and Exchange Commission. The Company recorded noncash income of approximately \$869,000 as a result of this stock purchase agreement.

### Numoda- Socius Stock Issuance

On July 24, 2012, the Circuit Court of the 11<sup>th</sup> Judicial Circuit in and for Miami-Dade County, Florida entered an Order Approving Stipulation for Settlement of Claim, which we refer to as the Order, in the matter titled Socius CG II, Ltd. v. Advaxis, Inc. The Order, together with the Stipulation for Settlement Claim, which we refer to as the Stipulation, provide for the full and final settlement of Socius's \$2,888,860 claim against the Company (\$1.8 million claim from Numoda plus approximately \$1 million in transaction related costs) in connection with past due invoices relating to clinical trial services, which we refer to as the Claim. Socius purchased approximately \$1.8 million of the Claim against us from Numoda Corporation.

Pursuant to the terms of the Order and the Stipulation, we issued and delivered to Socius an aggregate of 192,467 shares of our common stock for the entire Claim, which are subject to adjustment as described in the Stipulation. The Company recorded noncash income of approximately \$618,000 related to the issuance of stock to Socius in settlement of the Claim.

#### NOTES TO FINANCIAL STATEMENTS

### 12. COMMITMENTS AND CONTINGENCIES: - (continued)

As of October 31, 2012, the Company owed Numoda approximately \$858,000, which is recorded in Accounts Payable at the balance sheet date.

Office & Laboratory Lease

In April 2011, the Company entered into a Sublease Agreement and relocated the current offices and laboratory to an approximately 10.000 square foot leased facility in Princeton, NJ. Costs approximate \$21,000 per month plus utilities. Utility costs are estimated to be approximately \$7,200 per month and are capped at approximately \$10,700 per month. The Company made an initial payment of approximately \$54,000 prior to entering the new facility. Approximately \$38,000 of the initial \$54,000 payment was for the security deposit and was recorded on the balance sheet as a long-term asset, The remaining \$16,000 went towards our first month of rent. The agreement has a termination date of November 29, 2015. The Company expects its annual lease costs to approximate \$337,000 per year (approximately \$1.02 million in the aggregate) until the termination of this agreement in November 2015.

Other

Pursuant to a Clinical Research Service Agreement, executed in April 2005, the Company is obligated to pay Pharm — Olam International for service fees related to our Phase I clinical trial. As of October 31, 2012, the Company has an outstanding balance of \$223,620 on this agreement.

Moore Employment Agreement and Option Agreements. We are party to an employment agreement with Mr. Moore, dated as of August 21, 2007 (memorializing an oral agreement dated December 15, 2006), that provides that he will serve as our Chairman of the Board and Chief Executive Officer for an initial term of two years. For so long as Mr. Moore is employed by us, Mr. Moore is also entitled to nominate one additional person to serve on our board of directors. Following the initial term of employment, the agreement was renewed for a one year term, and is automatically renewable for additional successive one year terms, subject to our right and Mr. Moore's right not to renew the agreement upon at least 90 days' written notice prior to the expiration of any one year term.

Under the terms of the agreement, Mr. Moore was entitled to receive a base salary (currently \$350,000 per year). This amount is subject to annual review for increases by our board of directors in its sole discretion. The agreement also provides that Mr. Moore is entitled to receive family health insurance at no cost to him. Mr. Moore's employment agreement does not provide for the payment of a bonus.

We have also agreed to grant Mr. Moore 12,000 shares of our common stock if the price of common stock (adjusted for any splits) is equal to or greater than \$50.00 for 40 consecutive business days. Pursuant to the terms of his employment agreement, all options will be awarded and vested upon a merger of the company which is a change of control or a sale of the company while Mr. Moore is employed. In addition, if Mr. Moore's employment is terminated by us, Mr. Moore is entitled to receive severance payments equal to one year's salary at the then current compensation level.

Mr. Moore has agreed to refrain from engaging in certain activities that are competitive with us and our business during his employment and for a period of 12 months thereafter under certain circumstances. In addition, Mr. Moore is subject to a non-solicitation provision for 12 months after termination of his employment.

Rothman Employment Agreement and Option Agreements. We previously entered into an employment agreement with Dr. Rothman, Ph.D., dated as of March 7, 2005, that provided that he would serve as our Vice President of Clinical Development for an initial term of one year. While the employment agreement has expired and has not been formally renewed in accordance with the agreement, Dr. Rothman remains employed by us and is currently our Executive V.P. of Clinical and Scientific Operations. Dr. Rothman's current salary is \$305,000, consisting of \$275,000 in cash and \$30,000, payable in our common stock.

#### NOTES TO FINANCIAL STATEMENTS

# 12. COMMITMENTS AND CONTINGENCIES: - (continued)

Dr. Rothman has agreed to refrain from engaging in certain activities that are competitive with us and our business during his employment and for a period of 18 months thereafter under certain circumstances. In addition, Dr. Rothman is subject to a non-solicitation provision for 18 months after termination of his employment.

### 13. INCOME TAXES:

The income tax provision (benefit) consists of the following:

	October 31, 2012	October 31, 2011
Federal		
Current	\$ —	\$ —
Deferred	(9,974,596)	(1,292,094)
State and Local		
Current	(346,787)	(379,472)
Deferred	(1,826,038)	(81,597)
Change in valuation allowance	11,800,634	1,373,691
Income tax provision (benefit)	\$ (346,787)	\$ (379,472)

The Company has U.S. federal net operating loss carryovers (NOLs) of approximately \$55,127,000 and \$32,485,000 at October 31, 2012 and 2011, respectively, available to offset taxable income through 2032. If not used, these NOLs may be subject to limitation under Internal Revenue Code Section 382 should there be a greater than 50% ownership change as determined under the regulations. The Company also has New Jersey State Net Operating Loss carry overs of \$26,880,000 and \$12,593,000, as of October 31, 2012 and October 31, 2011, respectively, available to offset future taxable income through 2032.

The Company's deferred tax assets (liabilities) consisted of the effects of temporary differences attributable to the following:

	Years	Ended
	October 31, 2012	October 31, 2011
<u>Deferred Tax Assets</u>		
Net operating loss carryovers	\$ 21,162,237	\$ 12,994,244
Stock-based compensation	1,907,607	1,474,016
Other deferred tax assets	957,982	48,470
Total deferred tax assets	\$ 24,027,826	\$ 14,516,730
Valuation allowance	(22,414,639)	(10,614,005)
Deferred tax asset, net of valuation allowance	\$ 1,613,187	\$ 3,902,725
<u>Deferred Tax Liabilities</u>		
Valuation of warrants	_	(3,241,085)
Other deferred tax liabilities	(1,613,187)	(661,640)
Total deferred tax liabilities	\$ (1,613,187)	\$ (3,902,725)
Net deferred tax asset (liability)	\$ —	\$ —

#### NOTES TO FINANCIAL STATEMENTS

### 13. INCOME TAXES: - (continued)

The expected tax expense (benefit) based on the statutory rate is reconciled with actual tax expense benefit as follows:

	Year ended October 31, 2012	Year ended October 31, 2011
US Federal statutory rate	(34.00)%	(34.00)%
State income tax, net of federal benefit	(5.9)	
Fair value of common stock warrant liability	(15.0)	
Deferred tax adjustment	(39.3)	
Change in valuation allowance	97.8	16.9
Other permanent differences	(6.5)	12.6%
Income tax provision (benefit)	(2.9)%	(4.5)%

#### Sale of Net Operating Losses (NOLs)

The Company may be eligible, from time to time, to receive cash from the sale of our Net Operating Losses under the State of New Jersey NOL Transfer Program. In February 2011, the Company received a net cash amount of \$379,742 from the sale of our state net operating losses ("NOLs") through the year ending October 31, 2009. In January 2012, the Company received a net cash amount of \$346,787 from the sale of our state NOLs for the periods through October 31, 2010. In December 2012, the Company received notification that it will receive a net cash amount of approximately \$725,000 from the sale of our state NOLs and R&D tax credits for the periods ended October 31, 2010 and 2011. These proceeds were received in January 2013.

In assessing the realization of deferred tax assets, management considers whether it is more likely than not that some portion or all of the deferred tax assets will be realized. The ultimate realization of deferred tax assets is dependent upon the generation of future taxable income during the periods in which those temporary differences become deductible. Management considers the scheduled reversal of deferred tax liabilities, projected future taxable income and tax planning strategies in making this assessment. Based on this assessment, management has established a full valuation allowance against all of the deferred tax assets for each period because it is more likely than not that all of the deferred tax assets will not be realized. The change in valuation allowance for the years ended October 31, 2012 and 2011 is \$11,800,634 and \$1,373,691, respectively.

### 14. SHAREHOLDERS' EQUITY:

#### **Equity Enhancement Program**

On October 26, 2012, we entered into a Common Stock Purchase Agreement, with Hanover Holdings I, LLC, a New York limited liability company,, requires Hanover to purchase up to \$10.0 million of shares of our common stock over the 24-month term following the effectiveness of the resale registration statement. The purchase price for such shares of common stock will be the higher of (i) the minimum price, (Floor Price), set forth in our notice electing to effect such issuance, and (ii) 90% of the arithmetic average of the five lowest closing sale prices of the common stock during the applicable ten trading day pricing period (or, if less, the arithmetic average of all trading days with closing sale prices in excess of the Floor Price), subject to adjustment. Each trading day with a closing sale price less than the Floor Price is excluded from the calculation of the purchase price and automatically reduces the number of trading days in the applicable pricing period.

In consideration for Hanover's execution and delivery of the Hanover Purchase Agreement, in connection with the execution and delivery of the Hanover Purchase Agreement, we have issued Hanover 28,000 Commitment Fee Shares. We have also agreed to issue Hanover additional Maintenance Fee Shares of our

#### NOTES TO FINANCIAL STATEMENTS

### 14. SHAREHOLDERS' EQUITY: - (continued)

common stock in the event that no shares of common stock have been purchased or sold pursuant to the Agreement during any calendar quarter during the 24 month term. The number of Maintenance Fee Shares to be delivered to Hanover, from time to time, with respect to any calendar quarter, will be equal to approximately \$15,000 worth of shares of common stock at a 10% discount to market.

The Hanover Purchase Agreement provides for indemnification of Hanover and its affiliates in the event that Hanover certain events related to a breach by us of any of our representations and warranties under the Hanover Purchase Agreement.

In connection with the Hanover Purchase Agreement, on October 26, 2012, we entered into a registration rights agreement with Hanover, and granted to Hanover certain registration rights related to the Commitment Fee Shares, the Maintenance Fee Shares, and the shares issuable under the Hanover Purchase Agreement. Under the Hanover Registration Rights Agreement, we agreed to prepare and file with the SEC one or more registration statements for the purpose of registering the resale of the common stock issued to Hanover. the Securities. We agreed to file the initial registration statement with the SEC within 12 calendar days of the Hanover Purchase Agreement and to use our commercially reasonable efforts to cause such registration statement to be declared effective within 90 calendar days of the Hanover Purchase Agreement (120 calendar days if the registration statement is reviewed by the SEC).

#### Series B Preferred Stock Financing

On July 19, 2010, the Company entered into a Series B Preferred Stock Purchase Agreement with Optimus (the "Series B Purchase Agreement"), pursuant to which Optimus agreed to purchase, upon the terms and subject to the conditions set forth therein and described below, up to \$7.5 million of the Company's newly authorized, non-convertible, redeemable Series B preferred stock ("Series B Preferred Stock") at a price of \$10,000 per share. Under the terms of the Series B Purchase Agreement, subject to the Company's ability to maintain an effective registration statement for the Warrant Shares (as defined below), the Company may from time to time until July 19, 2013, present Optimus with a notice to purchase a specified amount of Series B Preferred Stock. Subject to satisfaction of certain closing conditions, Optimus is obligated to purchase such shares of Series B Preferred Stock on the 10<sup>th</sup> trading day after the date of the notice. The Company will determine, in its sole discretion, the timing and amount of Series B Preferred Stock to be purchased by Optimus, and may sell such shares in multiple tranches. Optimus will not be obligated to purchase the Series B Preferred Stock upon the Company's notice (i) in the event the average closing sale price of the Company's common stock during the nine trading days following delivery of such notice falls below 75% of the closing sale price of the Company's common stock on the trading day prior to the date such notice is delivered to Optimus, or (ii) to the extent such purchase would result in the Company and its affiliates beneficially owning more than 9.99% of the Company's outstanding common stock. The Series B Preferred Stock is only redeemable at the option of the Company as set forth in the Company's Certificate of Designations of Preferences, Rights and Limitations of Series B Preferred Stock and not otherwise subject to redemption or repurchase by the Company in any circumstances.

Pursuant to the Series B Purchase Agreement, on July 19, 2010, the Company issued to an affiliate of Optimus a three-year warrant to purchase up to 324,000 shares of the Company's common stock (the "Warrant Shares"), at an initial exercise price of \$31.25 per share, subject to adjustment as described below. The warrant consists of and is exercisable in tranches, with a separate tranche being created upon each delivery of a tranche notice under the Series B Purchase Agreement. On each tranche notice date, that portion of the warrant equal to 135% of the tranche amount will vest and become exercisable, and such vested portion may be exercised at any time during the exercise period on or after such tranche notice date. On and after the first tranche notice date and each subsequent tranche notice date, the exercise price of the warrant will be adjusted to the closing sale price of a share of the Company's common stock on the applicable tranche notice date. The exercise price of the warrant may be paid (at the option of the affiliate of Optimus) in cash or by its

#### NOTES TO FINANCIAL STATEMENTS

### 14. SHAREHOLDERS' EQUITY: - (continued)

issuance of a four-year, full-recourse promissory note, bearing interest at 2% per annum, and secured by a specified portfolio of assets. However, such promissory note is not due or payable at any time that (a) the Company is in default of any preferred stock purchase agreement for Series B Preferred Stock or any warrant issued pursuant thereto, any loan agreement or other material agreement or (b) there are any shares of the Series B Preferred Stock issued or outstanding. At various times through October 31, 2011, Optimus exercised 616,159 warrants, at prices ranging from \$18.75 to \$25.00, into shares of common stock and paid for such exercises with promissory notes totaling \$13,049,210. In addition, the Company redeemed two hundred twenty-six (226) shares of Series B Preferred Stock held by the Investor for an aggregate redemption price of \$3,141,004 consisting of (i) cash in an amount of \$76,622 and (ii) cancellation of certain promissory notes issued by an affiliate of the Investor to the Company in the aggregate amount of \$3,051,000 and accrued interest of approximately \$13,382. This resulted in a net promissory note receivable of \$9,998,210 as of October 31, 2011. The Company also recorded \$485,812 and \$285,300 in accrued interest on the promissory notes through October 31, 2012 and 2011, respectively. The value of the Promissory Note and Interest Receivable was \$10,484,022 and \$10,283,510 at October 31, 2012 and 2011, respectively. The promissory bears interest at 2 % per annum which is credited directly to capital.

On April 4, 2011, the Company and Optimus entered into an amendment to the Preferred Stock Purchase Agreement dated July 19, 2010 between the Company and Optimus. Under the amendment Optimus remains obligated, from time to time until July 19, 2013, to purchase up to an additional 284 shares of non-convertible, redeemable Series B Preferred Stock, \$0.001 par value per share (the "Series B Preferred Stock") at a purchase price of \$10,000 per share upon notice from the Company to the Investor, subject to the satisfaction of certain conditions set forth in the Purchase Agreement.

In order to satisfy certain conditions set forth in the Purchase Agreement that would allow the Company to require the Investor to purchase the remaining shares of Series B Preferred Stock under the Purchase Agreement, the Amendment provides that, among other things, the Company will issue to the Holder a three-year warrant (the "Additional Warrant") to purchase up to an additional 204,480 shares of the Company's common stock, at an initial exercise price of \$18.75 per share, subject to adjustment as described below. The Additional Warrant will become exercisable on the earlier of (i) the date on which a registration statement registering for resale the shares of the Company's common stock issuable upon exercise of the Additional Warrant (the "Warrant Shares") becomes effective and (ii) the first date on which such Warrant Shares are eligible for resale without limitation under Rule 144 (assuming a cashless exercise of the Additional Warrant). The Additional Warrant consists of and is exercisable in tranches, with a separate tranche being created upon each delivery of a tranche notice under the Purchase Agreement. On each tranche notice date, that portion of the Additional Warrant equal to 135% of the tranche amount will vest and become exercisable, and such vested portion may be exercised at any time during the exercise period on or after such tranche notice date. On and after the first tranche notice date and each subsequent tranche notice date, the exercise price of the Additional Warrant will be adjusted to the closing sale price of a share of the Company's common stock on the applicable tranche notice date. The exercise price of the Additional Warrant may be paid (at the option of the Investor) in cash or by the Investor's issuance of a four-year, full-recourse promissory note (each, a "Promissory Note"), bearing interest at 2% per annum, and secured by specified portfolio of assets, However, no Promissory Note will be due or payable at any time that (a) the Company is in default of any preferred stock purchase agreement for Series B Preferred Stock or any warrant issued pursuant thereto, any loan agreement or other material agreement or (b) there are any shares of the Company's Series B Preferred Stock issued or outstanding. The Additional Warrant also provides for cashless exercise in certain circumstances. If a "Funding Default" (as such term is defined in the Additional Warrant) occurs and the Additional Warrant has not previously been exercised in full, the Company has the right to demand surrender of the Additional Warrant (or any remaining portion thereof) without compensation, and the Additional Warrant will automatically be cancelled.

#### NOTES TO FINANCIAL STATEMENTS

### 14. SHAREHOLDERS' EQUITY: - (continued)

Holders of Series B preferred stock will be entitled to receive dividends, which will accrue in shares of Series B preferred stock on an annual basis at a rate equal to 10% per annum from the issuance date. Accrued dividends will be payable upon redemption of the Series B preferred stock or upon the liquidation, dissolution or winding up of our company. In the event the company redeems all or a portion of any shares of the Series B Preferred Stock then held by Optimus, Optimus shall apply, and the Company may offset, the proceeds of any such redemption to pay down the accrued interest and outstanding principal of the Promissory Note from Optimus. At October 31, 2012 the Series B preferred stock had a liquidation preference of \$9,722,570 comprised of \$10,000 per share plus the total of the cumulative accrued dividends in the amount of \$2,322,570. During the years ended October 31, 2012 and 2011 and the period from March 1, 2002 (date of inception) to October 31, 2012, the Company accrued dividends of \$740,000, \$1,538,686 and \$2,322,570 respectively.

On April 4, 2011, the Company and the Holder also entered into an Amended and Restated Security Agreement to ensure that any Promissory Note issued upon exercise of the Additional Warrant will be entitled to the benefits of the security and collateral provisions of the Security Agreement dated as of July 19, 2010.

During the year ended October 31, 2011 the Company issued and sold 177 shares of non-convertible, redeemable Series B Preferred Stock to Optimus pursuant to the terms of a Preferred Stock Purchase. Prior to closing on the Preferred Stock purchase, the Company received \$300,000 from Optimus in exchange for promissory notes (subsequently repaid at closing). The Company received gross proceeds of \$1.47 million (net proceeds of \$1.34 million) from this transaction.

In connection with these transactions, Optimus exercised 126,023 warrants at exercise prices ranging from \$18.75 to \$19.375. In addition, on April 4, 2011, under an amendment to the Preferred Stock Purchase Agreement dated July 19, 2010, the Company issued Optimus a three-year warrant to purchase 204,480 shares of the Company's common stock at an initial exercise price of \$18.75. As of both October 31, 2011 and 2012 these 204,480 warrants remained outstanding. During December 2011, the Company unreserved for issuance shares related to the 204,480 preferred stock warrants.

As of both October 31, 2011 and 2012, the Company continued to have 284 shares of its Series B Preferred Stock available for sale to Optimus at a gross purchase price of \$10,000.

### 15. FAIR VALUE

The authoritative guidance for fair value measurements defines fair value as the exchange price that would be received for an asset or paid to transfer a liability (an exit price) in the principal or the most advantageous market for the asset or liability in an orderly transaction between market participants on the measurement date. Market participants are buyers and sellers in the principal market that are (i) independent, (ii)knowledgeable, (iii) able to transact, and (iv) willing to transact. The guidance describes a fair value hierarchy based on the levels of inputs, of which the first two are considered observable and the last unobservable, that may be used to measure fair value which are the following:

- Level 1 Quoted prices in active markets for identical assets or liabilities
- Level 2 Inputs other than Level 1 that are observable, either directly or indirectly, such as quoted prices for similar assets or liabilities; quoted prices in markets that are not active; or other inputs that are observable or corroborated by observable market data or substantially the full term of the assets or liabilities
- Level 3 Unobservable inputs that are supported by little or no market activity and that are significant to the value of the
  assets or liabilities

# NOTES TO FINANCIAL STATEMENTS

# 15. FAIR VALUE - (continued)

The following table provides the liabilities carried at fair value measured on a recurring basis as of October 31, 2012:

The following table provides the habilities carried a	it tali va	nue n	ieasure	u on a re	Curi	ring basis a	15 01	October 31
October 31, 2012	Lev	el 1	I	evel 2		Level 3		Total
Common stock warrant liability, warrants exercisable	\$	_	\$		\$	434,136	\$	434,136
at \$0.053 – \$0.17 from October 2012 through								
August 2017								
Embedded Derivative Liability								_
October 31, 2012								
Short term Convertible Notes Payable								
May 2012 Notes	\$	_	\$		\$	588,313	\$	588,313
Hanover PIPE Notes – September & October 2012					\$	362,791		362,791
Magna Exchange Note					\$	333,086		333,086
Asher Note					\$	150,687		150,687
French, Patton & Paterson Notes					\$	208,664	\$	208,664
Other Short-term Notes Payable – not measured at fair								371,968
value (net of debt discount of \$4,541 related to								
unamortized OID)								
Short-term convertible Notes and FV of Embedded							\$	2,015,509
Derivative								
October 31, 2011	Lev	el 1	L	evel 2		Level 3		Total
Common stock warrant liability, warrants exercisable	\$	_	\$		\$6	5,391,071	\$	6,391,071
at \$0.15 – \$0.1952 from February 2011 through								
November 2015								
Embedded derivative liability, convertible at \$0.15					\$	946,046	\$	946,046
from August 2011 through May 2012								

# NOTES TO FINANCIAL STATEMENTS

# 15. FAIR VALUE - (continued)

The following table summarizes the changes in fair value of the Company's Level 3 financial instruments for the twelve months ended October 31, 2012 and October 31, 2011.

# **Common stock warrant liability:**

<u></u> y <del>-</del>	October 31, 2012	October 31, 2011
Beginning balance at October 31, 2011 and 2010	\$ 6,391,071	\$ 13,006,194
Issuance of common stock warrants	_	600,407
Exercises and Exchanges of warrants	59,572	(1,295,884)
Change in fair value	(923,052)	(3,789,889)
Balance at January 31, 2012 and 2011	\$ 5,527,591	\$ 8,520,828
Issuance of common stock warrants	_	3,111,758
Exercises of warrants	_	(639,960)
Exchanges of warrants	(134,796)	_
Change in fair value	(2,302,707)	4,915,676
Balance at April 30, 2012 and 2011	\$ 3,090,088	\$ 15,908,302
Issuance of common stock warrants	291,400	41,344
Reclassification of liabilities to equity	_	
Debt for Equity Exchange: Bridge Notes	(4,750)	_
July Warrant Exchanges	(407,501)	
Exercises and/or Exchanges of warrants	_	(1,186,959)
Change in fair value	(1,703,252)	(6,826,019)
Balance at July 31, 2012 and 2011	1,265,985	7,936,668
Issuance of common stock warrants	36,134	_
Reclassification of warrant liability to equity	_	(186,908)
Exchange of warrants	_	816,259
Issuance of additional warrants due to anti-dilution provisions	150	_
Change in fair value	(868, 133)	(2,174,948)
Balance at October 31, 2012 and 2011	434,136	6,391,071
Embedded Derivative Liability		
	October 31, 2012	 October 31, 2011
Beginning balance at October 31, 2011 and 2010	\$ 946,046	\$ 81,028
Issuance of embedded derivatives associated with convertible notes	306,568	3,505,605
Note Conversions and Payoffs	(836,468)	(683,977)
Debt for Equity Exchange	(115,046)	(190,449)
Change in fair value	(301,100)	(1,766,161)
Ending balance	<u> </u>	\$ 946,046

#### NOTES TO FINANCIAL STATEMENTS

### 15. FAIR VALUE - (continued)

is Time Villot (commed)	October 31, 2012
May 2012 Notes	
Issuance of notes	687,000
Issuance of C/S warrants	(291,400)
Changes in fair value	192,713
	\$ 588,313
	October 31, 2012
Hanover PIPE Notes	
Issuance of notes	265,000
Changes in fair value	97,791
	\$ 362,791
	October 31, 2012
Magna Exchange Note	
Issuance of notes	400,075
Conversions to common stock	(100,000)
Changes in fair value	33,011
	\$ 333,086
Asher Note	
Issuance of notes	103,500
Changes in fair value	47,187
	\$ 150,687
French, Patton & Paterson Notes	
Issuance of notes	175,000
Issuance of warrants	(36,134)
Changes in fair value	69,798
	\$ 208,664

#### 16. SUBSEQUENT EVENTS

#### Asher Note

On November 12, 2012, in a private placement pursuant to a note purchase agreement, we issued Asher Enterprises, Inc, which we refer to as Asher, a convertible promissory note in the aggregate principal amount of \$153,500 for a purchase price of \$150,000, which we refer to as the November Asher Note. The November Asher Note bears interest at a rate of 8% per annum, which interest accrues, but does not become payable until maturity or acceleration of the principal of the November Asher Note. The November Asher Note is convertible into shares of our common stock at a conversion price equal to 65% of the arithmetic average of the four lowest closing trading prices for the common stock during the 20 trading day period ending on the latest complete trading day prior to the applicable conversion date. The November Asher Note matures on August 14, 2013, nine months from its issuance date. The November Asher Note may be converted by Asher, at its option, in whole or in part. The September Asher Note includes a limitation on conversion, which provides that at no time will Asher be entitled to convert any portion of the September Asher Note to the extent that after such conversion Asher (together with its affiliates) would beneficially own more than 4.99% of the outstanding shares of the common stock as of such date.

#### NOTES TO FINANCIAL STATEMENTS

# 16. SUBSEQUENT EVENTS - (continued)

Private Placements of Convertible Notes to Hanover

On December 6, 2012, in a private placement pursuant to a note purchase agreement, we issued Hanover a convertible promissory note in the aggregate principal amount of \$100,000 for a purchase price of \$100,000, which we refer to as the Hanover December 2012 Note. The Hanover December 2012 Note bears interest at a rate of 12% per annum, which interest accrues, but does not become payable until maturity or acceleration of the principal of such Hanover December 2012 Note. The Hanover December 2012 Note is convertible into shares of our common stock at a conversion price of \$3.75 per share. On December 5, Hanover exchanged the Initial Hanover PIPE Notes for convertible notes in the form of the Hanover December 2012 Note in all material respects (other than date of issuance, exchange date, the maturity date of May 19, 2012 solely with respect to the Exchanged Hanover PIPE Note issued in exchange for the Hanover September 2012 PIPE Note and the maturity date of June 19, 2013 solely with respect to the Exchanged Hanover PIPE Note issued in exchange for the Hanover October 2012 PIPE Note) that also are convertible into shares of our common stock at a conversion price of \$3.75 per share, which we refer to as the Exchanged Hanover PIPE Notes. Each of the Hanover December 2012 Note and the Exchanged Hanover PIPE Notes are subject to limitations on conversion if after giving effect to such conversion Hanover would beneficially own more than 4.99% of our common stock.

#### Other Hanover Related Transactions

During November and December, 2012, pursuant to the terms of various Assignment Agreements, we delivered convertible notes to Magna in an aggregate principal amount of \$340,522, convertible into shares of common stock, which we refer to as the Magna Exchange Notes. The Magna Exchange Notes bear interest at a rate of 6% per annum, which interest accrues, but does not become payable until maturity or acceleration of the principal of the Second Magna Exchange Note. Prior to the date of this filing, all Magna Exchange Notes (including the \$400K Magna note in Footnote 6) have been converted in full into 202,521 shares of our common stock in accordance with its terms and no longer remains outstanding.

#### Ironridge Settlement

On December 20, 2012, the Superior Court of the State of California for the County of Los Angeles — Central District entered an Order for Approval of Stipulation for Settlement of Claims, which we refer to as the Order, in the matter titled Ironridge Global IV, Ltd. v. Advaxis, Inc. The Order, together with the Stipulation for Settlement of Claims, which we refer to as the Stipulation, dated December 19, 2012, between us and Ironridge Global IV, Ltd., which we refer to as Ironridge, provides for the full and final settlement of Ironridge's \$692,761 claim against us in connection with past due invoices relating to attorney fees, which Ironridge purchased pursuant to a Receivable Purchase Agreement, dated December 14, 2012, which we refer to as the Claim. Pursuant to the terms of the Order and the Stipulation, we are obligated to issue 267,117 shares of our common stock to settle the \$692,761 owed. On December 21, 2012, we issued and delivered to Ironridge 360,000 shares of our common stock, par value \$0.001 per share. Accordingly, Ironridge will return 92,882 shares of our common stock.

#### JMJ Note

On December 26, 2012, in a private placement pursuant to a note purchase agreement, we issued JMJ Financial a convertible promissory note for a purchase price of \$100,000, which we refer to as the December 2012 Note. If the December 2012 Note is repaid on or before January 31, 2013, we will pay JMJ Financial a principal amount of \$125,000. If the December 2012 Note is rolled into a future financing, we will have to pay JMJ Financial a principal amount of \$115,000. At the holder's election, principal and interest can be converted at a conversion price equal to 70% of the lowest closing trading price for our common stock during the 25 trading day period ending on the latest complete trading day prior to the applicable conversion date.

#### NOTES TO FINANCIAL STATEMENTS

### 16. SUBSEQUENT EVENTS - (continued)

Sale of stock under the Equity Enhancement Program

Under the Hanover Purchase Agreement, the Company may require Hanover Holdings to purchase up to \$10.0 million of our common stock over a 24 month period (See Footnote 13 — Shareholders' Equity).

On December 31, 2012, we issued 55,924 shares of our common stock to Hanover Holdings in connection with the settlement of a draw down pursuant to the Hanover Purchase Agreement, at a price of approximately \$3.325 per share. The per share price for such shares was established under the terms of the Hanover Purchase Agreement. We received total net proceeds of \$185,975 in connection with this draw down.

On January 17, 2013, we issued 35,200 shares of our common stock to Hanover Holdings in connection with the settlement of a draw down pursuant to the Hanover Purchase Agreement, at a price of approximately \$4.675 per share. The per share price for such shares was established under the terms of the Hanover Purchase Agreement. We received total net proceeds of \$164,656.80 in connection with this draw down.

On February 12, 2013, we issued 64,000 shares of our common stock to Hanover Holdings in connection with the settlement of a draw down pursuant to the Hanover Purchase Agreement, at a price of approximately \$8.04 per share. The per share price for such shares was established under the terms of the Hanover Purchase Agreement. We receive total net proceeds of \$515,520 in connection with this draw down.

#### Tonaquint Note

On December 13, 2012, we entered into an agreement, which we refer to as the Tonaquint Purchase Agreement, with Tonaquint, Inc., which we refer to as Tonaquint, whereby we issued Tonaquint a secured convertible promissory note for the initial principal sum of \$890,000, which we refer to as the Tonaquint Note. The Tonaquint Note bears interest at a rate of 8% and is due 26 months after its issue date. The Tonaquint Note can be converted at a fixed price of \$20.00 per share but is subject to reduction in the event that we issue shares below the conversion price of \$20.00.

On the closing date, Tonaquint (i) funded us with \$490,000 in cash, (ii) issued a secured mortgage note in the principal amount of \$200,000, which we refer to as Mortgage Note 1, and (iii) issued an additional secured mortgage note in the principal amount of \$200,000, which we refer to as Mortgage Note 2. Mortgage Note 1 bears interest at a rate of 5% and is due on the earlier of (i) 60 days following the maturity date under the Tonaquint Note, and (ii) the later of (A) 8 months after the closing date under the Tonaquint Purchase Agreement and (B) satisfaction of certain payment conditions. Mortgage Note 2 bears interest at a rate of 5% and is due on the earlier of (i) 60 days following the maturity date under the Tonaquint Note, and (ii) the later of (A) 10 months after the closing date under the Tonaquint Purchase Agreement and (B) satisfaction of certain payment conditions.

We have agreed to make installment payments on the Tonaquint Note beginning 6 months after closing in cash or in stock. If we choose to make installment payments in stock, then such stock will be issued at a price per share equal to 80% of the average of the 5 lowest daily closing bid prices for the common stock during the 20 consecutive trading days prior to the installment date. Tonaquint has the right to receive additional shares if the market price of our common stock is lower than the price per share of our common stock on the installment date.

# 17. REVERSE STOCK SPLIT

At the Annual Meeting of Stockholders held on June 14, 2013, the Company's stockholders approved the filing of a Certificate of Amendment to effect a reverse stock split of its issued and outstanding common stock, and the filing of a Certificate of Amendment to decrease the total number of its authorized shares of common stock. On July 11, 2013, the Company's Board of Directors authorized a reverse stock split at a ratio of 1-for-125 and approved the implementation of the authorized share capital decrease after the effectiveness of the reverse stock split. Accordingly, the Company amended its Amended and Restated Certificate of

### NOTES TO FINANCIAL STATEMENTS

# 17. REVERSE STOCK SPLIT – (continued)

Incorporation by the filing of two Certificates of Amendment with the Delaware Secretary of State as follows: (a) on July 11, 2013, to effect a 1-for-125 reverse stock split of our common stock, par value \$0.001 per share, to take effect on July 12, 2013 at 4:30 p.m. EDT, and (b) on July 12, 2013, to decrease the total number of authorized shares of common stock on a post-reverse stock split basis, so that the total number of shares that the Company has the authority to issue is 30,000,000 shares, of which 25,000,000 shares are common stock and 5,000,000 shares are "blank check" preferred stock. The reverse stock split was effective at approximately 4:30 p.m. EDT on July 12, 2013, and the share capital decrease took effect thereafter upon filing with the Delaware Secretary of State. All references in this Report to number of shares, price per share and weighted average number of shares outstanding of Common Stock prior to this reverse stock split and share capital decrease have been adjusted to reflect the reverse stock split and share capital decrease on a retroactive basis, unless otherwise noted.

### TABLE OF CONTENTS

Product Candidate	Pre	Phase 1	Phase 2	Phase 3
ADXS-HPV1	Cervical Cancer, I	ndia		
ADXS-HPV <sup>2</sup>	Head & Neck Can	cer		
ADXS-HPV <sup>3</sup>	Anal Cancer			
ADXS-PSA	Prostate Cancer			
ADXS-cHER2	Breast Cancer			
Veterinary Program				
ADXS-cHER2	Canine Osteosaro	oma		

- Gynecologic Oncology Group is conducting a P2 study in this patient population in the U.S.
   This study is being sponsored by the University of Liverpool and Aintree University Hospitals NHS Foundation Trust and funded by Cancer Research UK 3. This study is being sponsored and conducted by Brown University Oncology Group

=

# 5,750,000 Shares of Common Stock Warrants to Purchase 2,875,000 Shares of Common Stock



**PROSPECTUS** 

**Aegis Capital Corp** 

October 16, 2013

=